# State of Alaska FY2014 Governor's Operating Budget

Department of Natural Resources Office of History and Archaeology Component Budget Summary

### **Component: Office of History and Archaeology**

#### **Contribution to Department's Mission**

The Office of History and Archaeology provides an historic preservation program to encourage the preservation and protection of the historic, prehistoric and archaeological resources of Alaska.

#### Results

(Additional performance information is available on the web at http://omb.alaska.gov/results.)



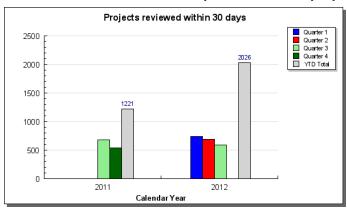
#### **Core Services**

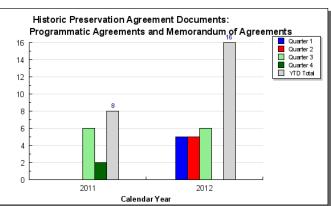
- CORE SERVICE 1: Identify, document, evaluate, and protect historic sites and buildings through application of historic preservation guidelines, standards and regulations to ensure state and federal actions take into account impacts to historic properties
- CORE SERVICE: Maintain statewide inventory of historic, archaeological and prehistoric sites (Alaska Heritage Resource Survey) and provide guidance, training and access to site information.

### Measures by Core Service

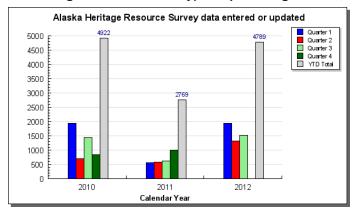
(Additional performance information is available on the web at http://omb.alaska.gov/results.)

1. CORE SERVICE 1: Identify, document, evaluate, and protect historic sites and buildings through application of historic preservation guidelines, standards and regulations to ensure state and federal actions take into account impacts to historic properties





2. CORE SERVICE: Maintain statewide inventory of historic, archaeological and prehistoric sites (Alaska Heritage Resource Survey) and provide guidance, training and access to site information.



### **Major Component Accomplishments in 2012**

- Reviewed approximately 3,100 projects for impacts to historic properties.
- Completed four programmatic agreements and 14 memorandums of agreement.
- Provided public preservation education through development of websites and workshops, statewide.
- Provided research services for over 27 projects for state and federal agencies, including the Izembeck Land Exchange, Kotzebue Airport, State Navigability and Revised Statute Trails (RS2477) projects.
- Provided historic preservation grants to local governments, state agencies, organizations and individuals with 36 active grants in FY11-12.
- Completed and printed four historic preservation plans for state historic parks. Completed one historic
  structure report for a state historical park. One preservation plan is under development for a state historic
  park.
- Provided recommendations, through the Alaska Historical Commission, on 9 geographic names proposals to the U.S. Board on Geographic Names.
- Maintained the Alaska Heritage Resource Survey database which stores information on nearly 29,000 historic
  and cultural sites. This involves updating user policy and agreements, assigning numbers and entering data
  for new sites, updating data on existing sites, and scanning related site documents.
- Provided technical assistance and participated in K-12 educator training and curriculum development through "Project Archaeology" and "Iditarod Trail to Every Classroom". These projects are funded from state and federal grants.

### **Key Component Challenges**

Protection of Alaska's heritage resources is best accomplished when information on the significance of the resources is available and the effects of a project on a resource are considered early in a project's planning process. The National Historic Preservation Act requires federal agencies to consult with the State Historic Preservation Office on all undertakings and assess potential effects on historic properties. Because of the increase in complexity, size and volume of state and federal projects in Alaska, the office cannot review and consult on all projects. Consequently, some heritage resources may be at risk. Since FY2000, there has been over a 50% increase in project reviews, from about 2,500 project reviews in FY2000 to a high of over 4,700 projects reviewed in FY2008, and about 3,100 projects in FY2012. A major challenge is balancing work on project reviews to get them processed within 30 days while concurrently developing alternative processes to streamline the project reviews. Developing alternative processes requires a substantial up front investment of time and commitment from agency partners but has long term payoffs in streamlining the review process.

Another challenge and opportunity is the Office of History and Archaeology's modernization of its record systems infrastructure through the use of a relational database, Geographic Information System (GIS) and Internet technology. The archaeological and historic site information is used by the Department of Natural Resources, other government agencies, and contractors for project planning and environmental impact analysis. The long-term goal is to develop

an integrated record system available via internet with relevant historic preservation program data which will result in a streamlined permitting process. Substantial progress was made in FY2012 allowing internet access to Alaska Heritage Resource Survey data by cultural resource professionals and state project managers. However consistent funding and staff time devoted to the database conversion project and data entry continues to be a challenge. Because of limited staff, the backlog of site records not entered into the Alaska Heritage Resource Survey (AHRS) continues to grow. In mid-2012, there were approximately 37,000 reported sites with a backlog of about 8,800 sites with only locational information entered in the database. When completed, the new relational database system will streamline data entry, provide remote access, and be fully integrated with GIS systems.

The Alaska Historical Commission (AHC) carries out many duties as identified in the Alaska Historic Preservation Act (AS 41.35.350) and the National Historic Preservation Act. Currently the Alaska Historical Commission fulfills its responsibilities as a state review board for the national historic preservation programs the Office of History and Archaeology administers with financial grant assistance from the National Historic Preservation Fund. The seventeen duties of the Alaska Historical Commission listed in the state statute include preparation of a thematic study of Alaska's history, production and publication of works that present all aspects of Alaska history, and preparation and publication of a state dictionary of geographic names. With no dedicated state funding for these duties, there is little activity in many of these program areas.

### Significant Changes in Results to be Delivered in FY2014

The Office of History and Archaeology's new staff position (cultural resource liaison with the Department of Transportation and Public Facilities) will be hired by the end of FY2013. This new position will help with the coordination of National Environmental Policy Act (NEPA) and National Historic Preservation Act Section 106 compliance requirements. Incorporating Section 106 project review requirements with NEPA requirements into early project planning phases saves time and avoids delays in considering historic preservation issues during project design and facilitates project implementation. With the new cultural resources liaison position, it is expected that project review times will be conducted within 14 to 21 days instead of 30 days. Also, it is expected that the quality and completeness of the project review submittals will improve, thereby contributing to shortened review times.

The Office of History and Archaeology expects the number of individual federal project reviews to be reduced through the development and implementation of programmatic agreements with federal agencies which allows for an alternative Section 106 process. Programmatic agreements usually allow for an agency with cultural resource staff to conduct internal reviews of projects with low potential to affect historic properties, thereby reducing the number of projects needing review by the State Historic Preservation Office.

#### Statutory and Regulatory Authority

AS 41.35 AS 44.37 P.L. 96-515

#### **Contact Information**

Contact: Judy Bittner, Chief, History and Archaeology

**Phone:** (907) 269-8715 **Fax:** (907) 269-8908

E-mail: judy.bittner@alaska.gov

Office of	History and Archae	eology	
Compo	nent Financial Sumi		dollars shown in thousands
	FY2012 Actuals	FY2013	FY2014 Governor
	1 12012 / 10101010	Management Plan	
Non-Formula Program:		<u> </u>	
Component Expenditures:			
71000 Personal Services	1,902.4	1,941.8	1,977.7
72000 Travel	56.5	147.5	147.5
73000 Services	116.4	320.4	290.4
74000 Commodities	35.6	72.3	72.3
75000 Capital Outlay	0.0	0.0	0.0
77000 Grants, Benefits	0.0	0.0	0.0
78000 Miscellaneous	0.0	0.0	0.0
Expenditure Totals	2,110.9	2,482.0	2,487.9
Funding Sources:			
1002 Federal Receipts	834.8	1,183.4	1,183.4
1003 General Fund Match	450.2	460.5	466.4
1005 General Fund/Program Receipts	5.6	15.7	15.7
1007 Interagency Receipts	422.3	789.8	789.8
1055 Interagency/Oil & Hazardous Waste	10.1	12.3	12.3
1061 Capital Improvement Project Receipts	387.9	20.3	20.3
Funding Totals	2,110.9	2,482.0	2,487.9

Estimated Revenue Collections							
Description	Master Revenue Account	FY2012 Actuals	FY2013 Management Plan	FY2014 Governor			
Unrestricted Revenues							
Unrestricted Fund	68515	0.2	0.0	1.0			
<b>Unrestricted Total</b>		0.2	0.0	1.0			
Restricted Revenues							
Federal Receipts	51010	834.8	1,183.4	1,183.4			
Interagency Receipts	51015	422.3	789.8	789.8			
General Fund Program Receipts	51060	5.6	15.7	15.7			
Capital Improvement Project Receipts	51200	387.9	20.3	20.3			
Interagency Recs./Oil & Hazardous Waste	51395	10.1	12.3	12.3			
Restricted Total		1,660.7	2,021.5	2,021.5			
<b>Total Estimated Revenues</b>		1,660.9	2,021.5	2,022.5			

From			udget Changes to FY2014 Gove		shown in thousand
	Unrestricted Gen (UGF)	Designated Gen (DGF)	Other Funds	Federal Funds	Total Funds
FY2013 Management Plan	460.5	15.7	822.4	1,183.4	2,482.0
Proposed budget increases: -Department of Administration Core	5.9	0.0	0.0	0.0	5.9
Services Rates  FY2014 Governor	466.4	15.7	822.4	1,183.4	2.487.9

	Office of History and Archaeology Personal Services Information								
	<b>Authorized Positions</b>		Personal Services	Costs					
	FY2013								
	<b>Management</b>	FY2014							
	Plan	Governor	Annual Salaries	1,256,057					
Full-time	<del></del>	18	Premium Pay	0					
Part-time	3	3	Annual Benefits	800,590					
Nonpermanent	0	0	Less 3.84% Vacancy Factor	(78,947)					
			Lump Sum Premium Pay	Ó					
Totals	21	21	<b>Total Personal Services</b>	1,977,700					

Position Classification Summary							
Job Class Title	Anchorage	Fairbanks	Juneau	Others	Total		
Administrative Assistant II	1	0	0	0	1		
Archaeologist I	3	0	0	0	3		
Archaeologist II	5	0	0	0	5		
Archaeologist III	1	0	0	0	1		
Chf Off of Hist & Archaeology	1	0	0	0	1		
Historian I	3	0	0	0	3		
Historian II	3	0	0	0	3		
Historian III	1	0	0	0	1		
Natural Resource Tech III	2	0	0	0	2		
Office Assistant II	1	0	0	0	1		
Totals	21	0	0	0	21		

## Component Detail All Funds Department of Natural Resources

	FY2012 Actuals	FY2013 Conference Committee	FY2013 Authorized	FY2013 Management Plan	FY2014 Governor	FY2013 Manageme FY2014	nt Plan vs Governor
71000 Personal Services	1,902.4	1,941.8	1,941.8	1,941.8	1,977.7	35.9	1.8%
72000 Travel	56.5	147.5	147.5	147.5	147.5	0.0	0.0%
73000 Services	116.4	320.4	320.4	320.4	290.4	-30.0	-9.4%
74000 Commodities	35.6	72.3	72.3	72.3	72.3	0.0	0.0%
75000 Capital Outlay	0.0	0.0	0.0	0.0	0.0	0.0	0.0%
77000 Grants, Benefits	0.0	0.0	0.0	0.0	0.0	0.0	0.0%
78000 Miscellaneous	0.0	0.0	0.0	0.0	0.0	0.0	0.0%
Totals	2,110.9	2,482.0	2,482.0	2,482.0	2,487.9	5.9	0.2%
Fund Sources:							
1002 Fed Rcpts (Other)	834.8	1,183.4	1,183.4	1,183.4	1,183.4	0.0	0.0%
1003 G/F Match (UGF)	450.2	460.5	460.5	460.5	466.4	5.9	1.3%
1005 GF/Prgm (DGF)	5.6	15.7	15.7	15.7	15.7	0.0	0.0%
1007 I/A Rcpts (Other)	422.3	789.8	789.8	789.8	789.8	0.0	0.0%
1055 IA/OIL HAZ (Other)	10.1	12.3	12.3	12.3	12.3	0.0	0.0%
1061 CIP Rcpts (Other)	387.9	20.3	20.3	20.3	20.3	0.0	0.0%
Unrestricted General (UGF)	450.2	460.5	460.5	460.5	466.4	5.9	1.3%
Designated General (DGF)	5.6	15.7	15.7	15.7	15.7	0.0	0.0%
Other Funds	820.3	822.4	822.4	822.4	822.4	0.0	0.0%
Federal Funds	834.8	1,183.4	1,183.4	1,183.4	1,183.4	0.0	0.0%
Positions:							
Permanent Full Time	17	16	16	18	18	0	0.0%
Permanent Part Time	4	4	4	3	3	0	0.0%
Non Permanent	0	0	0	0	0	0	0.0%

### Change Record Detail - Multiple Scenarios With Descriptions Department of Natural Resources

**Component:** Office of History and Archaeology (451) **RDU:** Parks and Outdoor Recreation (604)

12/14/12 12:42 PM

										Po	sitions	
Scenario/Change Record Title	Trans Type	Totals	Personal Services	Travel	Services	Commodities	Capital Outlay	Grants, Benefits	Miscellaneous	PFT	PPT	N
*	*****	******	***** Changes F	rom FY2013 Co	onference Co	mmittee To FY2	013 Authorized	*********	******	***		
FY2013 Conference	Committee ConfCom	2,482.0	1,941.8	147.5	320.4	72.3	0.0	0.0	0.0	16	4	
1002 Fed Rcpts	1,18	•	,-									
1003 G/F Match	46	0.5										
1005 GF/Prgm	1	5.7										
1007 I/A Rcpts		9.8										
1055 IA/OIL HAZ	-	2.3										
1061 CIP Rcpts		0.3										
·												
	Subtotal	2,482.0	1,941.8	147.5	320.4	72.3	0.0	0.0	0.0	16	4	
	*******	******	******* Change	- From EV2012	Authorized T	a EV2012 Mana	gamant Dlan	******	******			
Transfer Environme			Change			o FY2013 Mana	gement Plan					
	Trin	0.0	0.0	0.0	0.0	0.0	0.0	0.0	0.0	1	0	
Current Job Class: Range 19 Anchorage		ipact Analyst III										
New Job Class: Ai Range 18 Anchorage	rcnaeologist II											
Change Natural Res		,										
	TechPos	0.0	0.0	0.0	0.0	0.0	0.0	0.0	0.0	1	-1	
Natural Resource	Гесh I (10-5170) h	nad a status chan	ge in FY2012 Mana	gement Plan. Th	is adjustment is	to correct the posit	ion count.					
	Subtotal	2,482.0	1,941.8	147.5	320.4	72.3	0.0	0.0	0.0	18	3	
	*********	*******	****** Change	o From EV204	2 Managaman	4 Dian Ta EV204	4 Cavarnar **	*******	******			
			Onlange	S FIOIII F 1 20 1.	s wanagemen	t Plan To FY201	4 Governor					
Align Authority to Co				0.0	00.0	0.0		0.0		•	•	
	LIT	0.0	30.0	0.0	-30.0	0.0	0.0	0.0	0.0	0	0	
The Office of Histo	ry and Archaeolog	nv (OHA) realions	ed authorization to m	neet anticinated na	avroll expenses o	due to increased no	ersonal services o	nsts The				
1110 011100 01 1 11310	., and monacolog	or in it realiging	a additionzation to II	ioot antioipatoa pe	Ayron Oxponsos (	ad to moreaded pe	2.331iai 331 VI003 U	00.0. 1110				
				FY2	2014 Governo	or		Rel	eased December	er 14th,	2012	
0/4 4/40 40 40 DB										_	_	

Department of Natural Resources

Page 9

### Change Record Detail - Multiple Scenarios With Descriptions Department of Natural Resources

Scenario/Change Record Title	Trans Type	Totals	Personal Services	Travel	Services	Commodities	Capital Outlay Grai	nts, Benefits	Miscellaneous	Po PFT	sitions PPT	NP
	ailable for transfei n plan, project re	views, archaeolog					s relating to preparing the statewide inventory, ar					
Department of Admi	nistration Core	Services Rates										
•	Inc	5.9	5.9	0.0	0.0	0.0	0.0	0.0	0.0	0	0	0
1003 G/F Match		5.9										
			of Administration, incl r in FY2014. Funding				chnology Services, and artments.	Public				
The Department of	Natural Resourc	es has been alloc	cated \$284.8 to offset	cost increases in	those areas of	approximately \$1,0	065.0.					
	Totals	2,487.9	1,977.7	147.5	290.4	72.3	0.0	0.0	0.0	18	3	

### **Personal Services Expenditure Detail**

#### Department of Natural Resources

Scenario: FY2014 Governor (10289)

**Component:** Office of History and Archaeology (451) **RDU:** Parks and Outdoor Recreation (604)

PCN	Job Class Title		Time Status	Retire Code	Barg Unit	Location	Salary Sched	Range / Step	Comp Months	Split / Count	Annual Salaries	COLA	Premium Pay	Annual Benefits	<b>Total Costs</b>	GF Amount
10-5002	Chf Off of Hist &		FT	A	SS	Anchorage	200	21P / Q	12.0	Oount	111,072	0	0	57,245	168,317	67,327
10 3002	Archaeology			^	00	Anchorage	200	211 / Q	12.0		111,072	O	O	37,243	100,517	07,327
10-5004	Administrative Ass	sistant II	FT	Α	GP	Anchorage	200	14G	6.0	**	25,488	0	0	17,746	43,234	0
10-5007	Historian III	notarit ii	FT	A	GP	Anchorage	200	190	12.0		89,796	0	Ő	49,871	139,667	55,867
10-5049	Historian II		FT	A	GP	Anchorage	200	18A	12.0		54,828	0	0	36,919	91.747	36,699
10-5103	Historian I		PT	A	GP	Anchorage	200	16B / C	11.0		45,531	0	0	32,091	77,622	0
10-5105	Archaeologist I		PT	A	GP	Anchorage	200	16F / G	11.0		53,845	0	0	35,170	89,015	Ō
10-5123	Historian I		FT	Α	GP	Anchorage	200	16C / D	12.0		52,884	0	0	36,199	89,083	0
10-5129	Historian II		FT	Α	GP	Anchorage	200	18M / N	12.0		80,988	0	0	46,608	127,596	0
10-5152	Office Assistant II		FT	Α	GP	Anchorage	200	100 / P	12.0		50,424	0	0	35,287	85,711	34,284
10-5190	Archaeologist I		FT	Α	GP	Anchorage	200	16C / D	12.0		51,135	0	0	35,551	86,686	26,006
10-5234	Archaeologist III		FT	Α	GP	Anchorage	200	19A	12.0		58,740	0	0	38,368	97,108	21,364
10-5237	Archaeologist II		FT	Α	GP	Anchorage	200	18J / K	12.0		72,516	0	0	43,470	115,986	0
10-5238	Archaeologist II		FT	Α	SS	Anchorage	200	18E / F	12.0		72,528	0	0	42,968	115,496	40,424
10-5239	Archaeologist I		PT	Α	GP	Anchorage	200	16D / E	11.0		48,720	0	0	33,272	81,992	0
10-5240	Natural Resource	Tech III	FT	Α	GP	Anchorage	200	14C / D	12.0		44,441	0	0	33,071	77,512	23,254
10-5242	Archaeologist II		FT	Α	GP	Anchorage	200	18A / B	12.0		55,725	0	0	37,251	92,976	37,190
10-5243	Archaeologist II		FT	Α	GP	Anchorage	200	18G / J	12.0		69,325	0	0	42,288	111,613	26,787
10-5262	Archaeologist II		FT	Α	GP	Anchorage	200	18A	12.0		54,828	0	0	36,919	91,747	0
10-5269	Historian I		FT	Α	GP	Anchorage	200	16F / G	12.0		57,273	0	0	37,824	95,097	0
10-5270	Natural Resource	Tech III	FT	Α	GP	Anchorage	200	14C / D	12.0		45,058	0	0	33,300	78,358	0
10-5275	Historian II		FT	Α	GP	Anchorage	200	18D / E	12.0		60,912	0	0	39,172	100,084	40,034
		Total											Total Sa	alary Costs:	1,256,057	
		Positions		New	Dele	eted								Total COLA:	0	
	III Time Positions:	18		0	0	)								mium Pay::	0	
	rt Time Positions:	3		0	0								Tot	al Benefits:	800,590	
	manent Positions:	0		0	0						_					-
Positio	ns in Component:	21		0	0	)								re-Vacancy:	2,056,647	
											-	Minus Vaca	ncy Adjustme		(78,947)	
														st-Vacancy:	1,977,700	
Total Co	mponent Months:	243.0										Plus	Lump Sum Pr	emium Pay:	0	

Note: If a position is split, an asterisk (\*) will appear in the Split/Count column. If the split position is also counted in the component, two asterisks (\*\*) will appear in this column. [No valid job title] appearing in the Job Class Title indicates that the PCN has an invalid class code or invalid range for the class code effective date of this scenario.

Personal Services Line 100: 1,977,700

### **Personal Services Expenditure Detail**

#### Department of Natural Resources

Scenario: FY2014 Governor (10289)

**Component:** Office of History and Archaeology (451) **RDU:** Parks and Outdoor Recreation (604)

PCN Funding Sources:	Pre-Vacancy	Post-Vacancy	Percent
1002 Federal Receipts	892,827	858,555	43.41%
1003 General Fund Match	409,235	393,526	19.90%
1007 Interagency Receipts	746,817	718,149	36.31%
1055 Interagency/Oil & Hazardous Waste	7,769	7,470	0.38%
Total PCN Funding:	2,056,647	1,977,700	100.00%

Note: If a position is split, an asterisk (\*) will appear in the Split/Count column. If the split position is also counted in the component, two asterisks (\*\*) will appear in this column. [No valid job title] appearing in the Job Class Title indicates that the PCN has an invalid class code or invalid range for the class code effective date of this scenario.

## <u>Line Item Detail</u> Department of Natural Resources Travel

Line Number	Line Name			FY2012 Actuals	FY2013 Management Plan	FY2014 Governor
72000	Travel			56.5	147.5	147.5
Expendit	ure Account	Servicing Agency	Explanation	FY2012 Actuals	FY2013 Management Plan	FY2014 Governor
			72000 Travel Detail Totals	56.5	147.5	147.5
72110	Employee Travel (Instate)		Field and administrative travel (including airfare and per diem) for cultural resource surveys, evaluation and mitigation work; field inspection and documentation of significant historic properties, National Register of Historic Places nominated sites, grant projects and geographic name proposals.	32.1	130.5	130.5
72120	Nonemployee Travel (Instate Travel)		Commission members travel to Alaska Historical Commission meetings.	3.4	8.0	8.0
72410	Employee Travel (Out of state)		Attend training on a variety of historic preservation programs and federal cultural resource management programs that are part of the liaison and program duties of the Alaska State Historic Preservation Office.	13.2	8.0	8.0
72420	Nonemployee Travel (Out of state Emp)		Travel for speakers at conferences and prospective candidates for recruitment of professional positions.	0.0	1.0	1.0
72721	Move Household Goods		Employee move from Colorado to AK	4.2	0.0	0.0
72722	Move Travel/Lodging		Employee move from Colorado to AK	2.6	0.0	0.0
72723	Move Meals		Employee move from Colorado to AK	1.0	0.0	0.0

	FY2014 Governor	Released December 14th, 2012
12/14/12 12:42 PM	Department of Natural Resources	Page 13

### Department of Natural Resources Services

Line Name			FY2012 Actuals	FY2013 Management Plan	FY2014 Governor
Services			116.4	320.4	290.4
ure Account	Servicing Agency	Explanation	FY2012 Actuals	FY2013 Management Plan	FY2014 Governor
		73000 Services Detail Totals	116.4	320.4	290.4
Non-Interagency Svcs		Depending on project funding: Professional services for assistance in preparing the statewide historic preservation plan, project reviews, archaeological excavations, data processing and evaluation, computerization of the statewide inventory, and preparation of National Register nominations. Alaska Historical Commission projects include historical research, workshops and printing.	0.0	139.0	52.0
Education Services		Registration fees for employee and Alaska Historical Commission member training and conferences.  Membership dues and other miscellaneous educational expenditures.	0.0	15.0	15.0
Training/Conferences		Training and conference fees for staff and Alaska Historical Commission members.	8.6	4.3	4.3
Memberships		Professional membership fees for national and state historic preservation organizations	7.6	7.3	7.3
Software Licensing		Core IT cost	0.5	5.9	5.9
Telecommunication		Telecommunications costs from outside vendors incurred by field crews working in remote areas.	0.0	4.0	4.0
Federal Indirect Rate Allocation		Federal Indirect HPF Surcharge	32.0	0.0	57.0
Delivery Services		Provides for courier and other delivery services not covered by the Central Mail Room of the Department of Administration. Covers freight needs for archaeological field crews.	0.0	1.0	1.0
Freight		Freight costs for shipping artifacts to conservation or curatorial facilities, museums or other destinations.	0.1	0.4	0.4
Courier		Delivery services for documents, artifacts and other materials.	0.1	0.3	0.3
40:40 PM		FY2014 Governor	Re	leased December	14th, 2012 Page 14
	Non-Interagency Svcs  Education Services  Training/Conferences  Memberships  Software Licensing Telecommunication  Federal Indirect Rate Allocation Delivery Services  Freight	Non-Interagency Svcs  Education Services  Training/Conferences  Memberships  Software Licensing Telecommunication  Federal Indirect Rate Allocation Delivery Services  Freight  Courier	Services  Lire Account  Servicing Agency  Explanation  T3000 Services Detail Totals  Depending on project funding: Professional services for assistance in preparing the statewide historic preservation plan, project reviews, archaeological excavations, data processing and evaluation, computerization of the statewide inventory, and preparation of National Register nominations. Alaska Historical Commission projects include historical research, workshops and printing.  Education Services  Registration fees for employee and Alaska Historical Commission member training and conferences. Membership dues and other miscellaneous educational expenditures.  Training/Conferences  Training and conference fees for staff and Alaska Historical Commission members.  Memberships  Professional membership fees for national and state historic preservation organizations  Core IT cost  Telecommunication  Telecommunications costs from outside vendors incurred by field crews working in remote areas.  Federal Indirect Rate Allocation  Delivery Services  Provides for courier and other delivery services not covered by the Central Mail Room of the Department of Administration. Covers freight needs for archaeological field crews.  Freight Costs for shipping artifacts to conservation or curatorial facilities, museums or other destinations.  Delivery services for documents, artifacts and other materials.	Services   Servicing Agency   Explanation   FY2012 Actuals	Services    Services   Servicing Agency   Explanation   FY2012 Actuals   FY2013 Admanagement Plan

### Department of Natural Resources Services

**Component:** Office of History and Archaeology (451) **RDU:** Parks and Outdoor Recreation (604)

12/14/12 12:42 PM

Expendi	ture Account	Servicing Agency	Explanation	FY2012 Actuals	FY2013 Management Plan	FY2014 Governor
			73000 Services Detail Totals	116.4	320.4	290.4
73228	Postage		Postage costs for office correspondence and packages.	1.3	1.0	1.0
73401	Long Distance		Long distance telephone charges.	1.7	0.9	1.9
73405	Other Wireless		Satellite phone for field workers.	0.8	1.4	1.4
73440	Sef Sum A87 Allowed		State equipment fleet costs.	1.6	0.0	0.0
73450	Advertising & Promos		Advertising for recruitment and notices for public meetings.	0.0	1.0	1.0
73651	Architect/Engineer-Non-IA Svcs		Engineering services	5.6	0.0	0.0
73653	Inspections/Testing		Equipment inspections to ensure proper functioning. Includes gun inspections prior to field season.	0.0	0.7	0.7
73665	Rentals/Leases (Non IA- Struct/Infs/Land)		Provides for rental/lease charges for workshops and conferences. Provides for the rental of vehicles, aircraft and marine craft for seasonal work.	0.0	17.6	17.6
73675	Equipment/Machinery		Equipment for cultural resource surveys or analysis.	0.0	4.0	4.0
73676	Repairs/Maint. (Non IA- Eq/Machinery)		Periodic maintenance and repair of office and field equipment.	3.6	7.0	7.0
73686	Rentals/Leases (Non IA- Eq/Machinery)		Equipment lease for field projects.	5.1	1.0	1.0
73689	Marine (Non-IA-Machinery- Rentals/Leases)		Provides for marine charter for fieldwork directed to submerged cultural resources.	0.0	12.0	12.0
73750	Other Services (Non IA Svcs)		Publication of reports, newsletters and workshop materials. Printing of envelopes and stationary. Publication of new Alaska Historical Commission pamphlets, books and other projects. Program management services and consulting fees. Historic preservation program services.	0.1	8.6	7.6
73756	Print/Copy/Graphics		Graphic design, printing, and copying of reports and publications.	2.8	10.0	10.0
73766	Transport Services		Air charter for field survey work.	0.0	0.2	0.2
73803	Conservation/Envirn (IA Svcs)		Conservation services for artifacts, historic sites and other cultural material	0.0	2.0	2.0
73804	Economic/Development (IA Svcs)		Development of heritage site bi-lingual information for	3.4	16.0	16.0

FY2014 Governor

Department of Natural Resources

Released December 14th, 2012

Page 15

#### Department of Natural Resources Services

**Component:** Office of History and Archaeology (451) **RDU:** Parks and Outdoor Recreation (604)

**Expenditure Account** Servicing Agency **Explanation** FY2012 Actuals FY2013 FY2014 Governor Management Plan 73000 Services Detail Totals 116.4 320.4 290.4 public education and site interpretation. 73805 IT-Non-Telecommunication Admin DOA-ETS Computer Services EPA RSA 9.9 7.5 9.5 73805 IT-Non-Telecommunication Admin Microsoft Enterprise Contract 3.0 7.5 5.5 IT Internet Access & Video Conference 73806 IT-Telecommunication 10.8 12.4 12.4 Mail Services 73809 Mail 0.7 1.0 1.0 **Human Resources** 73810 Admin DOA Personnel (DOP) RSA. 1.9 2.5 2.5 Office lease space in Atwood Building and building 73811 **Building Leases** Admin 13.1 15.0 15.0 lease space for archaeology workspace. 73812 Legal Law Department of Law regulations. 0.1 0.2 0.2 73813 DOA Statewide Audit. 0.0 0.1 0.1 Auditing Admin 73814 DOA Risk Management Bond and Overhead. 0.1 0.5 0.5 Insurance Admin 73815 Financial Admin DOA AKSAS/AKPAY RSA 1.4 1.5 1.5 73816 **ADA Compliance** Department of Labor American Disabilities Act. 0.6 Labor 0.0 0.6 73819 Commission Sales (IA Svcs) Travel commissions. 0.5 1.0 1.0 73848 Department of Transportation vehicle lease, service, 10.0 State Equip Fleet Trans 0.0 10.0

maintenance, repair and fuel costs.

FY2014 Governor	Released December 14th, 2012
Department of Natural Resources	Page 10

### Department of Natural Resources Commodities

Line Number	Line Name			FY2012 Actuals	FY2013 Management Plan	FY2014 Governor
74000	Commodities			35.6	72.3	72.3
Expendit	ure Account	Servicing Agency	Explanation	FY2012 Actuals	FY2013 Management Plan	FY2014 Governor
			74000 Commodities Detail Totals	35.6	72.3	72.3
74200	Business		Historic preservation program materials including, technological equipment and other equipment.	0.0	21.0	21.0
74226	Equipment & Furniture		Field equipment and office furniture.	11.1	8.7	8.7
74229	Business Supplies		Office, photographic and library supplies.	5.7	14.0	14.0
74233	Info Technology Equip		Data processing supplies.	10.8	15.0	15.0
74525	Non-Lab Supplies		Professional and scientific supplies needed in support of survey, excavations and analysis of artifacts.	0.0	6.9	6.9
74607	Other Safety		Safety supplies such as life jackets and safety supplies for office and field staff	0.0	0.1	0.1
74650	Repair/Maintenance (Commodities)		Maintenance and supply materials.	0.0	6.6	6.6
74850	Equipment Fuel		Off Road Vehicle & Boat oil & fuel	8.0	0.0	0.0

FY2014 Governor	
Department of Natural Resources	

**Component:** Office of History and Archaeology (451) **RDU:** Parks and Outdoor Recreation (604)

Master Account	Revenue Description				FY2012 Actuals	FY2013 Management Plan	FY2014 Governor
68515	Unrestricted Fund				0.2	0.0	1.0
Detail Info Revenue Amount	ormation Revenue Description	Component	Collocation Code	AKSAS Fund	FY2012 Actuals	FY2013 Management Plan	FY2014 Governor
66370	Misc Rev		Misc Rev	11100	0.2	0.0	1.0

Sale of Historical books and pamphlets by the AK Historical Commission.

Master Account	Revenue Description				FY2012 Actuals	FY2013 Management Plan	FY2014 Governor
51010	Federal Receipts				834.8	1,183.4	1,183.4
Detail Info	ormation						
	Revenue		Collocation	AKSAS		FY2013	
Amount	Description	Component	Code	Fund	FY2012 Actuals	Management Plan	FY2014 Governor
57790	Fed Proj Nat Resourc	•	Cultural Res Sharing	11100	16.1	52.3	0.0
57790	Fed Proj Nat Resourc		Fed Historic Preservation	11100	0.0	448.3	504.6
57790	Fed Proj Nat Resourc		Fed Travel Reimburse	11100	0.0	4.0	0.0
57790	Fed Proj Nat Resourc		Hist Landmark Plans	11100	3.1	0.0	0.0
57790	Fed Proj Nat Resourc		HPF FFY11 Apportion	11100	383.5	0.0	0.0
57790	Fed Proj Nat Resourc		HPF FFY12 Apportion	11100	432.1	246.7	0.0
57790	Fed Proj Nat Resourc		HPF FFY13 Apportion	11100	0.0	432.1	0.0
57790	Fed Proj Nat Resourc		HPF FFY14 Apportion	11100	0.0	0.0	678.8

	FY2014 Governor	Released December 14th, 2012
12/14/12 12:42 PM	Department of Natural Resources	Page 19

Master Account	Revenue Description				FY2012 Actuals	FY2013 Management Plan	FY2014 Governor
51015	Interagency Receipts				422.3	789.8	789.8
Detail Info	ormation Revenue		Collocation	AKSAS			
Amount	Description	Component	Code	Fund	FY2012 Actuals	FY2013 Management Plan	FY2014 Governor
59100	Natural Resources	Сотрононс	AK Pipeline	11100	2.7	0.0	0.0
59100	Natural Resources		AML/A&E Grt	11100	6.0	0.0	0.0
59100	Natural Resources		BSP Fed Div	11100	31.3	0.0	0.0
59100	Natural Resources		Chuitna Coal Project	11100	0.0	5.0	0.0
59100	Natural Resources		Denali Block	11100	79.9	80.0	0.0
59100	Natural Resources		DNR Apache 3D	11100	0.0	5.0	0.0
59100	Natural Resources		DNR Livengood	11100	0.0	2.0	0.0
59100	Natural Resources		DNR Pebble Project	11100	0.0	25.0	0.0
59100	Natural Resources		DNR Pogo Mine	11100	0.0	1.5	0.0
59100	Natural Resources		DNR Unallocated	11100	0.0	500.5	787.0
59100	Natural Resources		Donlin Crk	11100	0.8	0.0	0.0
12/14/12	12:42 PM		FY2014 Governo Department of Natural R		Re	leased December	14th, 2012 Page 20

Master Account	Revenue Description				FY2012 Actuals	FY2013 Management Plan	FY2014 Governor
51015	Interagency Receipts				422.3	789.8	789.8
	ormation Revenue Description	Component	Collocation Code	AKSAS Fund	FY2012 Actuals	FY2013 Management Plan	FY2014 Governor
59100	Natural Resources		Donlin Gold OPMP	11100	0.0	25.0	0.0
59100	Natural Resources		Donlin Gold Pipeline JPO	11100	0.0	25.0	0.0
59100	Natural Resources		FGMI Project	11100	0.0	3.0	0.0
59100	Natural Resources		Kuskokwim	11100	27.8	0.0	0.0
59100	Natural Resources		Lab Space	11100	2.8	2.8	2.8
59100	Natural Resources		Nav Asstance	11100	269.9	100.0	0.0
59100	Natural Resources		OCS/EIS Pj	11100	0.5	0.0	0.0
59100	Natural Resources		Polar LNG Row	11100	0.0	1.0	0.0
59100	Natural Resources		Pt Thomson OPMP	11100	0.0	10.0	0.0
59100	Natural Resources		Pt. Thomson JPO	11100	0.6	4.0	0.0
12/14/12	12:42 PM		FY2014 Governo Department of Natural R		Re	leased December	14th, 2012 Page 21

Master Account	Revenue Description				FY2012 Actuals	FY2013 Management Plan	FY2014 Governor
51060	General Fund Program	Receipts			5.6	15.7	15.7
Detail Info Revenue Amount	ormation Revenue Description	Component	Collocation Code	AKSAS Fund	FY2012 Actuals	FY2013 Management Plan	FY2014 Governor
58680	Misc Prg Recpts-Nt R	•	12 Wickersham Diaries	11100	5.6	15.7	0.0
58680	Misc Prg Recpts-Nt R		AK Historical Commission Project	11100	0.0	0.0	15.7

Master Account	Revenue Description				FY2012 Actuals	FY2013 Management Plan	FY2014 Governor
51200	Capital Improvement P	roject Receipts			387.9	20.3	20.3
Detail Info Revenue Amount	ormation Revenue Description	Component	Collocation Code	AKSAS Fund	FY2012 Actuals	FY2013 Management Plan	FY2014 Governor
51200	Cap Improv Proj Rec		AK Stand Aloe Pipeline	11100	4.4	0.0	0.0
51200	Cap Improv Proj Rec		Ambler Mining Distri	11100	6.6	0.0	0.0
51200	Cap Improv Proj Rec		Archaelogical Reposi	11100	0.2	0.0	0.0
51200	Cap Improv Proj Rec		ARRC Port MacKenzie	11100	15.9	0.0	0.0
51200	Cap Improv Proj Rec		Big Delta Office Bld	11100	7.2	0.0	0.0
51200	Cap Improv Proj Rec		Bing's Landing ARch	11100	12.9	0.0	0.0
51200	Cap Improv Proj Rec		Chignik Lake Airport	11100	23.9	0.0	0.0
51200	Cap Improv Proj Rec		Chilkoot Lake/River	11100	13.6	0.0	0.0
51200	Cap Improv Proj Rec		Dalton Highway 9-Mile	11100	0.4	0.0	0.0
51200	Cap Improv Proj Rec		Dalton Hwy MP209- 235	11100	3.2	0.0	0.0
51200	Cap Improv Proj Rec		Dalton Hwy MP289-	11100	3.6	0.0	0.0
12/14/12	12:42 PM		FY2014 Governor Department of Natural Re		Re	leased December	14th, 2012 Page 23

Master Account	Revenue Description			FY2012 Actuals	FY2013 Management Plan	FY2014 Governor
51200	Capital Improvement Project Receipt			387.9	20.3	20.3
Detail Info Revenue Amount	ormation Revenue Description Compone		AKSAS Fund	FY2012 Actuals	FY2013 Management Plan	FY2014 Governor
		305				
51200	Cap Improv Proj Rec	DNR Unallocated	11100	0.0	20.3	20.3
51200	Cap Improv Proj Rec	Elliot Hwy MP 0-12 R	11100	6.8	0.0	0.0
51200	Cap Improv Proj Rec	Env Manual Update	11100	0.9	0.0	0.0
51200	Cap Improv Proj Rec	Foothills West Tran	11100	2.6	0.0	0.0
51200	Cap Improv Proj Rec	Foothills West Trans	11100	6.1	0.0	0.0
51200	Cap Improv Proj Rec	Fort Rousseau-Histor	11100	4.0	0.0	0.0
51200	Cap Improv Proj Rec	FY11 OHA Archaeological	11100	7.9	0.0	0.0
51200	Cap Improv Proj Rec	Gruening Cabin Histo	11100	1.3	0.0	0.0
51200	Cap Improv Proj Rec	HRM Match FFY12 CIP	11100	7.8	0.0	0.0
12/14/12	12:42 PM	FY2014 Governo Department of Natural Ro		Re	leased December	14th, 2012 Page 24

Master Account	Revenue Description				FY2012 Actuals	FY2013 Management Plan	FY2014 Governor
51200	Capital Improvement Pr	roject Receipts			387.9	20.3	20.3
Detail Info	ormation Revenue		Collocation	AKSAS		FY2013	
Amount	Description	Component	Code	Fund	FY2012 Actuals	Management Plan	FY2014 Governor
51200	Cap Improv Proj Rec		Idaho Inlet Disposal	11100	12.8	0.0	0.0
51200	Cap Improv Proj Rec		Independence Mine	11100	4.4	0.0	0.0
51200	Cap Improv Proj Rec		Johnson Lake SRA ARC	11100	27.0	0.0	0.0
51200	Cap Improv Proj Rec		KABATA Historic Pres	11100	1.2	0.0	0.0
51200	Cap Improv Proj Rec		Kenai Municipal Land	11100	1.9	0.0	0.0
51200	Cap Improv Proj Rec		Kiana Airport Improvements	11100	3.1	0.0	0.0
51200	Cap Improv Proj Rec		Knik Arm Crossing AH	11100	4.8	0.0	0.0
51200	Cap Improv Proj Rec		Kotzebue Airport	11100	67.4	0.0	0.0
51200	Cap Improv Proj Rec		Kotzebue Shore Ave	11100	2.1	0.0	0.0
51200	Cap Improv Proj Rec		Northern Rail Extension	11100	0.5	0.0	0.0
12/14/12	12:42 PM		FY2014 Governor Department of Natural Re		Re	leased December	14th, 2012 Page 25

Master Account	Revenue Description				FY2012 Actuals	FY2013 Management Plan	FY2014 Governor
51200	Capital Improvement Pro	oject Receipts			387.9	20.3	20.3
Detail Info Revenue Amount	ormation Revenue Description	Component	Collocation Code	AKSAS Fund	FY2012 Actuals	FY2013 Management Plan	FY2014 Governor
51200	Cap Improv Proj Rec		OHA Arch Survey FY12	11100	43.1	0.0	0.0
51200	Cap Improv Proj Rec		OHA Nancy Lake Match	11100	10.7	0.0	0.0
51200	Cap Improv Proj Rec		OHA Nancy Lake SRA	11100	0.9	0.0	0.0
51200	Cap Improv Proj Rec		OHA Susitna-Watana	11100	12.5	0.0	0.0
51200	Cap Improv Proj Rec		Pks Hwy P 163-305	11100	29.1	0.0	0.0
51200	Cap Improv Proj Rec		Road To Tanana-Archa	11100	7.5	0.0	0.0
51200	Cap Improv Proj Rec		The Lakes Subdivision	11100	23.9	0.0	0.0
51200	Cap Improv Proj Rec		Trails Statement	11100	2.0	0.0	0.0
51200	Cap Improv Proj Rec		Wickersham House	11100	3.7	0.0	0.0

	FY2014 Governor	Released December 14th, 2012
12/14/12 12:42 PM	Department of Natural Resources	Page 26

Master Account	Revenue Description				FY2012 Actuals	FY2013 Management Plan	FY2014 Governor
51395	Interagency Recs./Oil	& Hazardous Waste			10.1	12.3	12.3
Detail Info	ormation						
Revenue	Revenue		Collocation	AKSAS		FY2013	
Amount	Description	Component	Code	Fund	FY2012 Actuals	Management Plan	FY2014 Governor
51395	IA/Oil & Hazardous	_	Oil Industry	11100	10.1	12.3	12.3

### <u>Inter-Agency Services</u> Department of Natural Resources

						FY2013	
Expenditu	ure Account	Service Description	Service Type	Servicing Agency	FY2012 Actuals	Management Plan	FY2014 Governor
73169	Federal Indirect Rate Allocation	Federal Indirect HPF Surcharge	Inter-dept	<u> </u>	32.0	0.0	57.0
				t Rate Allocation subtotal:	32.0	0.0	57.0
73440	Sef Sum A87 Allowed	State equipment fleet costs.	Inter-dept	<del>-</del>	1.6	0.0	0.0
				Sum A87 Allowed subtotal:	1.6	0.0	0.0
73804	Economic/Development (IA Svcs)	public education and site interpretation.	Inter-dept	_	3.4	16.0	16.0
			Economic/Devel	opment (IA Svcs) subtotal:	3.4	16.0	16.0
73805	IT-Non-Telecommunication		Inter-dept	Admin	9.9	7.5	9.5
73805	IT-Non-Telecommunication	Microsoft Enterprise Contract	Inter-dept	Admin	3.0	7.5	5.5
			73805 IT-Non-Tel	ecommunication subtotal:	12.9	15.0	15.0
73806	IT-Telecommunication	IT Internet Access & Video Conference	Inter-dept	_	10.8	12.4	12.4
			73806 IT-Tel	ecommunication subtotal:	10.8	12.4	12.4
73809	Mail	Mail Services	Inter-dept	_	0.7	1.0	1.0
				73809 Mail subtotal:	0.7	1.0	1.0
73810	Human Resources	DOA Personnel (DOP) RSA.	Inter-dept	Admin	1.9	2.5	2.5
			73810 H	uman Resources subtotal:	1.9	2.5	2.5
73811	Building Leases	Office lease space in Atwood Building and building lease space for archaeology workspace.	Inter-dept	Admin	13.1	15.0	15.0
		,	73811	Building Leases subtotal:	13.1	15.0	15.0
73812	Legal	Department of Law regulations.	Inter-dept	Law	0.1	0.2	0.2
				73812 Legal subtotal:	0.1	0.2	0.2
73813	Auditing	DOA Statewide Audit.	Inter-dept	Admin	0.0	0.1	0.1
	_			73813 Auditing subtotal:	0.0	0.1	0.1
73814	Insurance	DOA Risk Management Bond and Overhead.	Inter-dept	Admin	0.1	0.5	0.5
				73814 Insurance subtotal:	0.1	0.5	0.5
73815	Financial	DOA AKSAS/AKPAY RSA	Inter-dept	Admin	1.4	1.5	1.5
				73815 Financial subtotal:	1.4	1.5	1.5
73816	ADA Compliance	Department of Labor American Disabilities Act.	Inter-dept	Labor	0.0	0.6	0.6
			73816	ADA Compliance subtotal:	0.0	0.6	0.6
73819	Commission Sales (IA Svcs)	Travel commissions.	Inter-dept	·	0.5	1.0	1.0
	,	73	3819 Commissio	n Sales (IA Svcs) subtotal:	0.5	1.0	1.0
73848	State Equip Fleet	Department of Transportation vehicle lease, service, maintenance, repair and fuel costs.	Inter-dept	Trans	0.0	10.0	10.0
			73848	State Equip Fleet subtotal:	0.0	10.0	10.0
			Office of Hist	ory and Archaeology total:	78.5	75.8	132.8

	FY2014 Governor	Released December 14th, 2012
12/14/12 12:42 PM	Department of Natural Resources	Page 28

## Inter-Agency Services Department of Natural Resources

				FY2013			
Expenditure Account	Service Description	Service Type	Servicing Agency	FY2012 Actuals	Management Plan	FY2014 Governor	
						<del>-</del>	
			Grand Total:	78.5	75.8	132.8	