## Department of Fish and Game Ten Year Expenditure Projection

The mission of the Department of Fish and Game is to protect, maintain, and improve the fish, game, and aquatic plant resources of the state, and manage their use and development in the best interest of the economy and the well-being of the people of the state, consistent with the sustained yield principle.

The department has broken out the FY2014 budget into Current Level of Service and Initiatives. This breakout is the basis for determining the numbers for the out years (FY2015 through FY2023). All of the department's programs are non-formula.

#### **Current Level of Service Assumptions**

#### Operating Budget:

- Specific personal service cost increases, such as health insurance, COLA, geographical differential, etc., are not included in baseline projections as those cost increases are handled by Office of Management and Budget (OMB).
- For out year's current level of service requests, the department is adding an annual inflation rate of 2.75% of general funds to Non-Personal Service (NPS) costs to reflect the real cost of providing the services. The department's NPS costs are approximately 40 percent of the department's budget and this general fund inflation increase is equal to \$930.2 in FY2015. This NPS inflation increase would cover any yet to be determined current level of service general fund increases in the out years.
- The department anticipates an annual ten percent reduction in federal discretionary funds related to the U.S. Department of Commerce programs starting in FY2014 and going four years. This equates to approximately \$1 million annual reduction in federal funding. These are core functions and the department is showing a \$1 million annual increase in general funds to replace lost federal funds under the Initiative section of the plan.

### Capital Budget:

- No growth and assume similar funding amounts for out years based on the FY2014 budget. The total general funds for out years is approximately \$3 million per year for current level of service projects.
- The FY2014 deferred maintenance funding of approximately \$1.4 million is carried into out years.
- Federal Pacific Coastal Salmon Recovery program out year authority requested FY2017 through FY2023 at \$4.5 million per year.

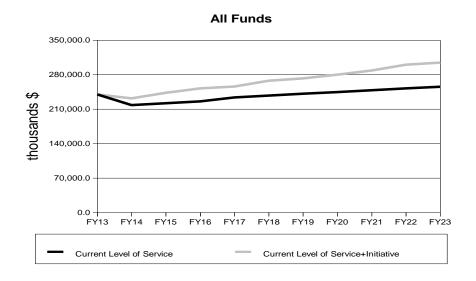
#### **Initiatives Assumptions**

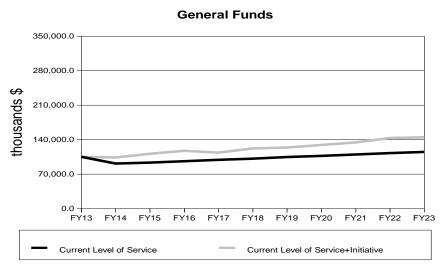
#### Operating Budget:

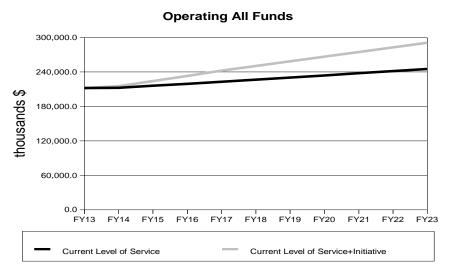
- The FY2014 Initiatives are shown and the department assumes about \$1.6 million in general funds per year for yet to be determined initiatives in out years. This amount is approximately two percent of the department's FY2014 general fund budget.
- Starting in FY2015 and covering three years, the department would seek \$1 million of general funds per year to replace lost federal funds for core management services for the Pacific Salmon Treaty and the Marine Mammal programs.

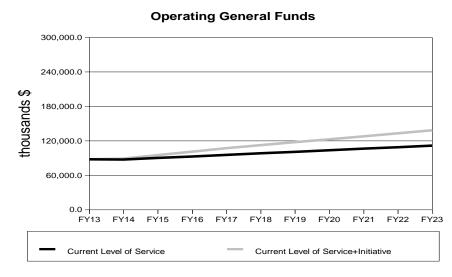
#### Capital Budget:

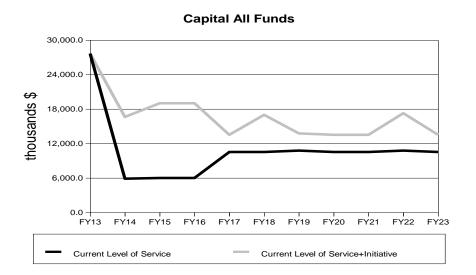
- No growth and assume similar funding amounts for out years based on the FY2014 budget. The total general funds for out years is approximately \$3 million per year for Initiative projects.
- FY2014 through FY2016, one time appropriations for the Chinook Salmon Research Initiative to address significant declines in Chinook salmon returns experienced statewide.
- In FY2018 and FY2022, one time appropriations of excess Commercial Fisheries Entry Commission (CFEC) receipts (designated general funds) for yet to be determined Initiative projects.

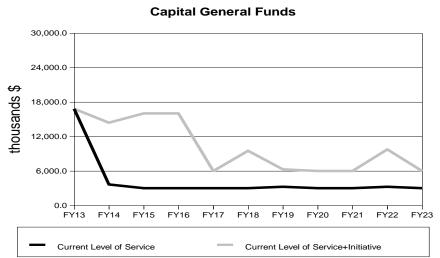












# Current Level of Service Budget Summary (thousands \$)

	2013	2014	2015	2016	2017	2018	2019	2020	2021	2022	2023
Total Appropriations	239,568.6	217,979.7	221,704.5	225,319.6	233,445.0	237,080.9	240,977.4	244,384.5	248,052.5	251,981.4	255,421.2
UGF	90,509.6	83,076.1	84,793.9	87,152.0	89,520.4	91,899.3	94,538.8	96,688.9	99,099.9	101,771.8	103,954.6
DGF	14,170.7	8,036.6	8,336.6	8,636.6	8,936.6	9,236.6	9,536.6	9,836.6	10,136.6	10,436.6	10,736.6
OTHER	63,153.7	62,849.2	64,556.2	65,513.2	66,470.2	67,427.2	68,384.2	69,341.2	70,298.2	71,255.2	72,212.2
FED	71,734.6	64,017.8	64,017.8	64,017.8	68,517.8	68,517.8	68,517.8	68,517.8	68,517.8	68,517.8	68,517.8
Operations	211,913.3	212,099.7	215,704.5	219,319.6	222,945.0	226,580.9	230.227.4	233,884.5	237,552.5	241,231.4	244,921.2
UGF	78,259.6	79,446.1	81,793.9	84,152.0	86,520.4	88,899.3	91,288.8	93,688.9	96,099.9	98,521.8	100,954.6
DGF	9,606.7	8,036.6	8,336.6	8,636.6	8,936.6	9,236.6	9,536.6	9,836.6	10,136.6	10,436.6	10,736.6
OTHER	61,687.4	62,849.2	63,806.2	64,763.2	65,720.2	66,677.2	67,634.2	68,591.2	69,548.2	70,505.2	71,462.2
FED	62,359.6	61,767.8	61,767.8	61,767.8	61,767.8	61,767.8	61,767.8	61,767.8	61,767.8	61,767.8	61,767.8
	•	•		*	•	•	•	*	•	*	
Formula Programs	0.0	0.0	0.0	0.0	0.0	0.0	0.0	0.0	0.0	0.0	0.0
UGF	0.0	0.0	0.0	0.0	0.0	0.0	0.0	0.0	0.0	0.0	0.0
DGF	0.0	0.0	0.0	0.0	0.0	0.0	0.0	0.0	0.0	0.0	0.0
OTHER	0.0	0.0	0.0	0.0	0.0	0.0	0.0	0.0	0.0	0.0	0.0
FED	0.0	0.0	0.0	0.0	0.0	0.0	0.0	0.0	0.0	0.0	0.0
	244 242 2	242 200 7	245 724 5	240.240.6	222 245 2	225 202 0	222 227 4	222 224 5	227	244 224 4	244.024.2
Non-formula Programs	211,913.3	212,099.7	215,704.5	219,319.6	222,945.0	226,580.9	230,227.4	233,884.5	237,552.5	241,231.4	244,921.2
UGF	78,259.6	79,446.1	81,793.9	84,152.0	86,520.4	88,899.3	91,288.8	93,688.9	96,099.9	98,521.8	100,954.6
DGF	9,606.7	8,036.6	8,336.6	8,636.6	8,936.6	9,236.6	9,536.6	9,836.6	10,136.6	10,436.6	10,736.6
OTHER	61,687.4	62,849.2	63,806.2	64,763.2	65,720.2	66,677.2	67,634.2	68,591.2	69,548.2	70,505.2	71,462.2
FED	62,359.6	61,767.8	61,767.8	61,767.8	61,767.8	61,767.8	61,767.8	61,767.8	61,767.8	61,767.8	61,767.8
Capital	27,655.3	5,880.0	6,000.0	6,000.0	10,500.0	10,500.0	10,750.0	10,500.0	10,500.0	10,750.0	10,500.0
UGF	12,250.0	3,630.0	3,000.0	3,000.0	3,000.0	3,000.0	3,250.0	3,000.0	3,000.0	3,250.0	3,000.0
DGF	4,564.0	0.0	0.0	0.0	0.0	0.0	0.0	0.0	0.0	0.0	0.0
OTHER	1,466.3	0.0	750.0	750.0	750.0	750.0	750.0	750.0	750.0	750.0	750.0
FED	9,375.0	2.250.0	2,250.0	2.250.0	6,750.0	6,750.0	6,750.0	6,750.0	6.750.0	6.750.0	6,750.0
1 LD_	3,373.0	2,230.0	2,230.0	2,230.0	0,730.0	0,730.0	0,730.0	0,730.0	0,730.0	0,730.0	0,730.0

<sup>\*</sup>Wage and benefit increases are projected for FY2015-FY2023 in the Statewide Appropriations section, except for the University of Alaska projection, which includes wage and benefit escalation.

## **Initiatives Summary**

(thousands \$)

Total Appropriations		2013	2014	2015	2016	2017	2018	2019	2020	2021	2022	2023
UGF	Total Appropriations	0.0	13,600.0	18,450.0	18,450.0	8,450.0	10,950.0	7,450.0	7,450.0	7,450.0	10,950.0	7,450.0
OTHER 0.0 -1440.0 0.0 0.0 0.0 0.0 0.0 0.0 0.0 0.0 0.		0.0	12,170.0	16,450.0	16,450.0	6,450.0	5,450.0	5,450.0	5,450.0	5,450.0	•	
Page	DGF	0.0	0.0	0.0	0.0	0.0	3,500.0	0.0	0.0	0.0	3,500.0	0.0
Operations   O, O   2,850.0   5,450.0   5,450.0   5,450.0   4,450.0   4,450.0   4,450.0   4,450.0   4,450.0   4,450.0   4,450.0   4,450.0   4,450.0   4,450.0   4,450.0   4,450.0   4,450.0   4,450.0   4,450.0   4,450.0   4,450.0   4,450.0   4,450.0   4,450.0   4,450.0   4,450.0   4,450.0   4,450.0   4,450.0   4,450.0   4,450.0   4,450.0   4,450.0   4,450.0   4,450.0   4,450.0   4,450.0   4,450.0   4,450.0   4,450.0   4,450.0   4,450.0   4,450.0   4,450.0   4,450.0   4,450.0   4,450.0   4,450.0   4,450.0   4,450.0   4,450.0   4,450.0   4,450.0   4,450.0   4,450.0   4,450.0   4,450.0   4,450.0   4,450.0   4,450.0   4,450.0   4,450.0   4,450.0   4,450.0   4,450.0   4,450.0   4,450.0   4,450.0   4,450.0   4,450.0   4,450.0   4,450.0   4,450.0   4,450.0   4,450.0   4,450.0   4,450.0   4,450.0   4,450.0   4,450.0   4,450.0   4,450.0   4,450.0   4,450.0   4,450.0   4,450.0   4,450.0   4,450.0   4,450.0   4,450.0   4,450.0   4,450.0   4,450.0   4,450.0   4,450.0   4,450.0   4,450.0   4,450.0   4,450.0   4,450.0   4,450.0   4,450.0   4,450.0   4,450.0   4,450.0   4,450.0   4,450.0   4,450.0   4,450.0   4,450.0   4,450.0   4,450.0   4,450.0   4,450.0   4,450.0   4,450.0   4,450.0   4,450.0   4,450.0   4,450.0   4,450.0   4,450.0   4,450.0   4,450.0   4,450.0   4,450.0   4,450.0   4,450.0   4,450.0   4,450.0   4,450.0   4,450.0   4,450.0   4,450.0   4,450.0   4,450.0   4,450.0   4,450.0   4,450.0   4,450.0   4,450.0   4,450.0   4,450.0   4,450.0   4,450.0   4,450.0   4,450.0   4,450.0   4,450.0   4,450.0   4,450.0   4,450.0   4,450.0   4,450.0   4,450.0   4,450.0   4,450.0   4,450.0   4,450.0   4,450.0   4,450.0   4,450.0   4,450.0   4,450.0   4,450.0   4,450.0   4,450.0   4,450.0   4,450.0   4,450.0   4,450.0   4,450.0   4,450.0   4,450.0   4,450.0   4,450.0   4,450.0   4,450.0   4,450.0   4,450.0   4,450.0   4,450.0   4,450.0   4,450.0   4,450.0   4,450.0   4,450.0   4,450.0   4,450.0   4,450.0   4,450.0   4,450.0   4,450.0   4,450.0   4,450.0   4,450.0   4,450.0   4,450.0   4,450.0   4,450.0   4,450.0   4,450.0   4,45	OTHER	0.0	-140.0	0.0	0.0	0.0	0.0	0.0	0.0	0.0	0.0	0.0
UGF         0.0         1,420.0         3,450.0         3,450.0         2,450.0         2,450.0         2,450.0         2,450.0         2,450.0         2,450.0         2,450.0         2,450.0         2,450.0         2,450.0         2,450.0         2,450.0         2,450.0         2,450.0         2,450.0         2,450.0         2,450.0         2,450.0         2,450.0         2,450.0         2,450.0         2,450.0         2,450.0         2,450.0         2,450.0         2,450.0         2,450.0         2,450.0         2,450.0         2,450.0         2,450.0         2,450.0         2,450.0         2,000.0         0.0         0.0         0.0         0.0         0.0         0.0         0.0         0.0         0.0         0.0         0.0         0.0         0.0         0.0         0.0         0.0         0.0         0.0         0.0         0.0         0.0         0.0         0.0         0.0         0.0         0.0         0.0         0.0         0.0         0.0         0.0         0.0         0.0         0.0         0.0         0.0         0.0         0.0         0.0         0.0         0.0         0.0         0.0         0.0         0.0         0.0         0.0         0.0         0.0         0.0         0.0 <td>FED</td> <td>0.0</td> <td>1,570.0</td> <td>2,000.0</td> <td>2,000.0</td> <td>2,000.0</td> <td>2,000.0</td> <td>2,000.0</td> <td>2,000.0</td> <td>2,000.0</td> <td>2,000.0</td> <td>2,000.0</td>	FED	0.0	1,570.0	2,000.0	2,000.0	2,000.0	2,000.0	2,000.0	2,000.0	2,000.0	2,000.0	2,000.0
UGF         0.0         1,420.0         3,450.0         3,450.0         2,450.0         2,450.0         2,450.0         2,450.0         2,450.0         2,450.0         2,450.0         2,450.0         2,450.0         2,450.0         2,450.0         2,450.0         2,450.0         2,450.0         2,450.0         2,450.0         2,450.0         2,450.0         2,450.0         2,450.0         2,450.0         2,450.0         2,450.0         2,450.0         2,450.0         2,450.0         2,000.0         0.0         0.0         0.0         0.0         0.0         0.0         0.0         0.0         0.0         0.0         0.0         0.0         0.0         0.0         0.0         0.0         0.0         0.0         0.0         0.0         0.0         0.0         0.0         0.0         0.0         0.0         0.0         0.0         0.0         0.0         0.0         0.0         0.0         0.0         0.0         0.0         0.0         0.0         0.0         0.0         0.0         0.0         0.0         0.0         0.0         0.0         0.0         0.0         0.0         0.0         0.0         0.0         0.0         0.0         0.0         0.0         0.0         0.0         0.0	Operations	0.0	2,850.0	5,450.0	5,450.0	5,450.0	4,450.0	4,450.0	4,450.0	4,450.0	4,450.0	4,450.0
OTHER         0.0         -140.0         0.0         0.0         0.0         0.0         0.0         0.0         0.0         0.0         0.0         0.0         0.0         0.0         0.0         0.0         0.0         0.0         0.0         0.0         2,000.0         2,000.0         2,000.0         2,000.0         2,000.0         2,000.0         2,000.0         2,000.0         2,000.0         2,000.0         2,000.0         2,000.0         2,000.0         2,000.0         2,000.0         2,000.0         2,000.0         2,000.0         2,000.0         2,000.0         2,000.0         2,000.0         2,000.0         2,000.0         2,000.0         2,000.0         2,000.0         2,000.0         0.0         0.0         0.0         0.0         0.0         0.0         0.0         0.0         0.0         0.0         0.0         0.0         0.0         0.0         0.0         0.0         0.0         0.0         0.0         0.0         0.0         0.0         0.0         0.0         0.0         0.0         0.0         0.0         0.0         0.0         0.0         0.0         0.0         0.0         0.0         0.0         0.0         0.0         0.0         0.0         0.0         0.0	UGF	0.0	1,420.0	3,450.0	3,450.0	3,450.0	2,450.0	2,450.0	2,450.0	2,450.0	2,450.0	
Feb	DGF	0.0	0.0	0.0	0.0	0.0	0.0	0.0	0.0	0.0	0.0	0.0
Formula Programs   0.0   0.0   0.0   0.0   0.0   0.0   0.0   0.0   0.0   0.0   0.0   0.0   0.0   0.0   0.0   0.0   0.0   0.0   0.0   0.0   0.0   0.0   0.0   0.0   0.0   0.0   0.0   0.0   0.0   0.0   0.0   0.0   0.0   0.0   0.0   0.0   0.0   0.0   0.0   0.0   0.0   0.0   0.0   0.0   0.0   0.0   0.0   0.0   0.0   0.0   0.0   0.0   0.0   0.0   0.0   0.0   0.0   0.0   0.0   0.0   0.0   0.0   0.0   0.0   0.0   0.0   0.0   0.0   0.0   0.0   0.0   0.0   0.0   0.0   0.0   0.0   0.0   0.0   0.0   0.0   0.0   0.0   0.0   0.0   0.0   0.0   0.0   0.0   0.0   0.0   0.0   0.0   0.0   0.0   0.0   0.0   0.0   0.0   0.0   0.0   0.0   0.0   0.0   0.0   0.0   0.0   0.0   0.0   0.0   0.0   0.0   0.0   0.0   0.0   0.0   0.0   0.0   0.0   0.0   0.0   0.0   0.0   0.0   0.0   0.0   0.0   0.0   0.0   0.0   0.0   0.0   0.0   0.0   0.0   0.0   0.0   0.0   0.0   0.0   0.0   0.0   0.0   0.0   0.0   0.0   0.0   0.0   0.0   0.0   0.0   0.0   0.0   0.0   0.0   0.0   0.0   0.0   0.0   0.0   0.0   0.0   0.0   0.0   0.0   0.0   0.0   0.0   0.0   0.0   0.0   0.0   0.0   0.0   0.0   0.0   0.0   0.0   0.0   0.0   0.0   0.0   0.0   0.0   0.0   0.0   0.0   0.0   0.0   0.0   0.0   0.0   0.0   0.0   0.0   0.0   0.0   0.0   0.0   0.0   0.0   0.0   0.0   0.0   0.0   0.0   0.0   0.0   0.0   0.0   0.0   0.0   0.0   0.0   0.0   0.0   0.0   0.0   0.0   0.0   0.0   0.0   0.0   0.0   0.0   0.0   0.0   0.0   0.0   0.0   0.0   0.0   0.0   0.0   0.0   0.0   0.0   0.0   0.0   0.0   0.0   0.0   0.0   0.0   0.0   0.0   0.0   0.0   0.0   0.0   0.0   0.0   0.0   0.0   0.0   0.0   0.0   0.0   0.0   0.0   0.0   0.0   0.0   0.0   0.0   0.0   0.0   0.0   0.0   0.0   0.0   0.0   0.0   0.0   0.0   0.0   0.0   0.0   0.0   0.0   0.0   0.0   0.0   0.0   0.0   0.0   0.0   0.0   0.0   0.0   0.0   0.0   0.0   0.0   0.0   0.0   0.0   0.0   0.0   0.0   0.0   0.0   0.0   0.0   0.0   0.0   0.0   0.0   0.0   0.0   0.0   0.0   0.0   0.0   0.0   0.0   0.0   0.0   0.0   0.0   0.0   0.0   0.0   0.0   0.0   0.0   0.0   0.0   0.0   0.0   0.0   0.0   0.0   0.0   0.0   0.0   0.0   0.0   0.0	OTHER	0.0	-140.0	0.0	0.0	0.0	0.0	0.0	0.0	0.0	0.0	0.0
UGF	FED	0.0	1,570.0	2,000.0	2,000.0	2,000.0	2,000.0	2,000.0	2,000.0	2,000.0	2,000.0	2,000.0
UGF												
DGF   0.0   0.0   0.0   0.0   0.0   0.0   0.0   0.0   0.0   0.0   0.0   0.0   0.0   0.0   0.0   0.0   0.0   0.0   0.0   0.0   0.0   0.0   0.0   0.0   0.0   0.0   0.0   0.0   0.0   0.0   0.0   0.0   0.0   0.0   0.0   0.0   0.0   0.0   0.0   0.0   0.0   0.0   0.0   0.0   0.0   0.0   0.0   0.0   0.0   0.0   0.0   0.0   0.0   0.0   0.0   0.0   0.0   0.0   0.0   0.0   0.0   0.0   0.0   0.0   0.0   0.0   0.0   0.0   0.0   0.0   0.0   0.0   0.0   0.0   0.0   0.0   0.0   0.0   0.0   0.0   0.0   0.0   0.0   0.0   0.0   0.0   0.0   0.0   0.0   0.0   0.0   0.0   0.0   0.0   0.0   0.0   0.0   0.0   0.0   0.0   0.0   0.0   0.0   0.0   0.0   0.0   0.0   0.0   0.0   0.0   0.0   0.0   0.0   0.0   0.0   0.0   0.0   0.0   0.0   0.0   0.0   0.0   0.0   0.0   0.0   0.0   0.0   0.0   0.0   0.0   0.0   0.0   0.0   0.0   0.0   0.0   0.0   0.0   0.0   0.0   0.0   0.0   0.0   0.0   0.0   0.0   0.0   0.0   0.0   0.0   0.0   0.0   0.0   0.0   0.0   0.0   0.0   0.0   0.0   0.0   0.0   0.0   0.0   0.0   0.0   0.0   0.0   0.0   0.0   0.0   0.0   0.0   0.0   0.0   0.0   0.0   0.0   0.0   0.0   0.0   0.0   0.0   0.0   0.0   0.0   0.0   0.0   0.0   0.0   0.0   0.0   0.0   0.0   0.0   0.0   0.0   0.0   0.0   0.0   0.0   0.0   0.0   0.0   0.0   0.0   0.0   0.0   0.0   0.0   0.0   0.0   0.0   0.0   0.0   0.0   0.0   0.0   0.0   0.0   0.0   0.0   0.0   0.0   0.0   0.0   0.0   0.0   0.0   0.0   0.0   0.0   0.0   0.0   0.0   0.0   0.0   0.0   0.0   0.0   0.0   0.0   0.0   0.0   0.0   0.0   0.0   0.0   0.0   0.0   0.0   0.0   0.0   0.0   0.0   0.0   0.0   0.0   0.0   0.0   0.0   0.0   0.0   0.0   0.0   0.0   0.0   0.0   0.0   0.0   0.0   0.0   0.0   0.0   0.0   0.0   0.0   0.0   0.0   0.0   0.0   0.0   0.0   0.0   0.0   0.0   0.0   0.0   0.0   0.0   0.0   0.0   0.0   0.0   0.0   0.0   0.0   0.0   0.0   0.0   0.0   0.0   0.0   0.0   0.0   0.0   0.0   0.0   0.0   0.0   0.0   0.0   0.0   0.0   0.0   0.0   0.0   0.0   0.0   0.0   0.0   0.0   0.0   0.0   0.0   0.0   0.0   0.0   0.0   0.0   0.0   0.0   0.0   0.0   0.0   0.0   0.0   0.0   0.0   0.0   0.0	Formula Programs	0.0	0.0	0.0	0.0	0.0	0.0	0.0	0.0	0.0	0.0	
OTHER         0.0         0.0         0.0         0.0         0.0         0.0         0.0         0.0         0.0         0.0         0.0         0.0         0.0         0.0         0.0         0.0         0.0         0.0         0.0         0.0         0.0         0.0         0.0         0.0         0.0         0.0         0.0         0.0         0.0         0.0         0.0         0.0         0.0         0.0         0.0         0.0         0.0         0.0         0.0         0.0         0.0         0.0         0.0         0.0         0.0         0.0         0.0         0.0         0.0         0.0         0.0         0.0         0.0         0.0         0.0         0.0         0.0         0.0         0.0         0.0         0.0         0.0         0.0         0.0         0.0         0.0         0.0         0.0         0.0         0.0         0.0         0.0         0.0         0.0         0.0         0.0         0.0         0.0         0.0         0.0         0.0         0.0         0.0         0.0         0.0         0.0         0.0         0.0         0.0         0.0         0.0         0.0         0.0         0.0         0.0         0.0 </td <td></td>												
Non-formula Programs   0.0   2,850.0   5,450.0   5,450.0   5,450.0   3,450.0   4,450.0   4,450.0   4,450.0   4,450.0   4,450.0   4,450.0   4,450.0   4,450.0   4,450.0   4,450.0   4,450.0   4,450.0   4,450.0   4,450.0   4,450.0   4,450.0   4,450.0   4,450.0   4,450.0   4,450.0   4,450.0   4,450.0   4,450.0   4,450.0   4,450.0   4,450.0   4,450.0   4,450.0   4,450.0   4,450.0   4,450.0   4,450.0   4,450.0   4,450.0   4,450.0   4,450.0   4,450.0   4,450.0   4,450.0   4,450.0   4,450.0   4,450.0   4,450.0   4,450.0   4,450.0   4,450.0   4,450.0   4,450.0   4,450.0   4,450.0   4,450.0   4,450.0   4,450.0   4,450.0   4,450.0   4,450.0   4,450.0   4,450.0   4,450.0   4,450.0   4,450.0   4,450.0   4,450.0   4,450.0   4,450.0   4,450.0   4,450.0   4,450.0   4,450.0   4,450.0   4,450.0   4,450.0   4,450.0   4,450.0   4,450.0   4,450.0   4,450.0   4,450.0   4,450.0   4,450.0   4,450.0   4,450.0   4,450.0   4,450.0   4,450.0   4,450.0   4,450.0   4,450.0   4,450.0   4,450.0   4,450.0   4,450.0   4,450.0   4,450.0   4,450.0   4,450.0   4,450.0   4,450.0   4,450.0   4,450.0   4,450.0   4,450.0   4,450.0   4,450.0   4,450.0   4,450.0   4,450.0   4,450.0   4,450.0   4,450.0   4,450.0   4,450.0   4,450.0   4,450.0   4,450.0   4,450.0   4,450.0   4,450.0   4,450.0   4,450.0   4,450.0   4,450.0   4,450.0   4,450.0   4,450.0   4,450.0   4,450.0   4,450.0   4,450.0   4,450.0   4,450.0   4,450.0   4,450.0   4,450.0   4,450.0   4,450.0   4,450.0   4,450.0   4,450.0   4,450.0   4,450.0   4,450.0   4,450.0   4,450.0   4,450.0   4,450.0   4,450.0   4,450.0   4,450.0   4,450.0   4,450.0   4,450.0   4,450.0   4,450.0   4,450.0   4,450.0   4,450.0   4,450.0   4,450.0   4,450.0   4,450.0   4,450.0   4,450.0   4,450.0   4,450.0   4,450.0   4,450.0   4,450.0   4,450.0   4,450.0   4,450.0   4,450.0   4,450.0   4,450.0   4,450.0   4,450.0   4,450.0   4,450.0   4,450.0   4,450.0   4,450.0   4,450.0   4,450.0   4,450.0   4,450.0   4,450.0   4,450.0   4,450.0   4,450.0   4,450.0   4,450.0   4,450.0   4,450.0   4,450.0   4,450.0   4,450.0   4,450	DGF	0.0	0.0	0.0	0.0	0.0	0.0	0.0	0.0	0.0	0.0	
Non-formula Programs   0.0   2,850.0   5,450.0   5,450.0   5,450.0   5,450.0   4,450.0   4,450.0   4,450.0   4,450.0   4,450.0   4,450.0   4,450.0   4,450.0   4,450.0   4,450.0   4,450.0   4,450.0   4,450.0   4,450.0   4,450.0   4,450.0   4,450.0   4,450.0   4,450.0   4,450.0   4,450.0   4,450.0   4,450.0   4,450.0   4,450.0   4,450.0   4,450.0   4,450.0   4,450.0   4,450.0   4,450.0   4,450.0   4,450.0   4,450.0   4,450.0   4,450.0   4,450.0   4,450.0   4,450.0   4,450.0   4,450.0   4,450.0   4,450.0   4,450.0   4,450.0   4,450.0   4,450.0   4,450.0   4,450.0   4,450.0   4,450.0   4,450.0   4,450.0   4,450.0   4,450.0   4,450.0   4,450.0   4,450.0   4,450.0   4,450.0   4,450.0   4,450.0   4,450.0   4,450.0   4,450.0   4,450.0   4,450.0   4,450.0   4,450.0   4,450.0   4,450.0   4,450.0   4,450.0   4,450.0   4,450.0   4,450.0   4,450.0   4,450.0   4,450.0   4,450.0   4,450.0   4,450.0   4,450.0   4,450.0   4,450.0   4,450.0   4,450.0   4,450.0   4,450.0   4,450.0   4,450.0   4,450.0   4,450.0   4,450.0   4,450.0   4,450.0   4,450.0   4,450.0   4,450.0   4,450.0   4,450.0   4,450.0   4,450.0   4,450.0   4,450.0   4,450.0   4,450.0   4,450.0   4,450.0   4,450.0   4,450.0   4,450.0   4,450.0   4,450.0   4,450.0   4,450.0   4,450.0   4,450.0   4,450.0   4,450.0   4,450.0   4,450.0   4,450.0   4,450.0   4,450.0   4,450.0   4,450.0   4,450.0   4,450.0   4,450.0   4,450.0   4,450.0   4,450.0   4,450.0   4,450.0   4,450.0   4,450.0   4,450.0   4,450.0   4,450.0   4,450.0   4,450.0   4,450.0   4,450.0   4,450.0   4,450.0   4,450.0   4,450.0   4,450.0   4,450.0   4,450.0   4,450.0   4,450.0   4,450.0   4,450.0   4,450.0   4,450.0   4,450.0   4,450.0   4,450.0   4,450.0   4,450.0   4,450.0   4,450.0   4,450.0   4,450.0   4,450.0   4,450.0   4,450.0   4,450.0   4,450.0   4,450.0   4,450.0   4,450.0   4,450.0   4,450.0   4,450.0   4,450.0   4,450.0   4,450.0   4,450.0   4,450.0   4,450.0   4,450.0   4,450.0   4,450.0   4,450.0   4,450.0   4,450.0   4,450.0   4,450.0   4,450.0   4,450.0   4,450.0   4,450.0   4,450.0   4,450	OTHER	0.0	0.0	0.0	0.0	0.0	0.0	0.0	0.0	0.0	0.0	0.0
UGF         0.0         1,420.0         3,450.0         3,450.0         2,450.0         2,450.0         2,450.0         2,450.0         2,450.0         2,450.0         2,450.0         2,450.0         2,450.0         2,450.0         2,450.0         2,450.0         2,450.0         2,450.0         2,450.0         2,450.0         2,450.0         2,450.0         2,450.0         2,450.0         2,450.0         2,450.0         2,450.0         2,450.0         2,450.0         2,450.0         2,450.0         0.0         0.0         0.0         0.0         0.0         0.0         0.0         0.0         0.0         0.0         0.0         0.0         0.0         0.0         0.0         0.0         0.0         0.0         0.0         0.0         0.0         0.0         0.0         0.0         0.0         0.0         0.0         0.0         0.0         0.0         0.0         0.0         0.0         0.0         0.0         0.0         0.0         0.0         0.0         0.0         0.0         0.0         0.0         0.0         0.0         0.0         0.0         0.0         0.0         0.0         0.0         0.0         0.0         0.0         0.0         0.0         0.0         0.0         0.0	FED	0.0	0.0	0.0	0.0	0.0	0.0	0.0	0.0	0.0	0.0	0.0
DGF 0.0 0.0 0.0 0.0 0.0 0.0 0.0 0.0 0.0 0.	Non-formula Programs	0.0	2,850.0	5,450.0	5,450.0	5,450.0	4,450.0	4,450.0	4,450.0	4,450.0	4,450.0	4,450.0
OTHER         0.0         -140.0         0.0         0.0         0.0         0.0         0.0         0.0         0.0         0.0         0.0         0.0         0.0         0.0         0.0         0.0         0.0         0.0         0.0         0.0         0.0         0.0         0.0         0.0         0.0         0.0         0.0         0.0         0.0         2,000.0         2,000.0         2,000.0         2,000.0         2,000.0         2,000.0         2,000.0         2,000.0         2,000.0         2,000.0         2,000.0         2,000.0         2,000.0         2,000.0         2,000.0         2,000.0         2,000.0         2,000.0         2,000.0         2,000.0         2,000.0         2,000.0         2,000.0         2,000.0         2,000.0         2,000.0         2,000.0         2,000.0         2,000.0         2,000.0         2,000.0         2,000.0         2,000.0         2,000.0         2,000.0         2,000.0         3,000.0         3,000.0         3,000.0         3,000.0         3,000.0         3,000.0         3,000.0         3,000.0         3,000.0         3,000.0         3,000.0         3,000.0         3,000.0         3,000.0         3,000.0         3,000.0         3,000.0         3,000.0         3,000.0         3,000.0	UGF	0.0	1,420.0	3,450.0	3,450.0	3,450.0	2,450.0	2,450.0	2,450.0	2,450.0	2,450.0	2,450.0
FED         0.0         1,570.0         2,000.0         2,000.0         2,000.0         2,000.0         2,000.0         2,000.0         2,000.0         2,000.0         2,000.0         2,000.0         2,000.0         2,000.0         2,000.0         2,000.0         2,000.0         2,000.0         2,000.0         2,000.0         2,000.0         2,000.0         2,000.0         2,000.0         2,000.0         2,000.0         2,000.0         2,000.0         2,000.0         2,000.0         2,000.0         3,000.0         3,000.0         3,000.0         3,000.0         3,000.0         3,000.0         3,000.0         3,000.0         3,000.0         3,000.0         3,000.0         3,000.0         3,000.0         3,000.0         3,000.0         3,000.0         3,000.0         3,000.0         3,000.0         3,000.0         3,000.0         3,000.0         3,000.0         3,000.0         3,000.0         3,000.0         3,000.0         3,000.0         3,000.0         3,000.0         3,000.0         3,000.0         3,000.0         3,000.0         3,000.0         3,000.0         3,000.0         3,000.0         3,000.0         3,000.0         3,000.0         3,000.0         3,000.0         3,000.0         3,000.0         3,000.0         3,000.0         3,000.0         3,000.0         3,000.	DGF	0.0	0.0	0.0	0.0	0.0	0.0	0.0	0.0	0.0	0.0	0.0
Capital         0.0         10,750.0         13,000.0         3,000.0         6,500.0         3,000.0         3,000.0         3,000.0         3,000.0         3,000.0         3,000.0         3,000.0         3,000.0         3,000.0         3,000.0         3,000.0         3,000.0         3,000.0         3,000.0         3,000.0         3,000.0         3,000.0         3,000.0         3,000.0         3,000.0         3,000.0         3,000.0         3,000.0         3,000.0         3,000.0         3,000.0         3,000.0         3,000.0         3,000.0         3,000.0         3,000.0         3,000.0         3,000.0         3,000.0         3,000.0         3,000.0         3,000.0         3,000.0         3,000.0         3,000.0         3,000.0         3,000.0         3,000.0         3,000.0         3,000.0         3,000.0         3,000.0         3,000.0         3,000.0         3,000.0         3,000.0         3,000.0         3,000.0         3,000.0         3,000.0         3,000.0         3,000.0         3,000.0         3,000.0         3,000.0         3,000.0         3,000.0         3,000.0         3,000.0         3,000.0         3,000.0         3,000.0         3,000.0         3,000.0         3,000.0         3,000.0         3,000.0         3,000.0         3,000.0         3,000.0	OTHER	0.0	-140.0	0.0	0.0	0.0	0.0	0.0	0.0	0.0	0.0	0.0
UGF         0.0         10,750.0         13,000.0         3,000.0         3,000.0         3,000.0         3,000.0         3,000.0         3,000.0         3,000.0         3,000.0         3,000.0         3,000.0         3,000.0         3,000.0         3,000.0         3,000.0         3,000.0         3,000.0         0.0         0.0         0.0         0.0         0.0         0.0         0.0         0.0         0.0         0.0         0.0         0.0         0.0         0.0         0.0         0.0         0.0         0.0         0.0         0.0         0.0         0.0         0.0         0.0         0.0         0.0         0.0         0.0         0.0         0.0         0.0         0.0         0.0         0.0         0.0         0.0         0.0         0.0         0.0         0.0         0.0         0.0         0.0         0.0         0.0         0.0         0.0         0.0         0.0         0.0         0.0         0.0         0.0         0.0         0.0         0.0         0.0         0.0         0.0         0.0         0.0         0.0         0.0         0.0         0.0         0.0         0.0         0.0         0.0         0.0         0.0         0.0         0.0	FED	0.0	1,570.0	2,000.0	2,000.0	2,000.0	2,000.0	2,000.0	2,000.0	2,000.0	2,000.0	2,000.0
DGF         0.0         0.0         0.0         0.0         0.0         3,500.0         0.0         0.0         0.0         3,500.0         0.0           OTHER         0.0         0.0         0.0         0.0         0.0         0.0         0.0         0.0         0.0         0.0         0.0         0.0         0.0         0.0         0.0         0.0         0.0         0.0         0.0         0.0         0.0         0.0         0.0         0.0         0.0         0.0         0.0         0.0         0.0         0.0         0.0         0.0         0.0         0.0         0.0         0.0         0.0         0.0         0.0         0.0         0.0         0.0         0.0         0.0         0.0         0.0         0.0         0.0         0.0         0.0         0.0         0.0         0.0         0.0         0.0         0.0         0.0         0.0         0.0         0.0         0.0         0.0         0.0         0.0         0.0         0.0         0.0         0.0         0.0         0.0         0.0         0.0         0.0         0.0         0.0         0.0         0.0         0.0         0.0         0.0         0.0         0.0 <td< td=""><td>Capital</td><td>0.0</td><td>10,750.0</td><td>13,000.0</td><td>13,000.0</td><td>3,000.0</td><td>6,500.0</td><td>3,000.0</td><td>3,000.0</td><td>3,000.0</td><td>6,500.0</td><td>3,000.0</td></td<>	Capital	0.0	10,750.0	13,000.0	13,000.0	3,000.0	6,500.0	3,000.0	3,000.0	3,000.0	6,500.0	3,000.0
DGF         0.0         0.0         0.0         0.0         0.0         3,500.0         0.0         0.0         0.0         3,500.0         0.0           OTHER         0.0         0.0         0.0         0.0         0.0         0.0         0.0         0.0         0.0         0.0         0.0         0.0         0.0         0.0         0.0         0.0         0.0         0.0         0.0         0.0         0.0         0.0         0.0         0.0         0.0         0.0         0.0         0.0         0.0         0.0         0.0         0.0         0.0         0.0         0.0         0.0         0.0         0.0         0.0         0.0         0.0         0.0         0.0         0.0         0.0         0.0         0.0         0.0         0.0         0.0         0.0         0.0         0.0         0.0         0.0         0.0         0.0         0.0         0.0         0.0         0.0         0.0         0.0         0.0         0.0         0.0         0.0         0.0         0.0         0.0         0.0         0.0         0.0         0.0         0.0         0.0         0.0         0.0         0.0         0.0         0.0         0.0 <td< td=""><td>· · · · · · · · · · · · · · · · · · ·</td><td></td><td><u> </u></td><td>•</td><td></td><td></td><td></td><td></td><td>,</td><td></td><td></td><td></td></td<>	· · · · · · · · · · · · · · · · · · ·		<u> </u>	•					,			
OTHER 0.0 0.0 0.0 0.0 0.0 0.0 0.0 0.0 0.0 0.	DGF				•		•	•	· ·		· ·	
FED 0.0 0.0 0.0 0.0 0.0 0.0 0.0 0.0 0.0 0.	OTHER	0.0	0.0	0.0	0.0	0.0	0.0	0.0	0.0	0.0	0.0	0.0
	FED	0.0	0.0	0.0	0.0	0.0	0.0	0.0	0.0	0.0	0.0	0.0

<sup>\*</sup>Wage and benefit increases are projected for FY2015-FY2023 in the Statewide Appropriations section, except for the University of Alaska projection, which includes wage and benefit escalation.

# **Current Level of Service Plus Initiatives Summary** (thousands \$)

	2013	2014	2015	2016	2017	2018	2019	2020	2021	2022	2023
Total Appropriations	239,568.6	231,579.7	243,004.5	252,069.6	255,645.0	267,230.9	272,077.4	279,934.5	288,052.5	299,931.4	304,321.2
UGF	90,509.6	95,246.1	102,663.9	108,472.0	104,290.4	109,119.3	114,208.8	118,808.9	123,669.9	128,791.8	133,424.6
DGF	14,170.7	8,036.6	8,336.6	8,636.6	8,936.6	12,736.6	9,536.6	9,836.6	10,136.6	13,936.6	10,736.6
OTHER	63,153.7	62,709.2	64,416.2	65,373.2	66,330.2	67,287.2	68,244.2	69,201.2	70,158.2	71,115.2	72,072.2
FED	71,734.6	65,587.8	67,587.8	69,587.8	76,087.8	78,087.8	80,087.8	82,087.8	84,087.8	86,087.8	88,087.8
Operations	211,913.3	214,949.7	224,004.5	233,069.6	242,145.0	250,230.9	258,327.4	266,434.5	274,552.5	282,681.4	290,821.2
UGF	78,259.6	80,866.1	86,663.9	92,472.0	98,290.4	103,119.3	107,958.8	112,808.9	117,669.9	122,541.8	127,424.6
DGF	9,606.7	8,036.6	8,336.6	8,636.6	8,936.6	9,236.6	9,536.6	9,836.6	10,136.6	10,436.6	10,736.6
OTHER	61,687.4	62,709.2	63,666.2	64,623.2	65,580.2	66,537.2	67,494.2	68,451.2	69,408.2	70,365.2	71,322.2
FED	62,359.6	63,337.8	65,337.8	67,337.8	69,337.8	71,337.8	73,337.8	75,337.8	77,337.8	79,337.8	81,337.8
_											
Formula Programs	0.0	0.0	0.0	0.0	0.0	0.0	0.0	0.0	0.0	0.0	0.0
UGF	0.0	0.0	0.0	0.0	0.0	0.0	0.0	0.0	0.0	0.0	0.0
DGF	0.0	0.0	0.0	0.0	0.0	0.0	0.0	0.0	0.0	0.0	0.0
OTHER	0.0	0.0	0.0	0.0	0.0	0.0	0.0	0.0	0.0	0.0	0.0
FED	0.0	0.0	0.0	0.0	0.0	0.0	0.0	0.0	0.0	0.0	0.0
Non-formula Programs	211,913.3	214,949.7	224,004.5	233,069.6	242,145.0	250,230.9	258,327.4	266,434.5	274,552.5	282,681.4	290,821.2
UGF	78,259.6	80,866.1	86,663.9	92,472.0	98,290.4	103,119.3	107,958.8	112,808.9	117,669.9	122,541.8	127,424.6
DGF	9,606.7	8,036.6	8,336.6	8,636.6	8,936.6	9,236.6	9,536.6	9,836.6	10,136.6	10,436.6	10,736.6
OTHER	61,687.4	62,709.2	63,666.2	64,623.2	65,580.2	66,537.2	67,494.2	68,451.2	69,408.2	70,365.2	71,322.2
FED	62,359.6	63,337.8	65,337.8	67,337.8	69,337.8	71,337.8	73,337.8	75,337.8	77,337.8	79,337.8	81,337.8
Capital	27,655.3	16,630.0	19,000.0	19.000.0	13,500.0	17,000.0	13,750.0	13.500.0	13,500.0	17,250.0	13,500.0
UGF	12,250.0	14,380.0	16,000.0	16,000.0	6,000.0	6,000.0	6,250.0	6,000.0	6,000.0	6,250.0	6,000.0
DGF	4,564.0	0.0	0.0	0.0	0.0	3,500.0	0,230.0	0.0	0.0	3,500.0	0.0
OTHER	1,466.3	0.0	750.0	750.0	750.0	750.0	750.0	750.0	750.0	750.0	750.0
FED	9.375.0	2,250.0	2,250.0	2.250.0	6.750.0	6.750.0	6.750.0	6.750.0	6.750.0	6,750.0	6,750.0
125_	3,373.0	2,230.0	2,230.0	2,230.0	0,730.0	0,730.0	0,730.0	0,730.0	0,730.0	0,730.0	0,730.0

<sup>\*</sup>Wage and benefit increases are projected for FY2015-FY2023 in the Statewide Appropriations section, except for the University of Alaska projection, which includes wage and benefit escalation.

## **Current Level of Service Detail**

(thousands \$)

Report Key

L Line number of request

CL Line number of corresponding capital or operating request

Report Summary												
Operating		2013	2014	2015	2016	2017	2018	2019	2020	2021	2022	2023
	TOTAL	0.0	186.4	3,604.8	3,615.1	3,625.4	3,635.9	3,646.5	3,657.1	3,668.0	3,678.9	3,689.8
	UGF	0.0	1,186.5	2,347.8	2,358.1	2,368.4	2,378.9	2,389.5	2,400.1	2,411.0	2,421.9	2,432.8
	DGF	0.0	-1,570.1	300.0	300.0	300.0	300.0	300.0	300.0	300.0	300.0	300.0
	OTHER	0.0	1,161.8	957.0	957.0	957.0	957.0	957.0	957.0	957.0	957.0	957.0
	FED	0.0	-591.8	0.0	0.0	0.0	0.0	0.0	0.0	0.0	0.0	0.0
Formula												
	TOTAL	0.0	0.0	0.0	0.0	0.0	0.0	0.0	0.0	0.0	0.0	0.0
	UGF	0.0	0.0	0.0	0.0	0.0	0.0	0.0	0.0	0.0	0.0	0.0
	DGF	0.0	0.0	0.0	0.0	0.0	0.0	0.0	0.0	0.0	0.0	0.0
	OTHER	0.0	0.0	0.0	0.0	0.0	0.0	0.0	0.0	0.0	0.0	0.0
	FED	0.0	0.0	0.0	0.0	0.0	0.0	0.0	0.0	0.0	0.0	0.0
Non-Formula												
	TOTAL	0.0	186.4	3,604.8	3,615.1	3,625.4	3,635.9	3,646.5	3,657.1	3,668.0	3,678.9	3,689.8
	UGF	0.0	1,186.5	2,347.8	2,358.1	2,368.4	2,378.9	2,389.5	2,400.1	2,411.0	2,421.9	2,432.8
	DGF	0.0	-1,570.1	300.0	300.0	300.0	300.0	300.0	300.0	300.0	300.0	300.0
	OTHER	0.0	1,161.8	957.0	957.0	957.0	957.0	957.0	957.0	957.0	957.0	957.0
	FED	0.0	-591.8	0.0	0.0	0.0	0.0	0.0	0.0	0.0	0.0	0.0
Capital												
	TOTAL	0.0	5,880.0	6,000.0	6,000.0	10,500.0	10,500.0	10,750.0	10,500.0	10,500.0	10,750.0	10,500.0
	UGF	0.0	3,630.0	3,000.0	3,000.0	3,000.0	3,000.0	3,250.0	3,000.0	3,000.0	3,250.0	3,000.0
	DGF	0.0	0.0	0.0	0.0	0.0	0.0	0.0	0.0	0.0	0.0	0.0
	OTHER	0.0	0.0	750.0	750.0	750.0	750.0	750.0	750.0	750.0	750.0	750.0
	FED	0.0	2,250.0	2,250.0	2,250.0	6,750.0	6,750.0	6,750.0	6,750.0	6,750.0	6,750.0	6,750.0

# **Operating**

Depa	rtment-wide												
L	CL Description		2013	2014	2015	2016	2017	2018	2019	2020	2021	2022	2023
1	FY2014 Salary and Health	TOTAL	0.0	52.5	0.0	0.0	0.0	0.0	0.0	0.0	0.0	0.0	0.0
	Insurance Increases.	UGF	0.0	13.9	0.0	0.0	0.0	0.0	0.0	0.0	0.0	0.0	0.0
		DGF	0.0	21.9	0.0	0.0	0.0	0.0	0.0	0.0	0.0	0.0	0.0
		OTHER	0.0	8.5	0.0	0.0	0.0	0.0	0.0	0.0	0.0	0.0	0.0
		FED	0.0	8.2	0.0	0.0	0.0	0.0	0.0	0.0	0.0	0.0	0.0
2	FY2014 decrements for term	TOTAL	0.0	-4,569.7	0.0	0.0	0.0	0.0	0.0	0.0	0.0	0.0	0.0
	projects and federal authority.	UGF	0.0	-2,104.0	0.0	0.0	0.0	0.0	0.0	0.0	0.0	0.0	0.0
		DGF	0.0	-1,495.7	0.0	0.0	0.0	0.0	0.0	0.0	0.0	0.0	0.0
		OTHER	0.0	0.0	0.0	0.0	0.0	0.0	0.0	0.0	0.0	0.0	0.0
		FED	0.0	-970.0	0.0	0.0	0.0	0.0	0.0	0.0	0.0	0.0	0.0

Depar	tment-wide												
L C	L Description		2013	2014	2015	2016	2017	2018	2019	2020	2021	2022	2023
3	Increments for term projects,	TOTAL	0.0	4,703.6	2,674.6	2,674.6	2,674.6	2,674.6	2,674.6	2,674.6	2,674.6	2,674.6	2,674.6
	maintenance and intra-RDU	UGF	0.0	3,276.6	1,417.6	1,417.6	1,417.6	1,417.6	1,417.6	1,417.6	1,417.6	1,417.6	1,417.6
	transfer.	DGF	0.0	300.0	300.0	300.0	300.0	300.0	300.0	300.0	300.0	300.0	300.0
		OTHER	0.0	957.0	957.0	957.0	957.0	957.0	957.0	957.0	957.0	957.0	957.0
		FED	0.0	170.0	0.0	0.0	0.0	0.0	0.0	0.0	0.0	0.0	0.0
4	Fund source changes for current	TOTAL	0.0	0.0	0.0	0.0	0.0	0.0	0.0	0.0	0.0	0.0	0.0
	_	UGF	0.0	0.0	0.0	0.0	0.0	0.0	0.0	0.0	0.0	0.0	0.0
		DGF	0.0	-396.3	0.0	0.0	0.0	0.0	0.0	0.0	0.0	0.0	0.0
		OTHER	0.0	196.3	0.0	0.0	0.0	0.0	0.0	0.0	0.0	0.0	0.0
		FED	0.0	200.0	0.0	0.0	0.0	0.0	0.0	0.0	0.0	0.0	0.0
5	All baseline operating	TOTAL	0.0	0.0	930.2	940.5	950.8	961.3	971.9	982.5	993.4	1,004.3	1,015.2
	increments from FY2014 budget.	UGF	0.0	0.0	930.2	940.5	950.8	961.3	971.9	982.5	993.4	1,004.3	1,015.2
	Starting in FY2015, general	DGF	0.0	0.0	0.0	0.0	0.0	0.0	0.0	0.0	0.0	0.0	0.0
	funds are shown for a 2.5	OTHER	0.0	0.0	0.0	0.0	0.0	0.0	0.0	0.0	0.0	0.0	0.0
	percent annual inflation applied to non-personal service costs, which account for	FED	0.0	0.0	0.0	0.0	0.0	0.0	0.0	0.0	0.0	0.0	0.0
	approximately 40 percent of the												

# Capital

department's budget.

Depar	tment-wide												
LC	CL Description		2013	2014	2015	2016	2017	2018	2019	2020	2021	2022	2023
1	Starting in FY2015 and carrying	TOTAL	0.0	5,880.0	6,000.0	6,000.0	10,500.0	10,500.0	10,750.0	10,500.0	10,500.0	10,750.0	10,500.0
	through the out years, a 2	UGF	0.0	3,630.0	3,000.0	3,000.0	3,000.0	3,000.0	3,250.0	3,000.0	3,000.0	3,250.0	3,000.0
	percent general fund increase of	DGF	0.0	0.0	0.0	0.0	0.0	0.0	0.0	0.0	0.0	0.0	0.0
	approximately \$1.6 million per	OTHER	0.0	0.0	750.0	750.0	750.0	750.0	750.0	750.0	750.0	750.0	750.0
	year for yet to be determined initiatives.	FED	0.0	2,250.0	2,250.0	2,250.0	6,750.0	6,750.0	6,750.0	6,750.0	6,750.0	6,750.0	6,750.0

## **Initiatives Detail**

(thousands \$)

Report Key

L Line number of request

CL Line number of corresponding capital or operating request

<b>Report Summary</b>												
Operating		2013	2014	2015	2016	2017	2018	2019	2020	2021	2022	2023
	TOTAL	0.0	2,850.0	5,450.0	5,450.0	5,450.0	4,450.0	4,450.0	4,450.0	4,450.0	4,450.0	4,450.0
	UGF	0.0	1,420.0	3,450.0	3,450.0	3,450.0	2,450.0	2,450.0	2,450.0	2,450.0	2,450.0	2,450.0
	DGF	0.0	0.0	0.0	0.0	0.0	0.0	0.0	0.0	0.0	0.0	0.0
	OTHER	0.0	-140.0	0.0	0.0	0.0	0.0	0.0	0.0	0.0	0.0	0.0
	FED	0.0	1,570.0	2,000.0	2,000.0	2,000.0	2,000.0	2,000.0	2,000.0	2,000.0	2,000.0	2,000.0
Formula												
	TOTAL	0.0	0.0	0.0	0.0	0.0	0.0	0.0	0.0	0.0	0.0	0.0
	UGF	0.0	0.0	0.0	0.0	0.0	0.0	0.0	0.0	0.0	0.0	0.0
	DGF	0.0	0.0	0.0	0.0	0.0	0.0	0.0	0.0	0.0	0.0	0.0
	OTHER	0.0	0.0	0.0	0.0	0.0	0.0	0.0	0.0	0.0	0.0	0.0
	FED	0.0	0.0	0.0	0.0	0.0	0.0	0.0	0.0	0.0	0.0	0.0
Non-Formula												
	TOTAL	0.0	2,850.0	5,450.0	5,450.0	5,450.0	4,450.0	4,450.0	4,450.0	4,450.0	4,450.0	4,450.0
	UGF	0.0	1,420.0	3,450.0	3,450.0	3,450.0	2,450.0	2,450.0	2,450.0	2,450.0	2,450.0	2,450.0
	DGF	0.0	0.0	0.0	0.0	0.0	0.0	0.0	0.0	0.0	0.0	0.0
	OTHER	0.0	-140.0	0.0	0.0	0.0	0.0	0.0	0.0	0.0	0.0	0.0
	FED	0.0	1,570.0	2,000.0	2,000.0	2,000.0	2,000.0	2,000.0	2,000.0	2,000.0	2,000.0	2,000.0
Capital												
	TOTAL	0.0	10,750.0	13,000.0	13,000.0	3,000.0	6,500.0	3,000.0	3,000.0	3,000.0	6,500.0	3,000.0
	UGF	0.0	10,750.0	13,000.0	13,000.0	3,000.0	3,000.0	3,000.0	3,000.0	3,000.0	3,000.0	3,000.0
	DGF	0.0	0.0	0.0	0.0	0.0	3,500.0	0.0	0.0	0.0	3,500.0	0.0
	OTHER	0.0	0.0	0.0	0.0	0.0	0.0	0.0	0.0	0.0	0.0	0.0
	FED	0.0	0.0	0.0	0.0	0.0	0.0	0.0	0.0	0.0	0.0	0.0

# **Operating**

Depa	rtment-wide												
L	CL Description		2013	2014	2015	2016	2017	2018	2019	2020	2021	2022	2023
1	Starting in FY2015 and carrying	TOTAL	0.0	0.0	1,600.0	1,600.0	1,600.0	1,600.0	1,600.0	1,600.0	1,600.0	1,600.0	1,600.0
	through the out years, a 2 percent general fund increase of	UGF	0.0	0.0	1,600.0	1,600.0	1,600.0	1,600.0	1,600.0	1,600.0	1,600.0	1,600.0	1,600.0
		DGF	0.0	0.0	0.0	0.0	0.0	0.0	0.0	0.0	0.0	0.0	0.0
	approximately \$1.6 million per	OTHER	0.0	0.0	0.0	0.0	0.0	0.0	0.0	0.0	0.0	0.0	0.0
	year for yet to be determined initiatives.	FED	0.0	0.0	0.0	0.0	0.0	0.0	0.0	0.0	0.0	0.0	0.0
2	Replace federal and fish and	TOTAL	0.0	0.0	1,000.0	1,000.0	1,000.0	0.0	0.0	0.0	0.0	0.0	0.0
	game funds with general funds.	UGF	0.0	570.0	1,000.0	1,000.0	1,000.0	0.0	0.0	0.0	0.0	0.0	0.0
		DGF	0.0	0.0	0.0	0.0	0.0	0.0	0.0	0.0	0.0	0.0	0.0
		OTHER	0.0	-140.0	0.0	0.0	0.0	0.0	0.0	0.0	0.0	0.0	0.0
		FED	0.0	-430.0	0.0	0.0	0.0	0.0	0.0	0.0	0.0	0.0	0.0

Department-wide												
L CL Description		2013	2014	2015	2016	2017	2018	2019	2020	2021	2022	2023
3 Support costs for new office	TOTAL	0.0	2,850.0	2,850.0	2,850.0	2,850.0	2,850.0	2,850.0	2,850.0	2,850.0	2,850.0	2,850.0
building in Kodiak including	UGF	0.0	850.0	850.0	850.0	850.0	850.0	850.0	850.0	850.0	850.0	850.0
maintenance position, \$350.0.	DGF	0.0	0.0	0.0	0.0	0.0	0.0	0.0	0.0	0.0	0.0	0.0
Increase in available federal	OTHER	0.0	0.0	0.0	0.0	0.0	0.0	0.0	0.0	0.0	0.0	0.0
funds from Pittman-Robertson Wildlife Restoration program for propagation and management of wildlife, \$2,000.0 federal, \$500.0 general fund match.	FED	0.0	2,000.0	2,000.0	2,000.0	2,000.0	2,000.0	2,000.0	2,000.0	2,000.0	2,000.0	2,000.0

## Capital

shown in FY2018 and FY2022.

Wildl	ife Conservation												
L	CL Description		2013	2014	2015	2016	2017	2018	2019	2020	2021	2022	2023
1	All Initiative capital projects	TOTAL	0.0	10,750.0	13,000.0	13,000.0	3,000.0	6,500.0	3,000.0	3,000.0	3,000.0	6,500.0	3,000.0
	shown for FY2014; starting in	UGF	0.0	10,750.0	13,000.0	13,000.0	3,000.0	3,000.0	3,000.0	3,000.0	3,000.0	3,000.0	3,000.0
	FY2015, new general fund	DGF	0.0	0.0	0.0	0.0	0.0	3,500.0	0.0	0.0	0.0	3,500.0	0.0
	capital projects of \$3 million	OTHER	0.0	0.0	0.0	0.0	0.0	0.0	0.0	0.0	0.0	0.0	0.0
	annually. A onetime increment of \$3.5 million in designated general funds (CFEC receipts) is	FED	0.0	0.0	0.0	0.0	0.0	0.0	0.0	0.0	0.0	0.0	0.0