State of Alaska FY2014 Governor's Operating Budget

	FY2014 Governor	Released December 14th, 2012
12/14/12 11:37 AM	Department of Transportation/Public Facilities	Page 1

Mission

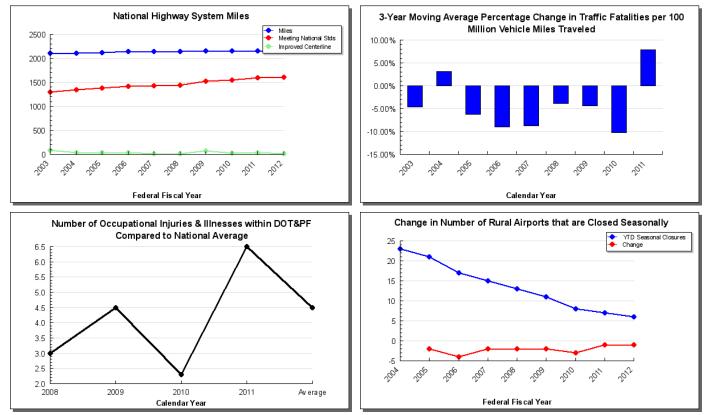
Get Alaska Moving through service and infrastructure. AS 44.42, AS 35, AS 19, AS 02

	Core Services (in priority order)	UGF	DGF	Other	Fed	Total	PFT	PPT	NP	% GF
1	Maintenance & Operations of State Transportation Systems	271,447.7	58,429.3	136,852.1	3,827.7	470,556.8	2181	195	137	94.0%
2	Measurement Standards / Commercial Vehicle Enforcement	2,281.7	2,687.6	2,615.4	0.0	7,584.7	69	0	0	1.4%
3	Transportation & Facilities Constructions Program	8,031.4	7,936.4	127,366.8	0.0	143,334.6	935	210	90	4.6%
	FY2013 Management Plan	281,760.8	69,053.3	266,834.3	3,827.7	621,476.1	3185	405	227	

Measures by Core Service

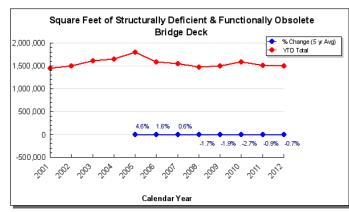
(Additional performance information is available on the web at http://omb.alaska.gov/results.)

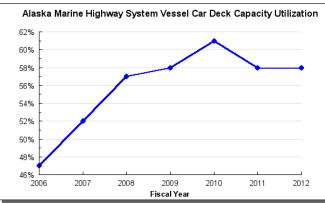
1. Maintenance & Operations of State Transportation Systems



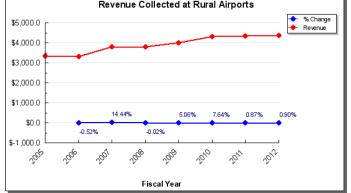
	FY2014 Governor	Released December 14th, 2012
12/14/12 11:37 AM	Department of Transportation/Public Facilities	Page 2



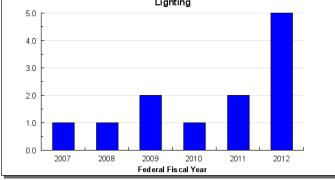








Yearly Increase in Runways in Remote Communities with Permanent Runway Lighting

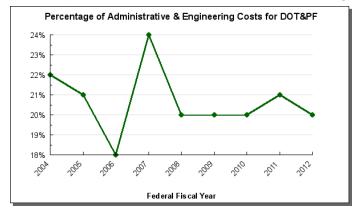


2. Measurement Standards / Commercial Vehicle Enforcement



	FY2014 Governor	Released December 14th, 2012
12/14/12 11:37 AM	Department of Transportation/Public Facilities	Page 3

3. Transportation & Facilities Constructions Program



Major Department Accomplishments in 2012

- Provided surface maintenance of either gravel or paved runways for 45 airports.
- Cut approximately 10,220 lane miles of brush and trees along our highway, side road and bike path rights-ofway throughout the state.
- Installed, replaced or raised 32,094 lineal feet of existing guardrail as a safety enhancement for the traveling public.
- Profiled 4,039 miles of roadway to determine the pavement condition as part of our Pavement Management System.
- Put 838 (18.8%) unsafe vehicles and 249 (3.4%) unqualified drivers out-of-service.
- Performed price/ weight verification evaluations at 839 retail locations with 76 failing and requiring follow up.
- Maintenance and Operations crews covered 2,015,702 linear feet of highways with surface crack seal treatment or re-leveling depressed roadway surfaces by "banding".
- Paved 11 lane miles of gravel roads.
- Repaved 130.5 lane miles of roads.
- Reconstructed 43.7 lane miles of roads.
- Constructed 18.2 roadway and bike path lane miles, and 27.4 airport lane miles.
- Responded to 63 avalanches.
- Completed 28 highway projects, eight airport projects, and 12 transit projects under the American Recovery and Reinvestment Act (\$260 million).
- Worked with the FAA to execute approximately \$175 million in federal Airport Improvement Program (AIP) funding improved lighting and runways at Chefornak and Allakanuk allowing for 24 hour medical evacuations.
- Completed the construction of a new runway, taxi way, apron, SREB, and hydroplane landing facility for the new Akutan Airport.
- Completed the Alaska Geospatial Strategic and Business Plan.
- Integrated software at Fairbanks and Ted Stevens International Airports to allow multiple carriers to use the same equipment at gates for passenger processing.
- Created a Security Consortium for Alaska airports.
- Expanded state wide traffic enforcement in cooperation with local and state police agencies.
- Emphasized bridges as a critical asset in the selection of projects for federal funds over the 2012 to 2016 period. Ongoing inspection data reveals a number of bridges with serious deficiencies and given the sparse network in Alaska bridges must be in good condition to ensure continuity of access.
- Updated the 511 Travel Information System to expand user access through multiple technologies, web, phone, messaging to smart phones.
- Completed over 12,000 Facilities work orders.
- Completed the Alaska's first indoor commercial vehicle inspection barn in Tok.
- The State Equipment Fleet began selling vehicle and equipment for disposal through the government surplus auction website reducing upfront costs in preparing the units for sale.
- Implemented an anti idling policy to reduce fuel consumption and wear and tear on equipment.
- The Alaska Marine Highway System schedule was produced as early as possible to meet the needs of the

	FY2014 Governor	Released December 14th, 2012
12/14/12 11:37 AM	Department of Transportation/Public Facilities	Page 4

traveling public.

- Maintained the International Safety Management Code program certification required for AMHS vessels to visit Canadian ports. AMHS is the only U.S. flag, vehicle-passenger vessel fleet with overnight accommodations to have earned this certification. This certification has become the safety standard for the entire AMHS fleet.
- Installed satellite systems and hardware aboard AMHS vessels which will allow for 24/7 communications with shore side management, and will be required for the efficient real time operations of the new reservation and point of sale systems being developed. All vessels except the two Fast Vehicle Ferries (FVF) now have satellite communications and the FVF systems are planned to be installed during winter 2013.

Key Department Challenges

- Implementing changes required in the federal transportation bill, Moving Ahead for Progress 21st Century Act (MAP-21) which provides funding for FFY2013 and 2014 and consolidates some programs. MAP-21 increased the amount of funding available for the National Highway Performance Program and the Highway Safety Improvement Program but reduced the funding available for communities' transportation needs.
- Three major federal rules are challenges: (1) All projects in a STIP must be fiscally constrained to the levels of current and future funding; (2) projects known as "time traps" those that have been inactive for long periods of time; (3) requirement for detailed financial plan for projects with a total cost in excess of \$100 million.
- Working with the Department of Administration, Division of Finance on preparation for the new accounting software without impacting routine finance activities.
- Compliance with the Environmental Protection Agency's storm water and underground injection well regulations.
- Establishing Transportation Asset Management practices as a means to improve the life cycle cost effectiveness and performance of the department's physical infrastructure.
- Meeting Federal Aviation Administration requirements at 255 airports most of which are rural.
- Shifts in weather patterns that are damaging transportation infrastructure increasing the deferred maintenance backlog.
- The high cost of commodities including petroleum, petroleum-based products, steel, and cement.
- The increasing cost of winter maintenance chemicals and the federal ban on a common chemical (UREA) used at the largest airports.
- Replacing the department's aging workforce while simultaneously maintaining a positive and productive work environment. Private sector competition and national shortages of qualified and experienced workers such as engineers, right-of-way agents, surveyors, environmental analysts, skilled heavy equipment operators, and program managers present the department with pressing employee retention and replacement issues for the foreseeable future.
- Finding more and efficient methods of service delivery.
- Implementing a replacement plan for AMHS' aging fleet. The 11 vessel fleet, comprised of 6 main-line and 5 feeder vessels, contains 4 mainliners that are over 45 years old and rapidly reaching the end of their useful lives. The system is approaching a critical period, since replacement vessels require up to 5 years for construction once funding is in place.
- Maintaining the current level of service at the International Airports and developing new revenue opportunities in a dynamic and margin oriented business. Global air cargo market opportunities continue to change as economic and political conditions change in China, Asia Major, Russia, and central Asia. Alaska's International Airport System must be structured and organized to meet these opportunities.
- Adoption and enforcement of Federal Motor Carrier Safety Regulations and Hazardous Material Regulations. Business process changes are needed to avoid loss of Federal Motor Carrier Safety Administration and Federal Highway Administration funding.

Significant Changes in Results to be Delivered in FY2014

- Identifying and implementing changes to department procedures required by Ahead for Progress 21st Century Act (MAP-21).
- Increased regulations, processes and oversight of all federal funding sources and resultant time it takes to meet those new obligations.
- Expansion of the use of transponders for efficient commercial vehicle enforcement oversight.

	FY2014 Governor	Released December 14th, 2012
12/14/12 11:37 AM	Department of Transportation/Public Facilities	Page 5

- Implementing the Transportation Asset Management initiative.
- Deployment of the Alaska's first ever snow tow plows in Juneau and Soldotna as a test to see if these will significantly increase the ability to remove snow on the roads faster and cheaper.

Contact InformationAdministrativeCommissioner:Pat Kemp ActingPhone:(907) 465-3900Phone:(907) 465-3900Fax:(907) 586-8365Fax:(907) 465-3124E-mail:pat.kemp@alaska.govE-mail:mary.siroky@alaska.gov

				Depar	tment Bud	dget Sumn	nary by R	DU			All dollars show	vn in thousands
		FY2012	Actuals		FY	2013 Mana	agement F	Plan	FY2014 Governor			
	UGF+DGF	Other	Federal	Total	UGF+DGF	Other	Federal	Total	UGF+DGF	Other	Federal	Total
	Funds	Funds	Funds	Funds	Funds	Funds	Funds	Funds	Funds	Funds	Funds	Funds
Formula Expenditures None.												
Non-Formula Expenditures												
Administration and Support	2,291.7	2,711.6	170.0	5,173.3	2,771.8	3,124.8	0.0	5,896.6	2,775.3	3,126.3	0.0	5,901.6
Administrative Services	9,938.6	6,934.2	0.0	16,872.8	10,254.6	7,677.7	0.0	17,932.3	10,408.6	7,660.0	0.0	18,068.6
Regional Support Services	2,206.6	2,001.0	0.0	4,207.6	2,221.7	2,345.3	0.0	4,567.0	2,379.3	2,225.9	0.0	4,605.2
Aviation	2,319.2	1,463.6	0.0	3,782.8	2,428.2	1,752.5	0.0	4,180.7	2,488.2	847.8	0.0	3,336.0
Planning	822.5	8,402.0	0.0	9,224.5	900.5	9,485.9	0.0	10,386.4	884.1	9,714.5	0.0	10,598.6
Measure Stnds & Comm Veh. Enf.	4,709.9	1,628.9	0.0	6,338.8	4,851.2	2,452.5	0.0	7,303.7	4,851.9	2,452.5	0.0	7,304.4
Design and Construction	5,646.4	104,965.4	0.0	110,611.8	6,343.5	107,119.1	0.0	113,462.6	6,345.9	107,912.0	0.0	114,257.9
Knik Arm Bridge/Toll Authority	0.0	1,116.0	0.0	1,116.0	0.0	1,417.7	0.0	1,417.7	0.0	1,795.3	0.0	1,795.3
State Equipment	0.0	32,288.1	0.0	32,288.1	0.0	32,380.7	0.0	32,380.7	0.0	32,610.2	0.0	32,610.2
Statewide Facility M&O	22,741.9	4,128.4	158.5	27,028.8	20,445.5	4,244.0	159.4	24,848.9	21,582.0	4,327.5	159.9	26,069.4
Traffic Signal Management	1,705.2	0.0	0.0	1,705.2	1,705.2	0.0	0.0	1,705.2	1,846.2	0.0	0.0	1,846.2
Highways and Aviation	140,653.5	15,755.8	634.0	157,043.3	135,059.7	18,152.2	1,086.1	154,298.0	140,863.1	18,055.9	1,091.8	160,010.8
Int Airport Systems Office	0.0	0.0	0.0	0.0	0.0	0.0	0.0	0.0	0.0	1,309.3	0.0	1,309.3
Ted Stevens Airport	0.0	57,114.5	513.2	57,627.7	0.0	60,041.5	2,262.2	62,303.7	0.0	62,931.7	2,268.7	65,200.4
Fairbanks International Airport	0.0	14,208.8	223.1	14,431.9	0.0	14,872.2	320.0	15,192.2	0.0	15,685.2	324.2	16,009.4
Marine Highway System	168,111.7	1,931.9	0.0	170,043.6	163,832.2	1,768.2	0.0	165,600.4	164,966.8	1,768.7	0.0	166,735.5
Totals	361,147.2	254,650.2	1,698.8	617,496.2	350,814.1	266,834.3	3,827.7	621,476.1	359,391.4	272,422.8	3,844.6	635,658.8

	FY2014 Governor	Released December 14th, 2012
12/14/12 11:37 AM	Department of Transportation/Public Facilities	Page 7

Funding	Source Summary		All dollars in thousands
Funding Sources	FY2012 Actuals	FY2013 Management Plan	FY2014 Governor
1002 Federal Receipts	1,698.8	3,827.7	3,844.6
1004 General Fund Receipts	295,185.8	281,760.8	290,379.5
1005 General Fund/Program Receipts	8,203.4	9,022.9	9,034.9
1007 Interagency Receipts	6,295.7	4,774.4	4,718.2
1026 Highways/Equipment Working Capital Fund	32,291.3	33,156.5	33,386.3
1027 International Airport Revenue Fund	74,820.2	78,640.8	82,413.0
1061 Capital Improvement Project Receipts	139,052.9	147,576.7	149,214.0
1076 Marine Highway System Fund	57,758.0	55,021.3	54,967.9
1108 Statutory Designated Program Receipts	150.6	614.1	619.5
1200 Vehicle Rental Tax Receipts		5,009.1	5,009.1
1214 Whittier Tunnel Toll Receipts	1,721.1	1,753.4	1,753.4
1215 Uniform Commercial Registration fees	318.4	318.4	318.4
Totals	617,496.2	621,476.1	635,658.8

Po	sition Summary	
Funding Sources	FY2013 Management Plan	FY2014 Governor
Permanent Full Time	3,185	3,186
Permanent Part Time	405	404
Non Permanent	227	227
Totals	3,817	3,817

	FY2014 Governor	Released December 14th, 2012
12/14/12 11:37 AM	Department of Transportation/Public Facilities	Page 8

FY2014 Capital Budget Request								
Project Title	Unrestricted	Designated	Other	Federal	Total			
	Gen (UGF)	Gen (DGF)	Funds	Funds	Funds			
Safety	5,000,000	0	0	500,000	5,500,000			
Asset Management	26,500,000	0	16,500,000	0	43,000,000			
Regulatory Compliance	3,435,000	0	0	0	3,435,000			
Municipal Harbor Facility Grant Fund (AS 29.60.800)	8,993,500	0	0	0	8,993,500			
Community Harbor and Transfer Program (AS 35.10.120)	2,000,000	0	0	0	2,000,000			
Juneau Access	10,000,000	0	0	0	10,000,000			
Knik Arm Bridge and Toll Authority (KABATA) Project Reserve	10,000,000	0	0	0	10,000,000			
Project Acceleration Account	3,000,000	0	0	0	3,000,000			
Resource Roads Program	2,000,000	0	0	0	2,000,000			
Statewide Digital Mapping Initiative / Elevation Component	4,000,000	0	0	0	4,000,000			
United States Army Corps of Engineers - Arctic Ports Study	500,000	0	0	0	500,000			
Statewide Federal Programs	1,900,000	0	12,000,000	82,150,000	96,050,000			
Airport Improvement Program	11,700,000	0	14,714,728	191,440,272	217,855,000			
Surface Transportation Program	48,600,000	0	400,000	501,500,000	550,500,000			
MH Coordinated Transportation and Vehicles	800,000	0	250,000	0	1,050,000			
Deferred Maintenance, Renewal, Repair and Equipment	26,230,000	0	0	0	26,230,000			
Department Tota	l 164,658,500	0	43,864,728	775,590,272	984,113,500			

This is an appropriation level summary only. For allocations and the full project details see the capital budget.

	FY2014 Governor	Released December 14th, 2012
12/14/12 11:37 AM	Department of Transportation/Public Facilities	Page 9

			et Changes by D FY2014 Governo	r	shown in thousands
	Unrestricted Gen (UGF)	Designated Gen (DGF)	Other Funds	Federal Funds	Total Funds
FY2013 Management Plan	281,760.8	69,053.3	266,834.3	3,827.7	621,476.1
Adjustments which will continue current level of service:					
-Administration and Support	2.5	1.0	1.5	0.0	5.0
-Administrative Services	0.9	3.4	-301.1	0.0	-296.8
-Regional Support Services	157.6	0.0	-40.9	0.0	116.7
-Aviation	0.0	60.0	0.7	0.0	60.7
-Planning	0.2	0.0	228.6	0.0	228.8
-Measure Stnds & Comm Veh. Enf.	0.7	0.0	0.0	0.0	0.7
-Design and Construction	-92.6	-60.0	192.9	0.0	40.3
-Knik Arm Bridge/Toll Authority	0.0	0.0	5.6	0.0	5.6
-State Equipment Fleet	0.0	0.0	229.5	0.0	229.5
-Statewide Facility M&O	93.2	0.0	83.5	0.5	177.2
-Highways and Aviation	517.2	11.9	-96.3	5.7	438.5
-Int Airport Systems Office	0.0	0.0	403.9	0.0	403.9
-Ted Stevens Airport	0.0	0.0	394.8	6.5	401.3
-Fairbanks International Airport	0.0	0.0	87.3	4.2	91.5
-Marine Highway System	895.1	12.0	0.5	0.0	907.6
Proposed budget decreases:					
-Administrative Services	0.0	-69.7	0.0	0.0	-69.7
-Regional Support Services	0.0	0.0	-78.5	0.0	-78.5
-Planning	-16.6	0.0	0.0	0.0	-16.6
Proposed budget increases:					
-Administrative Services	219.4	0.0	283.4	0.0	502.8
-Design and Construction	155.0	0.0	600.0	0.0	755.0
-Knik Arm Bridge/Toll Authority	0.0	0.0	372.0	0.0	372.0
-Statewide Facility M&O	1,043.3	0.0	0.0	0.0	1,043.3
-Traffic Signal Management	141.0	0.0	0.0	0.0	141.0
-Highways and Aviation	5,274.3	0.0	0.0	0.0	5,274.3
-Ted Stevens Airport	0.0	0.0	2,495.4	0.0	2,495.4
-Fairbanks International Airport	0.0	0.0	725.7	0.0	725.7
-Marine Highway System	227.5	0.0	0.0	0.0	227.5
FY2014 Governor	290,379.5	69,011.9	272,422.8	3,844.6	635,658.8

Department Totals Department of Transportation/Public Facilities

Description	FY2012 Actuals	FY2013 Conference Committee	FY2013 Authorized	FY2013 Management Plan	FY2014 Governor	FY2013 Manageme FY2014	ent Plan vs Governor
Department Totals	617,496.2	621,170.3	621,476.1	621,476.1	635,658.8	14,182.7	2.3%
Objects of Expenditure:							
71000 Personal Services	372,988.5	395.280.5	395,398.1	395,811.6	400,601.8	4,790.2	1.2%
72000 Travel	6,720.9	5,729.1	5,764.1	5,898.6	5,990.8	92.2	
73000 Services	126,636.0	125,896.8	125,946.8	125,269.8	130,742.5	5,472.7	4.4%
74000 Commodities	107,965.7	93,580.3	93,683.5	93,883.1	97,717.2	3,834.1	4.1%
75000 Capital Outlay	3,185.1	683.6	683.6	613.0	606.5	-6.5	-1.1%
77000 Grants, Benefits	0.0	0.0	0.0	0.0	0.0	0.0	0.0%
78000 Miscellaneous	0.0	0.0	0.0	0.0	0.0	0.0	0.0%
Funding Source:							
1002 Fed Rcpts (Fed)	1.698.8	3,827.7	3,827.7	3,827.7	3,844.6	16.9	0.4%
1004 Gen Fund (UGF)	295,185.8	281,455.0	281,760.8	281,760.8	290,379.5	8,618.7	3.1%
1005 GF/Prgm (DGF)	8,203.4	9,022.9	9,022.9	9,022.9	9,034.9	12.0	0.1%
1007 I/A Rcpts (Other)	6,295.7	4,774.4	4,774.4	4,774.4	4,718.2	-56.2	-1.2%
1026 Hwy Capitl (Other)	32,291.3	33,156.5	33,156.5	33,156.5	33,386.3	229.8	0.7%
1027 Int Airprt (Other)	74,820.2	78,640.8	78,640.8	78,640.8	82,413.0	3,772.2	4.8%
1061 CIP Rcpts (Other)	139,052.9	147,576.7	147,576.7	147,576.7	149,214.0	1,637.3	1.1%
1076 Marine Hwy (DGF)	57,758.0	55,021.3	55,021.3	55,021.3	54,967.9	-53.4	-0.1%
1108 Stat Desig (Other)	150.6	614.1	614.1	614.1	619.5	5.4	0.9%
1200 VehRntlTax (DGF)	0.0	5,009.1	5,009.1	5,009.1	5,009.1	0.0	0.0%
1214 WhitTunnel (Other)	1,721.1	1,753.4	1,753.4	1,753.4	1,753.4	0.0	0.0%
1215 UCR Rcpts (Other)	318.4	318.4	318.4	318.4	318.4	0.0	0.0%
Totals:							
Unrestricted Gen (UGF)	295.185.8	281,455.0	281.760.8	281,760.8	290,379.5	8,618.7	3.1%
Designated Gen (DGF)	65,961.4	69,053.3	69,053.3	69,053.3	69,011.9	-41.4	-0.1%
Other Funds	254,650.2	266,834.3	266,834.3	266,834.3	272,422.8	5,588.5	2.1%
Federal Funds	1,698.8	3,827.7	3,827.7	3,827.7	3,844.6	16.9	0.4%
	,,,,,,,,,,,,,,,,,,,,,,,,,,,,,,,,,,,,,,,	0,02111	0,02111	0,01111	0,0110		01170
Positions:							
Permanent Full Time	3,221	3,172	3,173	3,185	3,186	1	0.0%
Permanent Part Time	418	409	409	405	404	-1	-0.2%
Non Permanent	224	227	227	227	227	0	0.0%

	FY2014 Governor	Released December 14th, 2012
12/14/12 11:37 AM	Department of Transportation/Public Facilities	Page 11

Component Summary General Funds Only Department of Transportation/Public Facilities

Results Delivery Unit/ Component	FY2012 Actuals	FY2013 Conference Committee	FY2013 Authorized	FY2013 Management Plan	FY2014 Governor	FY2013 Manageme FY2014	ent Plan vs I Governor
Administration and Support							
Commissioner's Office	1,114.4	1,143.1	1,143.1	1,143.1	1,146.6	3.5	0.3%
Contracting and Appeals	1.4	10.9	10.9	10.9	10.9	0.0	0.0%
EE/Civil Rights	320.0	384.3	384.3	384.3	384.3	0.0	0.0%
nternal Review	224.6	231.3	231.3	231.3	231.3	0.0	0.0%
Fransportation Mgmt & Security	631.3	1,002.2	1,002.2	1,002.2	1,002.2	0.0	0.0%
RDU Totals:			2	,	,	3.5	0.0%
Administrative Services	2,291.7	2,771.8	2,771.8	2,771.8	2,775.3	3.5	0.17
Statewide Admin Services	2,687.9	2,652.8	2,652.8	3,140.1	3,070.6	-69.5	-2.2%
	'		2	,	,	-09.5	
Statewide Information Systems	2,197.6	2,631.3	2,631.3	2,631.3	2,631.3		0.0%
eased Facilities	2,087.1	2,038.8	2,038.8	2,084.8	2,084.8	0.0	0.0%
Human Resources	1,797.4	1,715.6	1,715.6	1,182.3	1,401.7	219.4	18.6%
Statewide Procurement	1,168.6	1,216.1	1,216.1	1,216.1	1,220.2	4.1	0.3%
RDU Totals:	9,938.6	10,254.6	10,254.6	10,254.6	10,408.6	154.0	1.5%
Regional Support Services							
Central Support Svcs	744.3	762.6	762.6	762.6	765.0	2.4	0.3%
Northern Support Services	1,101.6	1,091.2	1,091.2	1,091.2	1,095.7	4.5	0.4%
Southeast Support Services	360.7	367.9	367.9	367.9	518.6	150.7	41.0%
RDU Totals:	2,206.6	2,221.7	2,221.7	2,221.7	2,379.3	157.6	7.1%
Aviation	,	,	,	,	,		
Statewide Aviation	2,319.2	2,428.2	2,428.2	2,428.2	2,488.2	60.0	2.5%
RDU Totals:	2,319.2	2,428.2	2,428.2	2,428.2	2,488.2	60.0	2.5%
Planning	2,01012	2,12012	2,12012	2,12012	2,10012	0010	2.07
Program Development	616.9	650.7	650.7	650.7	634.3	-16.4	-2.5%
Central Region Planning	113.8	115.3	115.3	115.3	115.3	0.0	0.0%
Northern Region Planning	81.0	115.3	119.4	119.4	119.4	0.0	0.07
5							
Southeast Region Planning	10.8	15.1	15.1	15.1	15.1	0.0	0.0%
RDU Totals:	822.5	900.5	900.5	900.5	884.1	-16.4	-1.8%
Measurement Standards & Comm							
/ehicle Enforcement							
leasurement Standards	4,709.9	4,851.2	4,851.2	4,851.2	4,851.9	0.7	0.0%
RDU Totals:	4,709.9	4,851.2	4,851.2	4,851.2	4,851.9	0.7	0.0%
Design and Construction							
Statewide Public Facilities	412.0	420.9	420.9	420.9	420.9	0.0	0.0%
SW Design & Engineering Svcs	1,204.0	1,171.5	1,381.6	1,381.6	1,362.6	-19.0	-1.4%
Harbor Program Development	300.3	391.1	391.1	391.1	391.1	0.0	0.0%
Central Design & Eng Svcs	1,263.9	1,317.0	1,317.0	1,317.0	1,317.0	0.0	0.0%
lorthern Design & Eng Svcs	446.1	677.4	677.4	677.4	657.4	-20.0	-3.0%
Southeast Design & Eng Svcs	763.3	886.8	886.8	886.8	847.2	-39.6	-4.5%
Central Construction & CIP	454.7	503.5	503.5	503.5	659.2	155.7	30.9%
Northern Construction & CIP	712.3	597.8	597.8	597.8	598.1	0.3	0.1%
Southeast Region Construction	89.8	167.4	167.4	167.4	92.4	-75.0	-44.8%
RDU Totals:	5.646.4	6,133.4	6,343.5	6,343.5	6,345.9	-75.0 2.4	-44.07 0.0%
	5,040.4	0,133.4	0,343.3	0,343.3	0,343.9	2.4	0.07
Statewide Facility Maintenance and							
Operations	0 455 0	7 070 0	7 070 0	7 070 0	0.010.0	F 40 0	7.00
Central Region Facilities	8,155.9	7,673.0	7,673.0	7,673.0	8,213.9	540.9	7.0%
		F	Y2014 Governor		Ra	eased December 14	4th 201
					ite:		,
2/14/12 11:37 AM		Department of	Transportation/Pub	DIC FACILITIES			Page 1

Component Summary General Funds Only Department of Transportation/Public Facilities

Results Delivery Unit/ Component	FY2012 Actuals	FY2013 Conference Committee	FY2013 Authorized	FY2013 Management Plan	FY2014 Governor	FY2013 Manageme FY2014	nt Plan vs Governor
Northern Region Facilities	12,905.6	11,280.2	11,280.2	11,280.2	11,803.8	523.6	4.6%
Southeast Region Facilities	1,680.4	1,492.3	1,492.3	1,492.3	1,564.3	72.0	4.8%
RDU Totals:	22,741.9	20,445.5	20,445.5	20,445.5	21,582.0	1,136.5	5.6%
Traffic Signal Management							
Traffic Signal Management	1,705.2	1,705.2	1,705.2	1,705.2	1,846.2	141.0	8.3%
RDU Totals:	1,705.2	1,705.2	1,705.2	1,705.2	1,846.2	141.0	8.3%
Highways and Aviation							
Central Highways and Aviation	54,535.5	52,026.5	52,026.5	52,026.5	55,215.4	3,188.9	6.1%
Northern Highways & Aviation	69,162.6	67,258.8	67,352.5	67,352.5	69,576.6	2,224.1	3.3%
Southeast Highways & Aviation	15,941.8	15,277.3	15,279.3	15,279.3	15,669.7	390.4	2.6%
Whittier Access and Tunnel	1,013.6	401.4	401.4	401.4	401.4	0.0	0.0%
RDU Totals:	140,653.5	134,964.0	135,059.7	135,059.7	140,863.1	5,803.4	4.3%
Marine Highway System							
Marine Vessel Operations	111,792.1	114,614.9	114,614.9	114,614.9	115,592.5	977.6	0.9%
Marine Vessel Fuel	38,083.6	30,312.6	30,312.6	30,312.6	30,312.6	0.0	0.0%
Marine Engineering	1,622.0	1,937.3	1,937.3	2,003.2	2,058.3	55.1	2.8%
Overhaul	1,633.3	1,647.8	1,647.8	1,647.8	1,647.8	0.0	0.0%
Reservations and Marketing	2,480.3	3,005.6	3,005.6	2,862.6	2,862.6	0.0	0.0%
Marine Shore Operations	8,176.9	7,964.2	7,964.2	7,964.2	7,964.2	0.0	0.0%
Vessel Operations Management	4,323.5	4,349.8	4,349.8	4,426.9	4,528.8	101.9	2.3%
RDU Totals:	168,111.7	163,832.2	163,832.2	163,832.2	164,966.8	1,134.6	0.7%
Unrestricted Gen (UGF):	295,185.8	281,455.0	281,760.8	281,760.8	290,379.5	8,618.7	3.1%
Designated Gen (DGF):	65,961.4	69,053.3	69,053.3	69,053.3	69,011.9	-41.4	-0.1%
Other Funds:	0.0	0.0	0.0	0.0	0.0	0.0	0.0%
Federal Funds:	0.0	0.0	0.0	0.0	0.0	0.0	0.0%
Total Funds:	361,147.2	350,508.3	350,814.1	350,814.1	359,391.4	8,577.3	2.4%

	FY2014 Governor	Released December 14th, 2012
12/14/12 11:37 AM	Department of Transportation/Public Facilities	Page 13

Component Summary All Funds Department of Transportation/Public Facilities

Results Delivery Unit/ Component	FY2012 Actuals	FY2013 Conference Committee	FY2013 Authorized	FY2013 Management Plan	FY2014 Governor	FY2013 Managem FY201	ent Plan vs 4 Governor
Administration and Support							
Commissioner's Office	1,922.1	1,892.8	1,892.8	1,892.8	1,897.8	5.0	0.3%
Contracting and Appeals	239.9	343.3	343.3	343.3	343.3	0.0	0.0%
EE/Civil Rights	1,064.9	1.258.7	1,258.7	1,258.7	1,258.7	0.0	0.0%
Internal Review	1,057.7	1,130.1	1,130.1	1,130.1	1,130.1	0.0	0.0%
Transportation Mgmt & Security	888.7	1,271.7	1,271.7	1,271.7	1,271.7	0.0	0.0%
RDU Totals:	5,173.3	5,896.6	5,896.6	5,896.6	5,901.6	5.0	0.0%
Administrative Services	5,175.5	5,690.0	5,650.0	5,890.0	5,901.0	5.0	0.176
Statewide Admin Services	5,827.2	5,896.5	5,896.5	6,751.5	6,619.3	-132.2	-2.0%
Statewide Information Systems	4,447.6	5,149.0	5,149.0	5,149.0	5,194.0	45.0	0.9%
Leased Facilities		2,473.5	2,473.5	2,519.5		43.0	0.9%
	2,432.4	'	,	,	2,519.5		
Human Resources	2,873.2	3,048.0	3,048.0	2,147.0	2,366.4	219.4	10.2%
Statewide Procurement	1,292.4	1,346.4	1,346.4	1,365.3	1,369.4	4.1	0.3%
RDU Totals:	16,872.8	17,913.4	17,913.4	17,932.3	18,068.6	136.3	0.8%
Regional Support Services							
Central Support Svcs	1,159.9	1,222.3	1,222.3	1,222.3	1,225.6	3.3	0.3%
Northern Support Services	1,524.0	1,524.7	1,524.7	1,524.7	1,531.7	7.0	0.5%
Southeast Support Services	1,523.7	1,820.0	1,820.0	1,820.0	1,847.9	27.9	1.5%
RDU Totals:	4,207.6	4,567.0	4,567.0	4,567.0	4,605.2	38.2	0.8%
Aviation	,	,	,	,	,		
Statewide Aviation	3,043.9	3,202.3	3,202.3	3,275.3	3,336.0	60.7	1.9%
International Airport Systems	738.9	893.3	893.3	905.4	0.0	-905.4	-100.0%
RDU Totals:	3,782.8	4,095.6	4,095.6	4,180.7	3,336.0	-844.7	-20.2%
Planning	0,702.0	4,000.0	4,000.0	4,100.1	0,000.0	044.1	20.270
Program Development	4,910.3	5,671.8	5,671.8	5.671.8	5,866.6	194.8	3.4%
Central Region Planning	2,060.9	2,133.1	2,133.1	2,133.1	2,134.4	1.3	0.1%
Northern Region Planning	1,614.6	1,967.1	1,967.1	1,967.1	1,968.2	1.0	0.1%
Southeast Region Planning	638.7	718.4	718.4	614.4	629.4	15.0	2.4%
RDU Totals:	9,224.5	10,490.4	10,490.4	10,386.4	10,598.6	212.2	2.0%
Measurement Standards & Comm Vehicle Enforcement							
Measurement Standards	6,338.8	7,303.7	7,303.7	7,303.7	7,304.4	0.7	0.0%
RDU Totals:	6,338.8	7,303.7	7,303.7	7,303.7	7,304.4	0.7	0.0%
Design and Construction	0,00010	.,	.,	.,	,	•	01070
Statewide Public Facilities	5,713.3	4,525.7	4,525.7	4,525.7	4,525.7	0.0	0.0%
SW Design & Engineering Svcs	10,177.1	11,800.9	12,011.0	12,011.0	11,988.0	-23.0	-0.2%
Harbor Program Development	585.9	615.5	615.5	615.5	629.5	14.0	2.3%
Central Design & Eng Svcs	21,009.8	22,256.1	22,256.1	22,256.1	22,480.2	224.1	1.0%
	'			,	,		
Northern Design & Eng Svcs	15,842.7	16,963.9	16,963.9	16,963.9	16,963.5	-0.4	0.0%
Southeast Design & Eng Svcs	9,681.9	10,975.7	10,975.7	10,975.7	10,732.9	-242.8	-2.2%
Central Construction & CIP	21,412.3	20,634.8	20,634.8	20,738.8	21,542.6	803.8	3.9%
Northern Construction & CIP	19,217.1	17,451.5	17,451.5	17,451.5	17,511.3	59.8	0.3%
Southeast Region Construction	6,971.7	8,028.4	8,028.4	7,924.4	7,884.2	-40.2	-0.5%
RDU Totals:	110,611.8	113,252.5	113,462.6	113,462.6	114,257.9	795.3	0.7%
Knik Arm Bridge/Toll Authority							
Knik Arm Bridge/Toll Authority	1,116.0	1,417.7	1,417.7	1,417.7	1,795.3	377.6	26.6%
					D -	looped December 4	4th 0040
			Y2014 Governor		Re	leased December 1	
12/14/12 11:37 AM		Department of	Transportation/Pul	olic Facilities			Page 1

Component Summary All Funds Department of Transportation/Public Facilities

Results Delivery Unit/ Component	FY2012 Actuals	FY2013 Conference Committee	FY2013 Authorized	FY2013 Management Plan	FY2014 Governor	FY2013 Managem FY2014	ent Plan v 4 Governo
RDU Totals:	1,116.0	1,417.7	1,417.7	1,417.7	1,795.3	377.6	26.6%
State Equipment Fleet							
State Equipment Fleet	32,288.1	32,380.7	32,380.7	32,380.7	32,610.2	229.5	0.7%
RDU Totals:	32,288.1	32,380.7	32,380.7	32,380.7	32,610.2	229.5	0.7%
Statewide Facility Maintenance and							
Operations							
Central Region Facilities	9,560.2	9,049.7	9,049.7	9,075.7	9,623.7	548.0	6.0%
Northern Region Facilities	15,788.2	14,234.5	14,234.5	14,261.1	14,861.6	600.5	4.2%
Southeast Region Facilities	1,680.4	1,512.1	1,512.1	1,512.1	1,584.1	72.0	4.8%
RDU Totals:	27,028.8	24,796.3	24,796.3	24,848.9	26,069.4	1,220.5	4.9%
Traffic Signal Management							
Traffic Signal Management	1,705.2	1,705.2	1,705.2	1,705.2	1,846.2	141.0	8.3%
RDU Totals:	1,705.2	1,705.2	1,705.2	1,705.2	1,846.2	141.0	8.3%
Highways and Aviation							
Central Highways and Aviation	60,232.7	57,790.5	57,790.5	57,764.5	61,223.6	3,459.1	6.0%
Northern Highways & Aviation	74,572.5	74,369.7	74,463.4	74,436.8	76,341.1	1,904.3	2.6%
Southeast Highways & Aviation	17,503.4	17,339.9	17,341.9	17,341.9	17,691.3	349.4	2.0%
Whittier Access and Tunnel	4,734.7	4,754.8	4,754.8	4,754.8	4,754.8	0.0	0.0%
RDU Totals:	157,043.3	154,254.9	154,350.6	154,298.0	160,010.8	5,712.8	3.7%
International Airport Systems Office	- ,	-,	- ,	-,	,	-, -	
International Airport Systems	0.0	0.0	0.0	0.0	1,309.3	1,309.3	100.0%
RDU Totals:	0.0	0.0	0.0	0.0	1,309.3	1,309.3	100.0%
Ted Stevens Anchorage International					-,	-,	
Airport							
AIA Administration	7,790.3	8,044.3	8,044.3	8,044.3	8,018.6	-25.7	-0.3%
AIA Facilities	20,376.6	21,900.7	21,900.7	21,900.7	21,885.5	-15.2	-0.1%
AIA Field & Equipment Maint	15.964.2	15.044.4	15.044.4	15.044.4	17.677.0	2,632.6	17.5%
AIA Operations	4.507.0	5.651.8	5.651.8	5.651.8	5.652.0	0.2	0.0%
AIA Safety	8,989.6	11,662.5	11,662.5	11,662.5	11,967.3	304.8	2.6%
RDU Totals:	57,627.7	62,303.7	62,303.7	62,303.7	65,200.4	2,896.7	4.6%
Fairbanks International Airport	,	,	,	,	,	_,	
FIA Administration	1,453.7	1.811.4	1,811.4	2,307.1	2,368.1	61.0	2.6%
FIA Facilities	3,914.5	3,655.3	3,655.3	3,792.2	4,255.4	463.2	12.2%
FIA Field & Equipment Maint	3,742.7	3,821.4	3,821.4	3,825.9	4,159.6	333.7	8.7%
FIA Operations	1,091.2	1,333.0	1,333.0	780.9	813.2	32.3	4.19
FIA Safety	4,229.8	4,571.1	4,571.1	4,486.1	4,413.1	-73.0	-1.6%
RDU Totals:	14,431.9	15,192.2	15,192.2	15,192.2	16,009.4	817.2	5.4%
Marine Highway System	,	,		,		••••=	••••
Marine Vessel Operations	112,183.4	114,614.9	114.614.9	114,614.9	115.592.5	977.6	0.9%
Marine Vessel Fuel	38,083.6	30,312.6	30,312.6	30,312.6	30,312.6	0.0	0.0%
Marine Engineering	3,034.7	3,574.0	3,574.0	3,639.9	3,695.4	55.5	1.5%
Overhaul	1,633.3	1,647.8	1,647.8	1,647.8	1,647.8	0.0	0.0%
Reservations and Marketing	2,480.3	3,005.6	3,005.6	2,862.6	2,862.6	0.0	0.0%
Marine Shore Operations	8,176.9	7,964.2	7,964.2	7,964.2	7,964.2	0.0	0.0%
Vessel Operations Management	4,451.4	4,481.3	4,481.3	4,558.4	4,660.4	102.0	2.2%
RDU Totals:	170,043.6	165,600.4	165,600.4	165,600.4	166,735.5	1,135.1	0.7%
	170,043.0	105,000.4	105,000.4	105,000.4	100,733.3	1,155.1	0.7 /

	FY2014 Governor	Released December 14th, 2012
12/14/12 11:37 AM	Department of Transportation/Public Facilities	Page 15

Component Summary All Funds Department of Transportation/Public Facilities

Results Delivery Unit/ Component	FY2012 Actuals	FY2013 Conference Committee	FY2013 Authorized	FY2013 Management Plan	FY2014 Governor	FY2013 Manageme FY2014	ent Plan vs Governor
Unrestricted Gen (UGF):	295,185.8	281,455.0	281,760.8	281,760.8	290,379.5	8,618.7	3.1%
Designated Gen (DGF):	65,961.4	69,053.3	69,053.3	69,053.3	69,011.9	-41.4	-0.1%
Other Funds:	254,650.2	266,834.3	266,834.3	266,834.3	272,422.8	5,588.5	2.1%
Federal Funds:	1,698.8	3,827.7	3,827.7	3,827.7	3,844.6	16.9	0.4%
Total Funds:	617,496.2	621,170.3	621,476.1	621,476.1	635,658.8	14,182.7	2.3%
Permanent Full Time:	3,221	3,172	3,173	3,185	3,186	1	0.0%
Permanent Part Time:	418	409	409	405	404	-1	-0.2%
Non Permanent:	224	227	227	227	227	0	0.0%
Total Positions:	3,863	3,808	3,809	3,817	3,817	0	0.0%

	FY2014 Governor	Released December 14th, 2012
12/14/12 11:37 AM	Department of Transportation/Public Facilities	Page 16

Master Revenue Account	Sub Revenue Account	Component	Total
Department of Transportation/Public Faci	lities Totals:		4,718.2
51015 Interagency Receipts	51015 Interagency Receipts	Not Specified	60.6
51015 Interagency Receipts	51015 Interagency Receipts	Statewide	445.0
51015 Interagency Receipts	59015 Offce Of The Governr	Elections	10.4
51015 Interagency Receipts	59020 Administration	Enterprise Technology Services	40.0
	59020 Administration	Facilities	585.0
51015 Interagency Receipts			
51015 Interagency Receipts	59020 Administration	General Srvcs Facilities Maint.	31.5
51015 Interagency Receipts	59040 Revenue	AK Gas Pipeline Corp	650.1
51015 Interagency Receipts	59060 Health & Social Svcs	Behavioral Health Grants	92.0
51015 Interagency Receipts	59060 Health & Social Svcs	Facilities Maintenance	218.1
51015 Interagency Receipts	59060 Health & Social Svcs	Front Line Social Workers	9.0
51015 Interagency Receipts	59060 Health & Social Svcs	Nursing	100.0
51015 Interagency Receipts	59060 Health & Social Svcs	Residential Child Care	48.0
51015 Interagency Receipts	59070 Labor	Leasing	44.3
51015 Interagency Receipts	59080 Commrc & Economc Dev	ABC Board	37.2
51015 Interagency Receipts	59080 Commrc & Economc Dev	AK Aerospace Corp	14.7
51015 Interagency Receipts	59090 Military & Vet Affrs	Army Guard Facilities Maint.	138.0
51015 Interagency Receipts	59090 Military & Vet Affrs	Homeland Security & Emerg Mgt	3.8
	•	DNR Facilities Rent/Chargeback	190.0
51015 Interagency Receipts	59100 Natural Resources		
51015 Interagency Receipts	59100 Natural Resources	Fire Suppression Activity	0.1
51015 Interagency Receipts	59100 Natural Resources	Fire Suppression Preparedness	25.0
51015 Interagency Receipts	59100 Natural Resources	N. Latitude Plant Material Ctr	0.1
51015 Interagency Receipts	59100 Natural Resources	Parks & Recreation Access	6.5
51015 Interagency Receipts	59100 Natural Resources	Recorder's Office/UCC	2.0
51015 Interagency Receipts	59110 Fish & Game	Administrative Services	7.5
51015 Interagency Receipts	59110 Fish & Game	AYK Region Fisheries Mgmt.	0.3
51015 Interagency Receipts	59110 Fish & Game	F&G State Facilities Rent	1.6
51015 Interagency Receipts	59110 Fish & Game	Hunter Ed Public Shooting Ranges	25.0
51015 Interagency Receipts	59110 Fish & Game	Sport Fisheries	7.1
51015 Interagency Receipts	59110 Fish & Game	State Facilities Maintenance	100.9
	59110 Fish & Game		5.0
51015 Interagency Receipts		Westward Region Fisheries Mgmt.	
51015 Interagency Receipts	59110 Fish & Game	Wildlife Conservation	20.0
51015 Interagency Receipts	59120 Public Safety	Administrative Services	84.0
51015 Interagency Receipts	59120 Public Safety	Alaska Wildlife Troopers	24.8
51015 Interagency Receipts	59120 Public Safety	AST Detachments	60.5
51015 Interagency Receipts	59120 Public Safety	Department-wide	0.1
51015 Interagency Receipts	59120 Public Safety	Rural Trooper Housing	95.5
51015 Interagency Receipts	59180 Environmental Consvn	Department-wide	11.2
51015 Interagency Receipts	59250 Dotpf Op, Tpb,& Othr	AIA Administration	35.4
51015 Interagency Receipts	59250 Dotpf Op, Tpb,& Othr	Central Highways and Aviation	30.0
51015 Interagency Receipts	59250 Dotpf Op, Tpb,& Othr	Contracting and Appeals	27.4
51015 Interagency Receipts	59250 Dotpf Op, Tpb,& Othr	Northern Highways & Aviation	100.0
51015 Interagency Receipts	59250 Dotpf Op, Tpb,& Othr	Northern Region Facilities	75.0
51015 Interagency Receipts	59250 Dotpf Op, Tpb,& Othr	Southeast Highways & Aviation	40.1
51015 Interagency Receipts	59250 Dotpf Op, Tpb,& Othr	Southeast Region Construction	0.2
51015 Interagency Receipts	59250 Dotpf Op, Tpb,& Othr	State Equipment Fleet	30.0
51015 Interagency Receipts	59250 Dotpf Op, Tpb,& Othr	Statewide Aviation	10.0
51015 Interagency Receipts	59250 Dotpf Op, Tpb,& Othr	SW Design & Engineering Svcs	8.7
51015 Interagency Receipts	59250 Dotpf Op, Tpb,& Othr	Whittier Access and Tunnel	150.0
51015 Interagency Receipts	59310 Legislative Affairs	Department-wide	106.5
51015 Interagency Receipts	59410 Alaska Court System	Administration and Support	910.0
RDU: Administration and Support (333)		Administration and Capport	67.0
51015 Interagency Receipts	51015 Interagency Receipts	Not Specified	41.6
51015 Interagency Receipts	59250 Dotpf Op, Tpb,& Othr	AIA Administration	25.4
Component: Contracting and Appeals			41.6
51015 Interagency Receipts	51015 Interagency Receipts	Not Specified	41.6
Component: Equal Employment and C			25.4
51015 Interagency Receipts	59250 Dotpf Op, Tpb,& Othr	AIA Administration	25.4
RDU: Regional Support Services (366)			0.3
51015 Interagency Receipts	59250 Dotpf Op, Tpb,& Othr	Southeast Highways & Aviation	0.1
51015 Interagency Receipts	59250 Dotpf Op, Tpb,& Othr	Southeast Region Construction	0.2
Component: Southeast Region Suppo			0.3
51015 Interagency Receipts	59250 Dotpf Op, Tpb,& Othr	Southeast Highways & Aviation	0.0

	FY2014 Governor	Released December 14th, 2012
12/14/12 11:37 AM	Department of Transportation/Public Facilities	Page 17

Master Revenue Account	Sub Revenue Account	Component	Total
51015 Interagency Receipts	59250 Dotpf Op, Tpb,& Othr	Southeast Region Construction	0.2
RDU: Aviation (532)		-	251.7
51015 Interagency Receipts	51015 Interagency Receipts	Not Specified	19.0
51015 Interagency Receipts	59080 Commrc & Economc Dev	AK Aerospace Corp	14.7
51015 Interagency Receipts	59090 Military & Vet Affrs	Army Guard Facilities Maint.	138.0
51015 Interagency Receipts	59090 Military & Vet Affrs	Homeland Security & Emerg Mgt	3.8
51015 Interagency Receipts	59100 Natural Resources	Fire Suppression Preparedness	25.0
51015 Interagency Receipts	59110 Fish & Game	AYK Region Fisheries Mgmt.	0.3
51015 Interagency Receipts	59110 Fish & Game	F&G State Facilities Rent	1.6
51015 Interagency Receipts	59110 Fish & Game	Sport Fisheries	7.1
51015 Interagency Receipts	59110 Fish & Game	Westward Region Fisheries Mgmt.	5.0
51015 Interagency Receipts	59120 Public Safety	Alaska Wildlife Troopers	18.3
51015 Interagency Receipts	59120 Public Safety	AST Detachments	13.5
51015 Interagency Receipts	59120 Public Safety	Rural Trooper Housing	5.4
Component: Statewide Aviation (1811)			251.7
51015 Interagency Receipts	51015 Interagency Receipts	Not Specified	19.0
51015 Interagency Receipts	59080 Commrc & Economc Dev	AK Aerospace Corp	14.7
51015 Interagency Receipts	59090 Military & Vet Affrs	Army Guard Facilities Maint.	138.0
51015 Interagency Receipts	59090 Military & Vet Affrs	Homeland Security & Emerg Mgt	3.8
51015 Interagency Receipts	59100 Natural Resources	Fire Suppression Preparedness	25.0
51015 Interagency Receipts	59110 Fish & Game	AYK Region Fisheries Mgmt.	0.3
51015 Interagency Receipts	59110 Fish & Game	F&G State Facilities Rent	1.6
51015 Interagency Receipts	59110 Fish & Game	Sport Fisheries	7.1
51015 Interagency Receipts	59110 Fish & Game	Westward Region Fisheries Mgmt.	5.0
51015 Interagency Receipts	59120 Public Safety	Alaska Wildlife Troopers	18.3
51015 Interagency Receipts	59120 Public Safety	AST Detachments	13.5
51015 Interagency Receipts	59120 Public Safety	Rural Trooper Housing	5.4
RDU: Measurement Standards & Comm		·····	15.0
Vehicle Enforcement (335) 51015 Interagency Receipts	59120 Public Safety	AST Detachments	15.0
Component: Measurement Standards & C			15.0
51015 Interagency Receipts	59120 Public Safety	AST Detachments	15.0
RDU: Design and Construction (526)			949.7
51015 Interagency Receipts	51015 Interagency Receipts	Statewide	113.5
51015 Interagency Receipts	59040 Revenue	AK Gas Pipeline Corp	650.1
51015 Interagency Receipts	59250 Dotpf Op, Tpb,& Othr	AIA Administration	10.0
51015 Interagency Receipts	59250 Dotpf Op, Tpb,& Othr	Central Highways and Aviation	30.0
51015 Interagency Receipts	59250 Dotpf Op, Tpb,& Othr	Contracting and Appeals	27.4
51015 Interagency Receipts	59250 Dotpf Op, Tpb,& Othr	Northern Highways & Aviation	60.0
51015 Interagency Receipts	59250 Dotpf Op, Tpb,& Othr	Southeast Highways & Aviation	40.0
51015 Interagency Receipts	59250 Dotpf Op, Tpb,& Othr	Statewide Aviation	10.0
51015 Interagency Receipts	59250 Dotpf Op, Tpb,& Othr	SW Design & Engineering Svcs	8.7
Component: Statewide Public Facilities (2		SW Design & Engineering Svcs	27.4
51015 Interagency Receipts	59250 Dotpf Op, Tpb,& Othr	Contracting and Appeals	27.4 27.4
Component: Statewide Design and Engine		Contracting and Appeals	650.1
	59040 Revenue	AK Gas Dipolino Corp	650.1
51015 Interagency Receipts		AK Gas Pipeline Corp	
Component: Central Design and Engineer	F1015 Intergency Descipts	Statewide	36.4
51015 Interagency Receipts	51015 Interagency Receipts	Statewide	21.4
51015 Interagency Receipts	59250 Dotpf Op, Tpb,& Othr	Central Highways and Aviation	15.0
Component: Northern Design and Engine	J	Obstantials	151.5
51015 Interagency Receipts	51015 Interagency Receipts	Statewide	81.5
51015 Interagency Receipts	59250 Dotpf Op, Tpb,& Othr	Northern Highways & Aviation	60.0
51015 Interagency Receipts	59250 Dotpf Op, Tpb,& Othr	Statewide Aviation	10.0
Component: Southeast Design and Engin			40.0
51015 Interagency Receipts	59250 Dotpf Op, Tpb,& Othr	Southeast Highways & Aviation	40.0
Component: Central Region Construction			44.3
51015 Interagency Receipts	51015 Interagency Receipts	Statewide	10.6
51015 Interagency Receipts	59250 Dotpf Op, Tpb,& Othr	AIA Administration	10.0
51015 Interagency Receipts	59250 Dotpf Op, Tpb,& Othr	Central Highways and Aviation	15.0
51015 Interagency Receipts	59250 Dotpf Op, Tpb,& Othr	SW Design & Engineering Svcs	8.7
RDU: Statewide Facility Maintenance and Operations (186)			2,993.3
51015 Interagency Receipts	51015 Interagency Receipts	Statewide	155.3
		Statewide	155.5

	FY2014 Governor	Released December 14th, 2012
12/14/12 11:37 AM	Department of Transportation/Public Facilities	Page 18

Master Revenue Account Sub Revenue Ac	count Component Total
51015 Interagency Receipts 59015 Offce Of T	e Governr Elections 10.4
51015 Interagency Receipts 59020 Administra	
51015 Interagency Receipts 59020 Administra	
51015 Interagency Receipts 59020 Administra	
51015 Interagency Receipts 59060 Health & S	
51015 Interagency Receipts 59060 Health & S	
51015 Interagency Receipts 59060 Health & S	
51015 Interagency Receipts 59060 Health & S	
51015 Interagency Receipts 59060 Health & S	0
51015 Interagency Receipts 59070 Labor	Leasing 44.3
51015 Interagency Receipts 59080 Commrc 8	6
51015 Interagency Receipts 59100 Natural Re	
51015 Interagency Receipts 59100 Natural Re	0
51015 Interagency Receipts 59100 Natural Re	
51015 Interagency Receipts 59100 Natural Re	
51015 Interagency Receipts 59100 Natural Re	
51015 Interagency Receipts 59110 Fish & Ga	
51015 Interagency Receipts 59110 Fish & Ga	8 8
51015 Interagency Receipts 59110 Fish & Ga	
51015 Interagency Receipts 59110 Fish & Ga	
51015 Interagency Receipts 59120 Public Saf	
51015 Interagency Receipts 59120 Public Saf	ty Alaska Wildlife Troopers 6.5
51015 Interagency Receipts 59120 Public Saf	ty AST Detachments 32.0
51015 Interagency Receipts 59120 Public Saf	
51015 Interagency Receipts 59120 Public Saf	ky Rural Trooper Housing 90.1
51015 Interagency Receipts 59180 Environme	
51015 Interagency Receipts 59250 Dotpf Op,	pb,& Othr Northern Highways & Aviation 40.0
51015 Interagency Receipts 59310 Legislative	
51015 Interagency Receipts 59410 Alaska Co	
Component: Central Region Facilities (566)	725.6
51015 Interagency Receipts 51015 Interagence	
51015 Interagency Receipts 59020 Administra	1
51015 Interagency Receipts 59060 Health & S	
51015 Interagency Receipts 59070 Labor	Leasing 44.3
51015 Interagency Receipts 59080 Commrc 8	6
0 1	
0 1	
0 7 1	
51015 Interagency Receipts 59110 Fish & Ga	
51015 Interagency Receipts 59120 Public Saf	
51015 Interagency Receipts 59120 Public Saf	
51015 Interagency Receipts 59120 Public Saf	
51015 Interagency Receipts 59180 Environme	
51015 Interagency Receipts 59310 Legislative	
Component: Northern Region Facilities (2069)	2,247.9
51015 Interagency Receipts 51015 Interagence	
51015 Interagency Receipts 59015 Offce Of T	
51015 Interagency Receipts 59020 Administra	
51015 Interagency Receipts 59020 Administra	
51015 Interagency Receipts 59060 Health & S	cial Svcs Behavioral Health Grants 92.0
51015 Interagency Receipts 59060 Health & S	cial Svcs Front Line Social Workers 9.0
51015 Interagency Receipts 59060 Health & S	
51015 Interagency Receipts 59060 Health & S	8
51015 Interagency Receipts 59100 Natural Re	
51015 Interagency Receipts 59100 Natural Re	0
51015 Interagency Receipts 59100 Natural Re	
51015 Interagency Receipts 59110 Fish & Ga	
51015 Interagency Receipts 59110 Fish & Ga 51015 Interagency Receipts 59110 Fish & Ga	e Hunter Ed Public Shooting Ranges 25.0
51015 Interagency Receipts 59110 Fish & Ga	
51015 Interagency Receipts59110 Fish & Ga51015 Interagency Receipts59110 Fish & Ga	e Wildlife Conservation 20.0
51015 Interagency Receipts59110 Fish & Ga51015 Interagency Receipts59110 Fish & Ga51015 Interagency Receipts59120 Public Saf	e Wildlife Conservation 20.0 ty Alaska Wildlife Troopers 6.5
51015 Interagency Receipts59110 Fish & Ga51015 Interagency Receipts59110 Fish & Ga51015 Interagency Receipts59120 Public Saf51015 Interagency Receipts59120 Public Saf51015 Interagency Receipts59120 Public Saf	weWildlife Conservation20.0tyAlaska Wildlife Troopers6.5tyAST Detachments32.0
51015 Interagency Receipts59110 Fish & Ga51015 Interagency Receipts59110 Fish & Ga51015 Interagency Receipts59120 Public Saf51015 Interagency Receipts59120 Public Saf	weWildlife Conservation20.0tyAlaska Wildlife Troopers6.5tyAST Detachments32.0tyRural Trooper Housing90.0
51015 Interagency Receipts59110 Fish & Ga51015 Interagency Receipts59110 Fish & Ga51015 Interagency Receipts59120 Public Saf51015 Interagency Receipts59120 Public Saf51015 Interagency Receipts59120 Public Saf	eWildlife Conservation20.0tyAlaska Wildlife Troopers6.5tyAST Detachments32.0tyRural Trooper Housing90.0pb,& OthrNorthern Highways & Aviation40.0

	FY2014 Governor	Released December 14th, 2012
<u>12/14/12 11:37 AM</u>	Department of Transportation/Public Facilities	Page 19

Master Revenue Account	Sub Revenue Account	Component	Total
Component: Southeast Region Facili	ties (604)		19.8
51015 Interagency Receipts	51015 Interagency Receipts	Statewide	19.8
RDU: Highways and Aviation (408)			441.2
51015 Interagency Receipts	51015 Interagency Receipts	Statewide	176.2
51015 Interagency Receipts	59020 Administration	Enterprise Technology Services	10.0
51015 Interagency Receipts	59250 Dotpf Op, Tpb,& Othr	Northern Region Facilities	75.0
51015 Interagency Receipts	59250 Dotpf Op, Tpb,& Othr	State Equipment Fleet	30.0
51015 Interagency Receipts	59250 Dotpf Op, Tpb,& Othr	Whittier Access and Tunnel	150.0
Component: Central Region Highway	s and Aviation (564)		226.7
51015 Interagency Receipts	51015 Interagency Receipts	Statewide	76.7
51015 Interagency Receipts	59250 Dotpf Op, Tpb,& Othr	Whittier Access and Tunnel	150.0
Component: Northern Region Highwa	ays and Aviation (2068)		149.6
51015 Interagency Receipts	51015 Interagency Receipts	Statewide	64.6
51015 Interagency Receipts	59020 Administration	Enterprise Technology Services	10.0
51015 Interagency Receipts	59250 Dotpf Op, Tpb,& Othr	Northern Region Facilities	75.0
Component: Southeast Region Highv	vays and Aviation (603)	5	64.9
51015 Interagency Receipts	51015 Interagency Receipts	Statewide	34.9
51015 Interagency Receipts	59250 Dotpf Op, Ťpb,& Othr	State Equipment Fleet	30.0

	FY2014 Governor	Released December 14th, 2012
12/14/12 11:37 AM	Department of Transportation/Public Facilities	Page 20