# State of Alaska FY2021 Governor's Operating Budget

Department of Environmental Conservation Spill Prevention and Response RDU/Component Budget Summary

# **RDU/Component: Spill Prevention and Response**

## **Contribution to Department's Mission**

Reduce unlawful oil and hazardous substance contamination in the environment.

### Results

(Additional performance information is available on the web at https://omb.alaska.gov/results.)

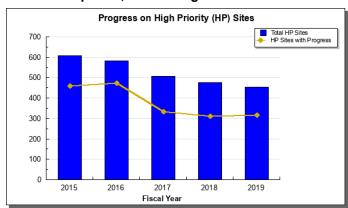
### **Core Services**

- Protect public health and the environment by identifying, overseeing, and conducting the cleanup, redevelopment, and management of contaminated sites in Alaska.
- Protect public safety, public health, and the environment and ensure that producers, transporters, and distributors
  of crude oil and refined oil products prevent oil spills, and are fully prepared materially and financially to clean up
  spills.
- Manage the Oil and Hazardous Substance Release Prevention and Response Fund as a viable, long-term funding source for the state's core spill prevention and response initiatives and provide administrative support services to the Divisions programs.

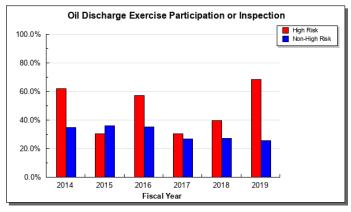
## Measures by Core Service

(Additional performance information is available on the web at https://omb.alaska.gov/results.)

1. Protect public health and the environment by identifying, overseeing, and conducting the cleanup, redevelopment, and management of contaminated sites in Alaska.



2. Protect public safety, public health, and the environment and ensure that producers, transporters, and distributors of crude oil and refined oil products prevent oil spills, and are fully prepared materially and financially to clean up spills.



3. Manage the Oil and Hazardous Substance Release Prevention and Response Fund as a viable, long-term funding source for the state's core spill prevention and response initiatives and provide administrative support services to the Divisions programs.

## **Major Component Accomplishments in 2019**

The Division of Spill Prevention and Response continued responding to per- and polyfluoroalkyl substances (PFAS) contamination at sites statewide. Staff prioritized at-risk drinking water wells, required responsible parties to conduct drinking water sampling, and ensured responsible parties provided alternative drinking water to people whose well water was contaminated. Over 400 wells to-date have been determined to contain PFAS above health-based action levels, affecting several thousand people. These Alaskans now have an alternative drinking water source because of the division's proactive investigation and response.

The division issued a cleanup complete determination for the Wrangell Junkyard contaminated site cleanup project, marking the conclusion of the State's effort to address nearly two decades of contamination-related risks. Significant lead contamination was present and had impacted adjacent properties, along with the nearby intertidal area. Approximately 30,000 tons of contaminated soil and waste were removed and shipped to out-of-state disposal facilities. The property is now ready for beneficial reuse by the City and Borough of Wrangell.

Division staff worked with the Cook Inlet Regional Citizens Advisory Council (CIRCAC) to complete an inventory of Cook Inlet's operating pipelines, along with risk mitigation measures provided by experts. These measures will be part of a final report, slated for release in spring 2020.

The division worked with federal partners to deliver a revised statewide coordinated government response planning structure within the Alaska Regional Response Plan and four Area Response Plans. The new structure contains ten geographic zones which include specific needs to support state goals for response readiness. The Arctic & Western Alaska Area Plan is the most thoroughly developed, and the Prince William Sound, Southeast, and Interior Alaska Area Plans will be updated by each newly formed Area Committee in coming years. Alaska government planning is now aligned with the National Contingency Plan and National Response Framework.

## **Key Component Challenges**

The balance of the Prevention Account of the Oil and Hazardous Substance Release Prevention and Response Fund has been declining for more than a decade. In 2015, a new surcharge was enacted on refined fuel to help prolong the Prevention Account, however, unanticipated exemptions for municipalities and electric co-ops resulted in as much as \$1 million less in annual revenue collections than had been projected. Current projections suggest the Prevention Account, which is the primary fund source for the Division of Spill Prevention and Response, could face a shortfall as early as FY2024.

Staff turnover continues to impact the division's core functions. Factors contributing to staff turnover include less competitive pay and benefits when compared to similar jobs in the private sector and budget stability concerns.

Responding to PFAS contamination is a continuing challenge and a high-profile public health concern. PFAS are a class of over 5,000 man-made chemicals. Existing data indicates that PFAS is persistent, bioaccumulative, and toxic. National and international concerns have resulted in numerous on-going studies to evaluate PFAS toxicity and to develop remediation, treatment, and analytical methods as well as regulatory standards, policies and guidance. The division is working to identify and respond to PFAS contamination in Alaska. The lack of national PFAS standards to date has made decision-making challenging and controversial, which in turn creates a high level of public concern.

# Significant Changes in Results to be Delivered in FY2021

The department launched a public scoping effort to review oil discharge prevention and contingency plan statutes regulations. The scoping will be completed in FY2020, and any regulation changes that reduce regulatory burden, provide clarification, improve spill prevention and response, or are more efficient without compromising oil spill

FY2021 Governor

### **Component — Spill Prevention and Response**

prevention, response readiness, or response capability may be formally proposed in one or more rule-making efforts beginning in FY2021.

Due to the projected decline of the Prevention Account of the Oil and Hazardous Substance Release Prevention and Response Fund, the department will eliminate seven positions within the division of Spill Prevention and Response in FY2021. The impacts of this will primarily affect the Class II facilities unit, a non-regulatory program focused on spill prevention of non-residential, non-crude storage tanks between 1,000 and 420,000 gallons. The department will no longer maintain a statewide inventory of the aboveground storage tank facilities of that size.

The division anticipates completion of revisions to the Prince William Sound and Southeast Area Contingency Plans in coordination and cooperation with our federal partners on the Area Committees, along with industry and public stakeholders. This will represent completion of the initial cycle of updates and revisions to align Alaska government plans to the National Contingency Plan.

## **Statutory and Regulatory Authority**

AS 46.03, AS 46.04, AS 46.08, AS 46.09, 18 AAC 75, 18 AAC 78.

### **Contact Information**

Contact: Denise Koch, Division Director

**Phone:** (907) 465-4040

E-mail: Denise.Koch@alaska.gov

	•		n and Response ces Information	
	<b>Authorized Positions</b>		Personal Services	Costs
	<u>FY2020</u> Management	FY2021		
	Plan	Governor	Annual Salaries	9,849,615
Full-time	135	128	COLA	79,314
Part-time	0	0	Premium Pay	0
Nonpermanent	0	0	Annual Benefits	5,765,011
			Less 5.38% Vacancy Factor	(844,240)
			Lump Sum Premium Pay	10,000
Totals	135	128	Total Personal Services	14,859,700

	Position Clas	sification Sur	nmary		
Job Class Title	Anchorage	Fairbanks	Juneau	Others	Total
Accountant III	0	0	1	0	1
Accountant IV	0	0	1	0	1
Accounting Technician III	0	0	3	0	3
Administrative Officer I	0	0	1	0	1
Admn OPS Mgr I	0	0	1	0	1
Analyst/Programmer III	0	0	1	0	1
Analyst/Programmer IV	0	0	2	0	2
Analyst/Programmer V	0	0	1	0	1
Division Director - Px	0	0	1	0	1
Engineer II, Dec	2	0	0	0	2
Env Prgm Mgr I	5	4	2	0	11
Env Prgm Mgr II	2	0	1	0	3
Env Prgm Mgriii	2	0	0	0	2
Env Prgm Spc II	5	3	0	0	8
Env Prgm Spc IV	13	6	2	2	23
Env Prgm Spciii	23	13	11	6	53
Env Prgm Spec I	1	2	1	0	4
Env Prgm Tech	1	1	0	0	2
Office Assistant II	2	1	0	0	3
Office Assistant III	0	1	1	0	2
Program Coordinator I	1	0	0	0	1
Stock & Parts Services III	1	0	0	0	1
Tech Eng/Archii	1	0	0	0	1
Totals	59	31	30	8	128

# Component Detail All Funds Department of Environmental Conservation

**Component:** Spill Prevention and Response (3094) **RDU:** Spill Prevention and Response (208) Non-Formula Component

	FY2019 Actuals	FY2020 Conference Committee	FY2020 Authorized	FY2020 Management Plan	FY2021 Governor	FY2020 Manageme	ent Plan vs 1 Governor
71000 Personal Services	14,599.3	15,660.1	15,660.1	15,202.2	14,859.7	-342.5	-2.3%
72000 Travel	357.1	329.5	329.5	329.5	329.5	0.0	0.0%
73000 Services	3,019.9	4,030.9	4,030.9	4,488.8	4,299.9	-188.9	-4.2%
74000 Commodities	123.4	117.2	117.2	117.2	117.2	0.0	0.0%
75000 Capital Outlay	7.4	0.0	0.0	0.0	0.0	0.0	0.0%
77000 Grants, Benefits	0.0	0.0	0.0	0.0	0.0	0.0	0.0%
78000 Miscellaneous	0.0	0.0	0.0	0.0	0.0	0.0	0.0%
Totals	18,107.1	20,137.7	20,137.7	20,137.7	19,606.3	-531.4	-2.6%
Fund Sources:							
1002 Fed Rcpts (Fed)	3,977.4	5,090.1	5,090.1	5,090.1	4,733.9	-356.2	-7.0%
1007 I/A Rcpts (Other)	311.3	414.1	414.1	414.1	416.5	2.4	0.6%
1052 Oil/Haz Fd (DGF)	13,306.2	14,120.1	14,120.1	14,120.1	13,561.9	-558.2	-4.0%
1055 IA/OIL HAZ (Other)	237.8	0.0	0.0	0.0	377.8	377.8	100.0%
1061 CIP Rcpts (Other)	16.3	69.2	69.2	69.2	69.2	0.0	0.0%
1166 Vessel Com (Other)	258.1	444.2	444.2	444.2	447.0	2.8	0.6%
Unrestricted General (UGF)	0.0	0.0	0.0	0.0	0.0	0.0	0.0%
Designated General (DGF)	13,306.2	14,120.1	14,120.1	14,120.1	13,561.9	-558.2	-4.0%
Other Funds	823.5	927.5	927.5	927.5	1,310.5	383.0	41.3%
Federal Funds	3,977.4	5,090.1	5,090.1	5,090.1	4,733.9	-356.2	-7.0%
Positions:							
Permanent Full Time	135	135	135	135	128	-7	-5.2%
Permanent Part Time	0	0	0	0	0	0	0.0%
Non Permanent	0	0	0	0	0	0	0.0%

FY2021 Governor Department of Environmental Conservation

# <u>Change Record Detail - Multiple Scenarios with Descriptions</u> Department of Environmental Conservation

**Component:** Spill Prevention and Response (3094) **RDU:** Spill Prevention and Response (208)

Scenario/Change	Trans	Totals	Personal	Travel	Services	Commodities	Capital Outlay	Grants, Benefits	Miscellaneous	Po PFT	sitions PPT	NP
Record Title	Туре	******	Services	=>/2222		= =>(0)			******	haladah		
		*****	****** Changes F	rom FY2020 Co	onference Con	nmittee To FY20	020 Authorized	******	******	***		
FY2020 Conference	Committee ConfCom	20,137.7	15,660.1	329.5	4,030.9	117.2	0.0	0.0	0.0	135	0	0
1002 Fed Rcpts	5.09		13,000.1	329.5	4,030.9	117.2	0.0	0.0	0.0	133	U	U
1002 Fed Repts	,	14.1										
1052 Oil/Haz Fd	14,12											
1061 CIP Rcpts	,	69.2										
1166 Vessel Com		44.2										
	Subtotal	20,137.7	15,660.1	329.5	4,030.9	117.2	0.0	0.0	0.0	135	0	0
	*******	******	********* Changes	s From FY2020	Authorized To	FY2020 Manag	gement Plan *	******	******	•		
Align Authority with	Anticipated Exp	oenditures 0.0	-457.9	0.0	457.9	0.0	0.0	0.0	0.0	0	0	0
				0.0	457.9	0.0	0.0	0.0	0.0	U	U	U
Transfer authority for expenditures.			ticipated services co	sts. The remaining	g personal servic	es authority is suffi	icient to cover ant	icipated				
				sts. The remaining	g personal servic	es authority is suffi	icient to cover ant	icipated 0.0	0.0	135	0	0
expenditures.	Subtotal	20,137.7	ticipated services co	329.5	4,488.8		0.0	•		135	0	0
	Subtotal  ***********************************	20,137.7	ticipated services co	329.5 es From FY2020	4,488.8 ) Management	117.2 Plan To FY202	0.0 21 Governor **	0.0	*******		-	
expenditures.  FY2021 Salary and H	Subtotal  ***********************************	20,137.7  20,137.7  20,137.7  20,137.7	ticipated services co	329.5	4,488.8	117.2	0.0	0.0		<b>135</b>	<b>0</b>	
expenditures.  FY2021 Salary and H 1002 Fed Rcpts	Subtotal  ***********************************	20,137.7  20,137.7  20,137.7  20,137.7  20,137.7  20,137.7  21,137.7	ticipated services co	329.5 es From FY2020	4,488.8 ) Management	117.2 Plan To FY202	0.0 21 Governor **	0.0	*******		-	
FY2021 Salary and H 1002 Fed Rcpts 1007 I/A Rcpts	Subtotal  ***********************************	20,137.7  20,137.7  20,137.7  20,137.7  20,137.7  20,137.7  21,137  21,137  21,137  21,137	ticipated services co	329.5 es From FY2020	4,488.8 ) Management	117.2 Plan To FY202	0.0 21 Governor **	0.0	*******		-	
FY2021 Salary and H  1002 Fed Rcpts 1007 I/A Rcpts 1052 Oil/Haz Fd	Subtotal  ***********************************	20,137.7  ******************  Pincreases  112.7  19.4  2.4  35.3	ticipated services co	329.5 es From FY2020	4,488.8 ) Management	117.2 Plan To FY202	0.0 21 Governor **	0.0	*******		-	
expenditures.  FY2021 Salary and H  1002 Fed Rcpts 1007 I/A Rcpts 1052 Oil/Haz Fd 1055 IA/OIL HAZ	Subtotal  ***********************************	20,137.7  20,137.7  20,137.7  20,137.7  21,12.7  21,12.7  21,14  22,4  35,3  2.8	ticipated services co	329.5 es From FY2020	4,488.8 ) Management	117.2 Plan To FY202	0.0 21 Governor **	0.0	*******		-	
FY2021 Salary and H  1002 Fed Rcpts 1007 I/A Rcpts 1052 Oil/Haz Fd	Subtotal  ***********************************	20,137.7  ******************  Pincreases  112.7  19.4  2.4  35.3	ticipated services co	329.5 es From FY2020	4,488.8 ) Management	117.2 Plan To FY202	0.0 21 Governor **	0.0	*******		-	
FY2021 Salary and H  1002 Fed Rcpts 1007 I/A Rcpts 1052 Oil/Haz Fd 1055 IA/OIL HAZ 1166 Vessel Com	Subtotal  ***********************************	20,137.7  **********  *Increases  112.7  19.4  2.4  35.3  2.8  2.8	ticipated services co	<b>329.5</b> es From FY2020 0.0	<b>4,488.8 9 Management</b> 0.0	117.2 Plan To FY202	0.0 21 Governor **	0.0	*******		-	
FY2021 Salary and H  1002 Fed Rcpts 1007 I/A Rcpts 1052 Oil/Haz Fd 1055 IA/OIL HAZ 1166 Vessel Com	Subtotal  ********************* lealth Insurance SalAdj	20,137.7 20,137.7 2 Increases 112.7 19.4 2.4 35.3 2.8 2.8 2.8 2.8 2.8	15,202.2  ************* Change	<b>329.5</b> es From FY2020 0.0	<b>4,488.8 9 Management</b> 0.0	117.2 Plan To FY202	0.0 21 Governor **	0.0	*******		-	
FY2021 Salary and H  1002 Fed Rcpts 1007 I/A Rcpts 1052 Oil/Haz Fd 1055 IA/OIL HAZ 1166 Vessel Com  FY2021 increase to	Subtotal  ************************* lealth Insurance SalAdj  DLTC Health Insurance  of LTC Health Insurance  Ty Increases: \$8	20,137.7 20,137.7 2 Increases 112.7 19.4 2.4 2.5 2.8 2.8 2.8 urance from \$153	15,202.2  ************* Change	329.5 es From FY2020 0.0 ber per month: \$1	<b>4,488.8 9 Management</b> 0.0	117.2 Plan To FY202	0.0 21 Governor **	0.0	*******		-	
FY2021 Salary and H  1002 Fed Rcpts 1007 I/A Rcpts 1052 Oil/Haz Fd 1055 IA/OIL HAZ 1166 Vessel Com  FY2021 increase to	Subtotal  ***********************************	20,137.7  ********************  * Increases	15,202.2  ************ Change 112.7  0 to \$1555 per mem  30 to \$1555 per mem  Emergency Respor	329.5 es From FY2020 0.0 ber per month: \$1	<b>4,488.8 9 Management</b> 0.0	117.2 Plan To FY202 0.0	0.0 21 Governor ** 0.0	<b>0.0</b> ***********************************	0.0	0	0	
FY2021 Salary and H  1002 Fed Rcpts 1007 I/A Rcpts 1052 Oil/Haz Fd 1055 IA/OIL HAZ 1166 Vessel Com  FY2021 increase to FY2021 GGU Salar FY2021 increase to	Subtotal  *************************** lealth Insurance SalAdj  DLTC Health Insurance SalAdj  GGU Health Insurance Transpare	20,137.7  **********************************	15,202.2 ************ Change 112.7  0 to \$1555 per mem 30 to \$1555 per mem	329.5 es From FY2020 0.0 ber per month: \$1	<b>4,488.8 9 Management</b> 0.0	117.2 Plan To FY202	0.0 21 Governor **	0.0	*******		-	0

FY2021 Governor
Department of Environmental Conservation

Released December 30, 2019 Page 7

# Change Record Detail - Multiple Scenarios with Descriptions Department of Environmental Conservation

**Component:** Spill Prevention and Response (3094) **RDU:** Spill Prevention and Response (208)

Scenario/Change	Trans	Totals	Personal	Travel	Services	Commodities	Capital Outlay	Grants, Benefits	Miscellaneous	Po PFT	sitions PPT	NP
Record Title	Type	. = 12	Services	21/11 2 4				0.0				
		ent. These expenditure ear actuals to more ac			receipts. This ac	dds a portion of po	ersonal services i	n this fund source				
Reduce Authority to A												
4000 5 4 5 4	Dec	-1,019.1	-1,019.1	0.0	0.0	0.0	0.0	0.0	0.0	-7	0	0
1002 Fed Rcpts 1052 Oil/Haz Fd		-375.6 -643.5										
Hazardous Substand crude oil that provide	ce Release es the \$0.04	to align with anticipate Prevention and Respo I per/barrel surcharge, tion Account operating	nse Fund show the f and in part to unanti	fund running in the cipated exemptior	e red as early as l ns to the \$0.0095	FY2024. This is d per/gallon refined	ue in part to decli d fuel surcharge f	ning production of				
facilities are non-res	idential, no The workloa	minated and regulatior n-crude storage tanks d of the other deleted cleanup efforts.	that have a capacity	between 1,000 an	id 420,000 gallon	ıs. This was a non	-regulatory progra	am that focused				
Full-time Environme Full-time Environme Full-time Engineerin Full-time Office Assi	ntal Programental	ted: m Specialist III (18-718 m Specialist III (18-732 m Technician (18-7368 I I, DEC (18-7475), ran 7496), range 10, locate m Specialist II (18-762	(1), range 18, located (1), range 13, located ge 21, located in And (1) and in Anchorage	d in Juneau in Juneau chorage								
		m Specialist I (18-7658										
Align Authority with A			400.0	0.0	400.0	0.0	0.0	0.0	0.0	0	0	0
	LIT	0.0	188.9	0.0	-188.9	0.0	0.0	0.0	0.0	0	0	0
Transfer authority fro	om services	to cover anticipated p	ersonal services cos	ts. The remaining	services authorit	ty is sufficient to c	over anticipated e	expenditures.				
	Totals	19,606.3	14,859.7	329.5	4,299.9	117.2	0.0	0.0	0.0	128	0	0

Line Numbe	er Line Name			FY2019 Actuals	FY2020 Management Plan	FY2021 Governor
2000	Travel			357.1	329.5	329.5
Object	t Class	Servicing Agency	Explanation	FY2019 Actuals	FY2020 Management Plan	FY2021 Governor
			2000 Travel Detail Totals	357.1	329.5	329.5
2000	In-State Employee Travel		Instate Employee Travel (including but not limited to): airfare, surface transportation, lodging, and meals and incidentals.	307.1	271.5	271.5
2002	Out of State Employee Travel		Out of State Employee Travel (including but not limited to): airfare, surface transportation, lodging, and meals and incidentals.	49.5	56.0	56.0
2006	Other Travel Costs		Managed costs included in the departmental cost allocation plan.	0.5	2.0	2.0

Line Numb	er Line Name			FY2019 Actuals	FY2020 Management Plan	FY2021 Governor
3000	Services			3,019.9	4,488.8	4,299.9
Object	t Class	Servicing Agency	Explanation	FY2019 Actuals	FY2020 Management Plan	FY2021 Governor
			3000 Services Detail Totals	3,019.9	4,488.8	4,299.9
3000	Education Services		Education Services (including but not limited to): training and conferences, memberships, and employee tuition.	40.5	55.5	55.5
3001	Financial Services		Financial Services (including but not limited to): accounting, auditing, management consulting, grantee monitoring, bad debt expenses, insurance, penalties, fines, interest, claims, and judgments.	0.0	0.5	0.5
3002	Legal and Judicial Services		Legal and Judicial (including but not limited to): jury fees, attorney fees, hearings, case costs.	1.9	2.0	2.0
3003	Information Technology		Information Technology (including but not limited to): IT training, consulting, equipment leases, and software licenses.	49.5	56.0	56.0
3004	Telecommunications		Telecommunications (including but not limited to): television, long distance, cell phones, and other wireless charges.	23.8	37.0	37.0
3005	Health Services		Health Services (including but not limited to): testing of environmental samples for contaminants.	1.0	1.2	1.2
3006	Delivery Services		Delivery services (including but not limited to): freight, courier, and postage.	3.4	6.5	6.5
3007	Advertising and Promotions		Advertising and Promotions (including but not limited to): public	4.4	4.2	4.2
		Departmei	FY2021 Governor nt of Environmental Conservation	F	Released Decembe	er 30, 2019 Page 10

Object	Class	Servicing Agency	Explanation	FY2019 Actuals	FY2020 Management Plan	FY2021 Governor
			3000 Services Detail Totals	3,019.9	4,488.8	4,299.9
			notices, and community outreach and education.			
3008	Utilities		Utilities (including but not limited to): electricity, water and sewer, disposal, and heating oil.	8.4	7.8	7.8
3009	Structure/Infrastructure/Land		Services for Structures, Infrastructure, & Land (including but not limited to): surveys, appraisals, and inspections.	23.6	17.0	17.0
3010	Equipment/Machinery		Equipment and Machinery (including but not limited to): repairs and maintenance, office furniture and equipment, vehicles, and other.	1.0	6.0	6.0
3011	Other Services		Other Services (including but not limited to): printing and professional services not listed in other categories.	888.5	1,064.8	1,327.1
3011	Other Services		Uncollectible federal authority; the amount of grants fluctuates from year to year.	0.0	999.3	560.7
3011	Other Services		Uncollectible interagency receipt authority; the amount of reimbursable service agreements fluctuates from year to year.	0.0	16.2	18.6
3015	Inter-Agency Conservation/Environmental	EnvCon - Environmental Health (3202)	RSA to the Division of Environmental Health for technical support	9.1	10.0	10.0
3015	Inter-Agency Conservation/Environmental	FishGm - Department-wide	RSA to the Department of Fish & Game for contingency plan review.	57.2	50.0	50.0
3015	Inter-Agency Conservation/Environmental	NatRes - Department-wide	RSA to the Department of Natural Resources for contingency plan review.	0.0	24.0	24.0
3015	Inter-Agency Conservation/Environmental	Trans - Department-wide	RSA to the Department of Transportation for oversight of	9.4	14.0	14.0
		-	1 Governor ronmental Conservation	R	eleased Decembe	er 30, 2019 Page 11

Object	Class	Servicing Agency	Explanation	FY2019 Actuals	FY2020 Management Plan	FY2021 Governor
			3000 Services Detail Totals	3,019.9	4,488.8	4,299.9
			cleanup at the Galena Airport.			
3015	Inter-Agency Conservation/Environmental	Univ - Department-wide	RSA to the University of Alaska-Fairbanks for Amchitka Island Underground Nuclear Test Site technical support.	44.3	24.0	24.0
3017	Inter-Agency Information Technology Non-Telecommunications	Admin - Department-wide	RSA to the Department of Administration for non-telecommunication services.	106.8	110.0	110.0
3018	Inter-Agency Information Technology Telecommunications	Admin - Department-wide	RSA to the Department of Administration for telecommunication services.	62.3	65.0	65.0
3021	Inter-Agency Mail	Admin - Department-wide	RSA to the Department of Administration for mail services.	13.7	15.0	15.0
3022	Inter-Agency Human Resources	Admin - Department-wide	RSA to the Department of Administration for human resources services	288.2	305.0	305.0
3023	Inter-Agency Building Leases	Admin - Department-wide	RSA to the Department of Administration for building leases.	571.5	575.0	575.0
3024	Inter-Agency Legal	Law - Department-wide	RSA to the Department of Law for legal services.	447.2	610.0	610.0
3025	Inter-Agency Auditing	Admin - Department-wide	RSA to the Department of Administration for auditing services.	0.2	0.2	0.2
3026	Inter-Agency Insurance	Admin - Department-wide	RSA to the Department of Administration for insurance services.	20.0	25.0	25.0
3027	Inter-Agency Financial	Admin - Department-wide	RSA to the Department of Administration for financial services.	37.6	40.0	40.0
3028	Inter-Agency Americans with Disabilities Act Compliance	Admin - Department-wide	RSA to the Department of Labor for Americans with Disabilities Act services.	0.9	1.0	1.0
3029	Inter-Agency Education/Training	E&ED - Department-wide	RSA to the Department of Administration for educational and	0.1	0.1	0.1
			FY2021 Governor of Environmental Conservation	Re	eleased Decembe	er 30, 2019 Page 12

Object	t Class	Servicing Agency	Explanation	FY2019 Actuals	FY2020 Management Plan	FY2021 Governor
			3000 Services Detail Totals	3,019.9	4,488.8	4,299.9
			training services.			
3030	Inter-Agency Hearing/Mediation	Admin - Department-wide	RSA to the Department of Administration for hearing and mediation services (including but not limited to): hearing officers and mediators.	14.0	15.5	15.5
3036	Inter-Agency Safety	Admin - Department-wide	Safety Services (including but not limited to): guard hire, background checks, security systems, and fingerprinting.	0.2	0.5	0.5
3037	State Equipment Fleet	Trans - Department-wide	RSA to the Department of Transportation and Public Facilities for State equipment fleet vehicles.	79.5	95.5	95.5
3038	Inter-Agency Management/Consulting	EnvCon - Administrative Services (635)	Managed costs included in the departmental cost allocation plan such as reception, state travel coordination, telecommunications, etc.	211.7	235.0	220.0

Line Numbe	er Line Name			FY2019 Actuals	FY2020 Management Plan	FY2021 Governor
4000	Commodities			123.4	117.2	117.2
Object	Class	Servicing Agency	Explanation	FY2019 Actuals	FY2020 Management Plan	FY2021 Governor
			4000 Commodities Detail Totals	123.4	117.2	117.2
4000	Business		Business Commodities (including but not limited to): books, equipment, and subscriptions.	108.0	90.1	90.1
4002	Household/Institutional		Household and Institution (including but not limited to): food, clothing, uniforms, and cleaning supplies.	4.2	4.5	4.5
4003	Scientific and Medical		Scientific and Medical (including but not limited to): drugs and laboratory supplies.	3.4	1.5	1.5
4004	Safety		Safety (including but not limited to): fire suppression and law enforcement.	1.6	4.0	4.0
4006	Signs and Markers		Signs and markers.	0.0	2.7	2.7
4011	Electrical		Electrical supplies	0.4	0.4	0.4
4014	Bottled Gas		Bottled gas (including but not limited to): acetylene, oxygen, and other welding gases.	0.0	0.1	0.1
4015	Parts and Supplies		Parts and supplies (including but not limited to): nuts, bolts, fasteners, fittings, metal stock, and bench stock.	4.2	6.1	6.1
4019	Small Tools/Minor Equipment		Small tools and minor equipment.	1.6	7.8	7.8

FY2021 Governor
Department of Environmental Conservation

# <u>Line Item Detail (1676)</u> Department of Environmental Conservation Capital Outlay

Line Number Line Name			FY2019 Actuals	FY2020 Management Plan	FY2021 Governor
5000 Capital Outlay			7.4	0.0	0.0
Object Class	Servicing Agency	Explanation	FY2019 Actuals	FY2020 Management Plan	FY2021 Governor
		5000 Capital Outlay Detail Totals	7.4	0.0	0.0
5004 Equipment		Equipment Lease Payments (including but not limited to): communications equipment, information technology, laboratory testing and other equipment.	7.4	0.0	0.0

# Revenue Detail (1681) Department of Environmental Conservation

Revenue Type (OMB Fund Code) Revenue Source	Component	Comment	FY2019 Actuals	FY2020 Management Plan	FY2021 Governor
5002 Fed Rcpts (1002 Fed Rcpts)			3,977.4	5,090.1	4,733.9
5002 Federal General Government - Miscellaneous Grants		Grants from federal agencies including EPA, U.S. Coast Guard, Federal Aviation Administration, and the Department of Defense.	3,367.8	3,445.7	3,549.3
5002 Federal General Government - Miscellaneous Grants		Uncollectible federal authority; the amount of grants fluctuate from year to year. \$375.0 eliminated in FY2021 budget.	0.0	999.3	560.7
5003 Federal - Indirect Recovery		Indirect collected against personal services expended directly on federal grants.	609.6	645.1	623.9
5007 I/A Rcpts (1007 I/A Rcpts)			311.3	414.1	416.5
5301 Inter-Agency Receipts	Admin - Department-wide	RSA from the Department of Administration for regulatory oversight and spill response assistance at the Nome state office building.	19.9	19.5	19.5
5301 Inter-Agency Receipts	Courts - Department-wide	RSA from the Alaska Court System for oversight of cleanup activities.	4.3	0.0	0.0
5301 Inter-Agency Receipts	M&VA - Department-wide	RSA from the Department of Military and Veteran's Affairs for Alaska Army National Guard sites.	10.2	10.4	10.4
5301 Inter-Agency Receipts	NatRes - Department-wide	RSA from the Department of Natural Resources for work on oil and gas projects.	265.4	384.2	386.6
5301 Inter-Agency Receipts	Trans - Department-wide	RSA from the Department of Transportation for oversight of cleanup activities.	11.5	0.0	0.0
5055 IA/OIL HAZ (1055 IA/OIL HAZ)			237.8	319.0	377.8
5391 Oil and Hazardous Waste Inter-Agency	/ EnvCon - Spill Prevention and Response (3094)	Personal services charged to the Emergency Response Account of the Oil and Hazardous Substance Release Prevention and Response	237.8	319.0	377.8
		2021 Governor Invironmental Conservation	F	Released Decembe	er 30, 2019 Page 16

# Revenue Detail (1681) Department of Environmental Conservation

Revenue Type (OMB Fund Code) Revenue Source	Component	Comment	FY2019 Actuals	FY2020 Management Plan	FY2021 Governor
		Fund.			
5061 CIP Rcpts (1061 CIP Rcpts)			16.3	69.2	69.2
5351 Capital Improvement Project Inter-Agency	Trans - Department-wide	RSA from the Department of Transportation for oversight of cleanup activities.	16.3	69.2	69.2
6052 Oil/Haz Fd (1052 Oil/Haz Fd)			13,306.2	14,120.1	13,561.9
6541 Oil Hazardous Spill Respns Preventn Fnd-Othr Intrst Earned		Oil and Hazardous Fund.	13,306.2	14,120.1	13,561.9
6166 Vessel Com (1166 Vessel Com)			258.1	444.2	447.0
6800 Commercial Psngr Vessel Envrn Compliance Fnd-Licenses/Prmts		Fees collected on commercial passenger vessels with 250 berths or more operating in Alaskan waters. AS 46.03.480	258.1	444.2	447.0

# Inter-Agency Services (1682) Department of Environmental Conservation

				FY2019 Actuals	FY2020 Management Plan	FY2021 Governor
			Component Totals	1,973.9	2,214.8	2,199.8
			With Department of Environmental Conservation	220.8	245.0	230.0
			With Department of Fish and Game	57.2	50.0	50.0
			With Department of Natural Resources	0.0	24.0	24.0
			With Department of Transportation/Public Facilities	88.9	109.5	109.5
			With University of Alaska	44.3	24.0	24.0
			With Department of Administration	1,115.4	1,152.2	1,152.2
			With Department of Law	447.2	610.0	610.0
			With Department of Education and Early Development	0.1	0.1	0.1
Object	: Class	Servicing Agency	Explanation	FY2019 Actuals	FY2020 Management Plan	FY2021 Governor
3015	Inter-Agency Conservation/Environmental	EnvCon - Environmental Health (3202)	RSA to the Division of Environmental Health for technical support	9.1	10.0	10.0
3015	Inter-Agency Conservation/Environmental	FishGm - Department-wide	RSA to the Department of Fish & Game for contingency plan review.	57.2	50.0	50.0
3015	Inter-Agency Conservation/Environmental	NatRes - Department-wide	RSA to the Department of Natural Resources for contingency plan review.	0.0	24.0	24.0
3015	Inter-Agency Conservation/Environmental	Trans - Department-wide	RSA to the Department of Transportation for oversight of cleanup at the Galena Airport.	9.4	14.0	14.0
3015	Inter-Agency Conservation/Environmental	Univ - Department-wide	RSA to the University of Alaska-Fairbanks for Amchitka Island Underground Nuclear Test Site technical support.	44.3	24.0	24.0
3017	Inter-Agency Information Technology Non-Telecommunications	Admin - Department-wide	RSA to the Department of Administration for non-telecommunication services.	106.8	110.0	110.0
3018	Inter-Agency Information Technology Telecommunications	Admin - Department-wide	RSA to the Department of Administration for telecommunication	62.3	65.0	65.0
		-	11 Governor ironmental Conservation	F	Released Decembe	r 30, 2019 Page 18

# Inter-Agency Services (1682) Department of Environmental Conservation

Objec	t Class	Servicing Agency	Explanation	FY2019 Actuals	FY2020 Management Plan	FY2021 Governor
			services.		-	
3021	Inter-Agency Mail	Admin - Department-wide	RSA to the Department of Administration for mail services.	13.7	15.0	15.0
3022	Inter-Agency Human Resources	Admin - Department-wide	RSA to the Department of Administration for human resources services	288.2	305.0	305.0
3023	Inter-Agency Building Leases	Admin - Department-wide	RSA to the Department of Administration for building leases.	571.5	575.0	575.0
3024	Inter-Agency Legal	Law - Department-wide	RSA to the Department of Law for legal services.	447.2	610.0	610.0
3025	Inter-Agency Auditing	Admin - Department-wide	RSA to the Department of Administration for auditing services.	0.2	0.2	0.2
3026	Inter-Agency Insurance	Admin - Department-wide	RSA to the Department of Administration for insurance services.	20.0	25.0	25.0
3027	Inter-Agency Financial	Admin - Department-wide	RSA to the Department of Administration for financial services.	37.6	40.0	40.0
3028	Inter-Agency Americans with Disabilities Act Compliance	Admin - Department-wide	RSA to the Department of Labor for Americans with Disabilities Act services.	0.9	1.0	1.0
3029	Inter-Agency Education/Training	E&ED - Department-wide	RSA to the Department of Administration for educational and training services.	0.1	0.1	0.1
3030	Inter-Agency Hearing/Mediation	Admin - Department-wide	RSA to the Department of Administration for hearing and mediation services (including but not limited to): hearing officers and mediators.	14.0	15.5	15.5
3036	Inter-Agency Safety	Admin - Department-wide	Safety Services (including but not limited to): guard hire, background checks, security systems, and fingerprinting.	0.2	0.5	0.5
3037	State Equipment Fleet	Trans - Department-wide	RSA to the Department of Transportation and Public Facilities for State equipment fleet vehicles.	79.5	95.5	95.5
			FY2021 Governor of Environmental Conservation	F	Released Decembe	er 30, 2019 Page 19

# Inter-Agency Services (1682) Department of Environmental Conservation

Objec	t Class	Servicing Agency	Explanation	FY2019 Actuals	FY2020 Management Plan	FY2021 Governor
3038	Inter-Agency Management/Consulting	EnvCon - Administrative Services (635)	Managed costs included in the departmental cost allocation plan such as reception, state travel coordination, telecommunications, etc.	211.7	235.0	220.0

## Department of Environmental Conservation

Scenario: FY2021 Governor (16414)

Component: Spill Prevention and Response (3094)
RDU: Spill Prevention and Response (208)

PCN	Job Class Title	Time Status	Retire Code	Barg Unit	Location	Salary Sched	Range / Step	Comp Months	Split / Count	Annual Salaries	COLA	Premium Pay	Annual Benefits	Total Costs	UGF Amount
18-7048	Env Prgm Spciii	FT	Α	GP	Anchorage	99	18Q	12.0		91,428	1,226	0	49,976	142,630	0
18-7057	Env Prgm Spciii	FT	Α	GP	Anchorage	200	18L	12.0		80,268	1,076	0	46,170	127,514	0
18-7063	Office Assistant II	FT	Α	GP	Fairbanks	203	10A	12.0		35,892	481	0	31,033	67,406	0
18-7072	Env Prgm Spc IV	FT	Α	SS	Valdez	211	20A	12.0		80,904	0	0	46,427	127,331	0
18-7075	Env Prgm Spciii	FT	Α	GP	Anchorage	200	18B / C	12.0		62,736	841	0	40,190	103,767	0
18-7080	Env Prgm Spciii	FT	Α	GP	Fairbanks	203	18L	12.0		82,680	1,109	0	46,992	130,781	0
18-7081	Env Prgm Spciii	FT	Α	GP	Anchorage	200	18F / G	12.0		70,289	943	0	42,766	113,998	0
18-7086	Program Coordinator I	FT	Α	GP	Anchorage	200	18B / C	12.0		63,088	846	0	40,310	104,244	0
18-7108	Env Prgm Spc II	FT	Α	GP	Anchorage	200	16B / C	12.0		54,036	725	0	37,222	91,983	0
18-7117	Env Prgm Spc IV	FT	Α	SS	Fairbanks	203	20B / C	12.0		80,340	0	0	46,234	126,574	0
18-7159	Office Assistant III	FT	Α	GP	Juneau	205	11C / D	12.0		41,442	556	0	32,926	74,924	0
18-7161	Env Prgm Mgriii	FT	Α	SS	Anchorage	200	230	12.0		128,148	0	0	62,542	190,690	0
18-7169	Env Prgm Spciii	FT	Α	GP	Juneau	205	18K / L	12.0		82,398	1,105	0	46,896	130,399	0
18-7187	Env Prgm Spciii	FT	Α	GP	Juneau	205	18A	12.0		0	0	0	0	0	0
18-7191	Env Prgm Spciii	FT	Α	GP	Fairbanks	99	18M / N	12.0		85,029	1,140	0	47,794	133,963	0
18-7208	Env Prgm Mgr I	FT	Α	SS	Juneau	205	21A / B	12.0		84,936	0	0	47,802	132,738	0
18-7234	Env Prgm Spc IV	FT	Α	GP	Anchorage	200	20G / J	12.0		83,451	1,119	0	47,255	131,825	0
18-7255	Env Prgm Spc IV	FT	Α	GP	Anchorage	200	20A	12.0		67,584	906	0	41,843	110,333	0
18-7264	Env Prgm Mgr I	FT	Α	SS	Fairbanks	203	21N	12.0		111,540	0	0	56,877	168,417	0
18-7265	Env Prgm Spciii	FT	Α	GP	Fairbanks	203	18A	12.0		60,828	816	0	39,539	101,183	0
18-7272	Accounting Technician III	FT	Α	GP	Juneau	205	16M	12.0		76,128	1,021	0	44,758	121,907	0
18-7298	Env Prgm Spciii	FT	Α	GP	Fairbanks	203	18C / D	12.0		65,997	885	0	41,302	108,184	0
18-7319	Office Assistant III	FT	Α	GP	Fairbanks	203	11G / J	12.0		47,880	642	0	35,122	83,644	0
18-7321	Env Prgm Spciii	FT	Α	GP	Juneau	205	18A	12.0		0	0	0	0	0	0
18-7330	Administrative Officer I	FT	Α	SS	Juneau	205	17B / C	12.0		65,672	0	0	41,231	106,903	0
18-7347	Env Prgm Spciii	FT	Α	GP	Fairbanks	203	18B / C	12.0		64,708	868	0	40,862	106,438	0
18-7353	Env Prgm Spc IV	FT	Α	SS	Anchorage	200	20K	12.0		92,124	0	0	50,254	142,378	0
18-7355	Office Assistant II	FT	Α	GP	Anchorage	200	10K	12.0		44,976	603	0	34,132	79,711	0
18-7357	Env Prgm Spciii	FT	Α	GP	Anchorage	200	18K	12.0		77,736	1,043	0	45,306	124,085	0
18-7368	Env Prgm Tech	FT	Α	GP	Juneau	205	13C / D	12.0		0	0	0	0	0	0
18-7377	Env Prgm Spciii	FT	Α	GP	Juneau	205	18A	12.0		62,004	832	0	39,940	102,776	0
18-7379	Env Prgm Spciii	FT	Α	GP	Anchorage	200	18A	12.0		59,052	792	0	38,933	98,777	0
18-7383	Env Prgm Mgr I	FT	Α	SS	Anchorage	200	21B / C	12.0		82,098	0	0	46,834	128,932	0
18-7384	Env Prgm Spc IV	FT	Α	GP	Anchorage	200	20L / M	12.0		93,476	1,254	0	50,675	145,405	0
18-7395	Env Prgm Mgriii	FT	Α	SS	Anchorage	200	23S / T	12.0		148,780	0	0	68,845	217,625	0
18-7396	Env Prgm Spc IV	FT	Α	SS	Anchorage	200	20E / F	12.0		84,336	0	0	47,597	131,933	0
18-7399	Accounting Technician III	FT	Α	GP	Juneau	205	16A	12.0		53,832	722	0	37,152	91,706	0
18-7400	Env Prgm Spciii	FT	Α	GP	Fairbanks	203	18C / D	12.0		67,113	900	0	41,683	109,696	0

### **Department of Environmental Conservation**

Scenario: FY2021 Governor (16414)

Component: Spill Prevention and Response (3094)
RDU: Spill Prevention and Response (208)

PCN	Job Class Title	Time Status	Retire Code	Barg Unit	Location	Salary Sched	Range / Step	Comp Months	Split / Count	Annual Salaries	COLA	Premium Pay	Annual Benefits	Total Costs	UGF Amount
18-7401	Env Prgm Spciii	FT	Α	GP	Anchorage	200	18A / B	12.0		61,065	819	0	39,620	101,504	0
18-7406	Env Prgm Spciii	FT	Α	GP	Juneau	205	18A	12.0		62,004	832	0	39,940	102,776	0
18-7408	Env Prgm Spc IV	FT	Α	SS	Fairbanks	203	20B / C	12.0		80,240	0	0	46,200	126,440	0
18-7418	Env Prgm Spec I	FT	Α	GP	Fairbanks	203	14A / B	12.0		47,467	637	0	34,981	83,085	0
18-7420	Analyst/Programmer V	FT	Α	SS	Juneau	205	22J / K	12.0		109,617	0	0	56,221	165,838	0
18-7421	Env Prgm Mgr I	FT	Α	SS	Anchorage	200	21K	12.0		98,364	0	0	52,382	150,746	0
18-7424	Env Prgm Spc II	FT	Α	GP	Anchorage	200	16B / C	12.0		54,675	733	0	37,440	92,848	0
18-7425	Env Prgm Spc IV	FT	Α	GP	Fairbanks	203	20J	12.0		88,632	1,189	0	49,023	138,844	0
18-7426	Env Prgm Mgr I	FT	Α	SS	Juneau	99	21L	12.0		106,644	0	0	55,207	161,851	0
18-7427	Env Prgm Spc IV	FT	Α	SS	Anchorage	200	20M	12.0		98,220	0	0	52,333	150,553	0
18-7435	Division Director - Px	FT	Α	XE	Juneau	N05	27E / F	12.0		126,987	0	0	62,002	188,989	0
18-7438	Env Prgm Spc IV	FT	Α	GP	Fairbanks	203	20N	12.0		100,740	1,351	0	53,153	155,244	0
18-7439	Env Prgm Spciii	FT	Α	GP	Anchorage	200	18A / B	12.0		61,152	820	0	39,649	101,621	0
18-7442	Env Prgm Spciii	FT	Α	GP	Juneau	205	18G	12.0		75,936	1,018	0	44,692	121,646	0
18-7444	Env Prgm Spc II	FT	Α	GP	Anchorage	200	16D / E	12.0		58,702	787	0	38,814	98,303	0
18-7452	Env Prgm Spc IV	FT	Α	SS	Fairbanks	203	20A	12.0		75,072	0	0	44,437	119,509	0
18-7455	Office Assistant II	FT	Α	GP	Anchorage	200	10A	12.0		34,848	467	0	30,677	65,992	0
18-7459	Env Prgm Spciii	FT	Α	GP	Fairbanks	203	18A / B	12.0		62,988	845	0	40,276	104,109	0
18-7460	Env Prgm Mgr I	FT	Α	SS	Fairbanks	203	21E / F	12.0		95,040	0	0	51,248	146,288	0
18-7466	Env Prgm Spc IV	FT	Α	SS	Anchorage	200	20K	12.0		92,124	0	0	50,254	142,378	0
18-7472	Env Prgm Spciii	FT	Α	GP	Anchorage	200	18J / K	12.0		75,696	1,015	0	44,610	121,321	0
18-7473	Env Prgm Spciii	FT	Α	GP	Juneau	205	18G	12.0		75,936	1,018	0	44,692	121,646	0
18-7475	Engineering Associate I, Dec	FT	Α	GG	Anchorage	99	21P / Q	12.0		0	0	0	0	0	0
18-7476	Env Prgm Spec I	FT	Α	GP	Anchorage	200	14A / B	12.0		46,152	619	0	34,533	81,304	0
18-7482	Analyst/Programmer III	FT	Α	GP	Juneau	205	18B / C	12.0		64,767	869	0	40,882	106,518	0
18-7486	Env Prgm Spciii	FT	Α	GP	Juneau	205	18D / E	12.0		69,834	937	0	42,611	113,382	0
18-7491	Env Prgm Spc II	FT	Α	GP	Fairbanks	203	16A / B	12.0		54,450	730	0	37,363	92,543	0
18-7493	Env Prgm Mgr I	FT	Α	SS	Anchorage	200	21Q	12.0		119,184	0	0	59,484	178,668	0
18-7496	Office Assistant II	FT	Α	GP	Anchorage	200	10A	12.0		0	0	0	0	0	0
18-7497	Env Prgm Spciii	FT	Α	GP	Fairbanks	203	18E / F	12.0		71,988	965	0	43,345	116,298	0
18-7515	Env Prgm Spciii	FT	Α	GP	Juneau	205	18A	12.0		62,004	832	0	39,940	102,776	0
18-7517	Env Prgm Spciii	FT	Α	GP	Valdez	211	18C / D	12.0		70,624	947	0	42,880	114,451	0
18-7525	Env Prgm Spc IV	FT	Α	GP	Anchorage	200	20B / C	12.0		71,307	956	0	43,113	115,376	0
18-7526	Env Prgm Spciii	FT	Α	GP	Anchorage	200	18B / C	12.0		62,208	834	0	40,009	103,051	0
18-7527	Env Prgm Spciii	FT	Α	GP	Juneau	205	18A	12.0		62,004	832	0	39,940	102,776	0
18-7528	Env Prgm Spciii	FT	Α	GP	Anchorage	200	18E / F	12.0		69,159	927	0	42,380	112,466	0
18-7529	Env Prgm Tech	FT	Α	GG	Fairbanks	203	13M	12.0		60,540	812	0	39,441	100,793	0
18-7531	Env Prgm Spc IV	FT	Α	SS	Anchorage	200	20B / C	12.0		77,806	0	0	45,370	123,176	0

## Department of Environmental Conservation

Scenario: FY2021 Governor (16414)

Component: Spill Prevention and Response (3094)
RDU: Spill Prevention and Response (208)

PCN	Job Class Title	Time Status	Retire Code	Barg Unit	Location	Salary Sched	Range / Step	Comp Months	Split / Count	Annual Salaries	COLA	Premium Pay	Annual Benefits	Total Costs	UGF Amount
18-7532	Env Prgm Spciii	FT	Α	GP	Fairbanks	99	18M / N	12.0		84,548	1,134	0	47,630	133,312	0
18-7533	Env Prgm Spciii	FT	Α	GP	Soldotna	200	18K / L	12.0		79,319	1,064	0	45,846	126,229	0
18-7537	Stock & Parts Services III	FT	Α	LL	Anchorage	2AA	54J	12.0		56,794	0	0	38,059	94,853	0
18-7540	Env Prgm Spciii	FT	Α	GP	Anchorage	200	18J	12.0		75,288	1,010	0	44,471	120,769	0
18-7541	Env Prgm Spec I	FT	Α	GP	Fairbanks	203	14A	12.0		45,972	617	0	34,471	81,060	0
18-7545	Analyst/Programmer IV	FT	Α	GP	Juneau	205	20E / F	12.0		83,080	1,114	0	47,129	131,323	0
18-7550	Env Prgm Mgr I	FT	Α	SS	Fairbanks	203	21J	12.0		98,124	0	0	52,300	150,424	0
18-7553	Accounting Technician III	FT	Α	GP	Juneau	205	16J / K	12.0		71,226	955	0	43,086	115,267	0
18-7556	Env Prgm Mgr II	FT	Α	SS	Anchorage	200	220	12.0		119,604	0	0	59,627	179,231	0
18-7557	Env Prgm Spciii	FT	Α	GP	Fairbanks	203	18D / E	12.0		68,687	921	0	42,219	111,827	0
18-7559	Env Prgm Spciii	FT	Α	GP	Anchorage	200	18C / D	12.0		65,244	875	0	41,045	107,164	0
18-7561	Env Prgm Mgr I	FT	Α	SS	Fairbanks	203	21P / Q	12.0		119,711	0	0	59,664	179,375	0
18-7562	Env Prgm Spciii	FT	Α	GP	Anchorage	99	18L / M	12.0		80,448	1,079	0	46,231	127,758	0
18-7563	Env Prgm Spciii	FT	Α	GP	Anchorage	200	18D / E	12.0		66,774	896	0	41,567	109,237	0
18-7565	Env Prgm Spciii	FT	Α	GP	Juneau	205	18B / C	12.0		66,062	886	0	41,324	108,272	0
18-7566	Env Prgm Spciii	FT	Α	GP	Fairbanks	203	18B / C	12.0		64,436	864	0	40,769	106,069	0
18-7568	Engineer II, Dec	FT	Α	SS	Anchorage	99	23P / Q	12.0		135,704	0	0	65,119	200,823	0
18-7569	Env Prgm Spciii	FT	Α	GP	Juneau	205	18A / B	12.0		64,212	861	0	40,693	105,766	0
18-7570	Env Prgm Spciii	FT	Α	GP	Valdez	211	18G	12.0		80,280	1,077	0	46,174	127,531	0
18-7571	Env Prgm Spc IV	FT	Α	SS	Fairbanks	203	20D / E	12.0		85,386	0	0	47,955	133,341	0
18-7573	Env Prgm Spc II	FT	Α	GP	Fairbanks	203	16C / D	12.0		57,948	777	0	38,556	97,281	0
18-7574	Env Prgm Spciii	FT	Α	GP	Anchorage	200	18F / G	12.0		71,122	954	0	43,050	115,126	0
18-7575	Env Prgm Spciii	FT	Α	GP	Anchorage	200	18G / J	12.0		73,312	983	0	43,797	118,092	0
18-7578	Env Prgm Spciii	FT	Α	GP	Anchorage	200	18G / J	12.0		72,818	977	0	43,629	117,424	0
18-7579	Env Prgm Mgr I	FT	Α	SS	Anchorage	200	21A / B	12.0		80,290	0	0	46,217	126,507	0
18-7580	Env Prgm Spciii	FT	Α	GP	Anchorage	200	18J / K	12.0		76,104	1,021	0	44,749	121,874	0
18-7581	Env Prgm Mgr I	FT	Α	SS	Anchorage	200	21J	12.0		95,268	0	0	51,326	146,594	0
18-7582	Env Prgm Spc IV	FT	Α	SS	Juneau	205	20F	12.0		90,720	0	0	49,775	140,495	0
18-7583	Env Prgm Spciii	FT	Α	GP	Anchorage	200	18D / E	12.0		66,684	894	0	41,536	109,114	0
18-7587	Env Prgm Mgr II	FT	Α	SS	Anchorage	200	22P / Q	12.0		126,164	0	0	61,865	188,029	0
18-7590	Env Prgm Spciii	FT	Α	GP	Soldotna	200	18B / C	12.0		62,120	833	0	39,979	102,932	0
18-7591	Env Prgm Spc IV	FT	Α	SS	Juneau	205	20K / L	12.0		98,435	0	0	52,406	150,841	0
18-7593	Env Prgm Spc II	FT	Α	GP	Anchorage	200	16A / B	12.0		52,944	710	0	36,850	90,504	0
18-7595	Env Prgm Spciii	FT	Α	GP	Juneau	205	18E / F	12.0		73,498	986	0	43,860	118,344	0
18-7599	Env Prgm Spciii	FT	Α	GP	Fairbanks	203	18A	12.0		60,828	816	0	39,539	101,183	0
18-7602	Env Prgm Spciii	FT	Α	GP	Anchorage	200	18G	12.0		72,324	970	0	43,460	116,754	0
18-7607	Env Prgm Spciii	FT	Α	GP	Soldotna	200	18F / G	12.0		71,307	956	0	43,113	115,376	0
18-7609	Env Prgm Spc II	FT	Α	GP	Anchorage	200	16A / B	12.0		52,944	710	0	36,850	90,504	0

### **Department of Environmental Conservation**

Scenario: FY2021 Governor (16414)

Component: Spill Prevention and Response (3094)
RDU: Spill Prevention and Response (208)

PCN	Job Class Title	Time	Retire	Barg	Location	Salary	Range /	Comp	Split /	Annual	COLA	Premium	Annual	<b>Total Costs</b>	UGF
		Status	Code	Unit		Sched	Step	Months	Count	Salaries		Pay	Benefits		Amount
18-7625	Env Prgm Spc II	FT	Α	GP	Anchorage	200	16A	12.0		0	0	0	0	0	0
18-7630	Accountant III	FT	Α	SS	Juneau	205	18D / E	12.0		75,963	0	0	44,741	120,704	0
18-7632	Admn OPS Mgr I	FT	Α	SS	Juneau	205	22B / C	12.0		99,912	0	0	52,910	152,822	0
18-7637	Env Prgm Spciii	FT	Α	GP	Fairbanks	203	18B / C	12.0		64,346	863	0	40,739	105,948	0
18-7640	Env Prgm Spc IV	FT	Α	GP	Anchorage	200	20J	12.0		86,052	1,154	0	48,143	135,349	0
18-7646	Accountant IV	FT	Α	SS	Juneau	205	20C / D	12.0		82,786	0	0	47,069	129,855	0
18-7655	Env Prgm Mgr II	FT	Α	SS	Juneau	205	22F / J	12.0		112,703	0	0	57,273	169,976	0
18-7658	Env Prgm Spec I	FT	Α	GP	Anchorage	200	14A	12.0		0	0	0	0	0	0
18-7668	Env Prgm Spc IV	FT	Α	GP	Anchorage	200	20E / F	12.0		77,940	1,045	0	45,376	124,361	0
18-7669	Env Prgm Spc IV	FT	Α	SS	Anchorage	200	20D / E	12.0		81,696	0	0	46,697	128,393	0
18-7681	Env Prgm Spciii	FT	Α	GP	Anchorage	200	18D / E	12.0		65,964	885	0	41,291	108,140	0
18-7682	Env Prgm Spc IV	FT	Α	SS	Haines	200	20P	12.0		108,096	0	0	55,702	163,798	0
18-7688	Env Prgm Spc II	FT	Α	GP	Fairbanks	203	16A / B	12.0		54,780	735	0	37,476	92,991	0
18-7717	Env Prgm Spciii	FT	Α	GP	Valdez	211	18A	12.0		65,544	879	0	41,147	107,570	0
18-7719	Env Prgm Spciii	FT	Α	GP	Anchorage	200	18E / F	12.0		67,899	911	0	41,951	110,761	0
18-7725	Env Prgm Spc IV	FT	Α	SS	Anchorage	200	20F	12.0		86,400	0	0	48,301	134,701	0
18-7730	Env Prgm Spec I	FT	Α	GP	Juneau	205	14A / B	12.0		48,190	646	0	35,228	84,064	0
18-7731	Env Prgm Tech	FT	Α	GP	Anchorage	200	13C / D	12.0		45,771	614	0	34,403	80,788	0
18-7795	Tech Eng/Archii	FT	Α	SS	Anchorage	99	25N / O	12.0		143,831	0	0	67,460	211,291	0
18-7812	Engineer II, Dec	FT	Α	GP	Anchorage	200	23A	12.0		82,584	1,108	0	46,960	130,652	0
18-7814	Analyst/Programmer IV	FT	Α	GP	Juneau	205	20L	12.0		96,324	1,292	0	51,646	149,262	0
·	Tota	al					<u> </u>					Total S	alary Costs:	9,849,615	

	i otai			l otal Salary Costs:	
	Positions	New	Deleted	Total COLA:	
Full Time Positions:	128	0	7	Total Premium Pay:	
Part Time Positions:	0	0	0	Total Benefits:	
Ion Permanent Positions:	0	0	0		
Positions in Component:	128	0	7	Total Pre-Vacancy:	1:
•				Minus Vacancy Adjustment of 5.38%:	
				Total Post-Vacancy:	1
Total Component Months:	1,536.0			Plus Lump Sum Premium Pay:	

Note: If a position is split, an asterisk (\*) will appear in the Split/Count column. If the split position is also counted in the component, two asterisks (\*\*) will appear in this column. [No valid job title] appearing in the Job Class Title indicates that the PCN has an invalid class code or invalid range for the class code effective date of this scenario.

Personal Services Line 100: 14.859,700

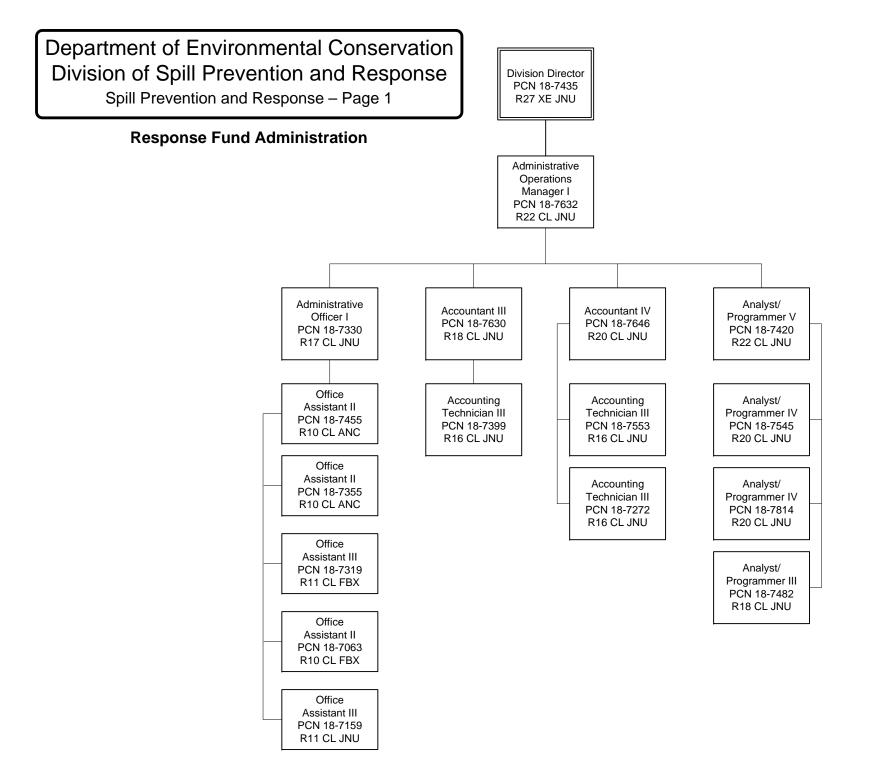
## Department of Environmental Conservation

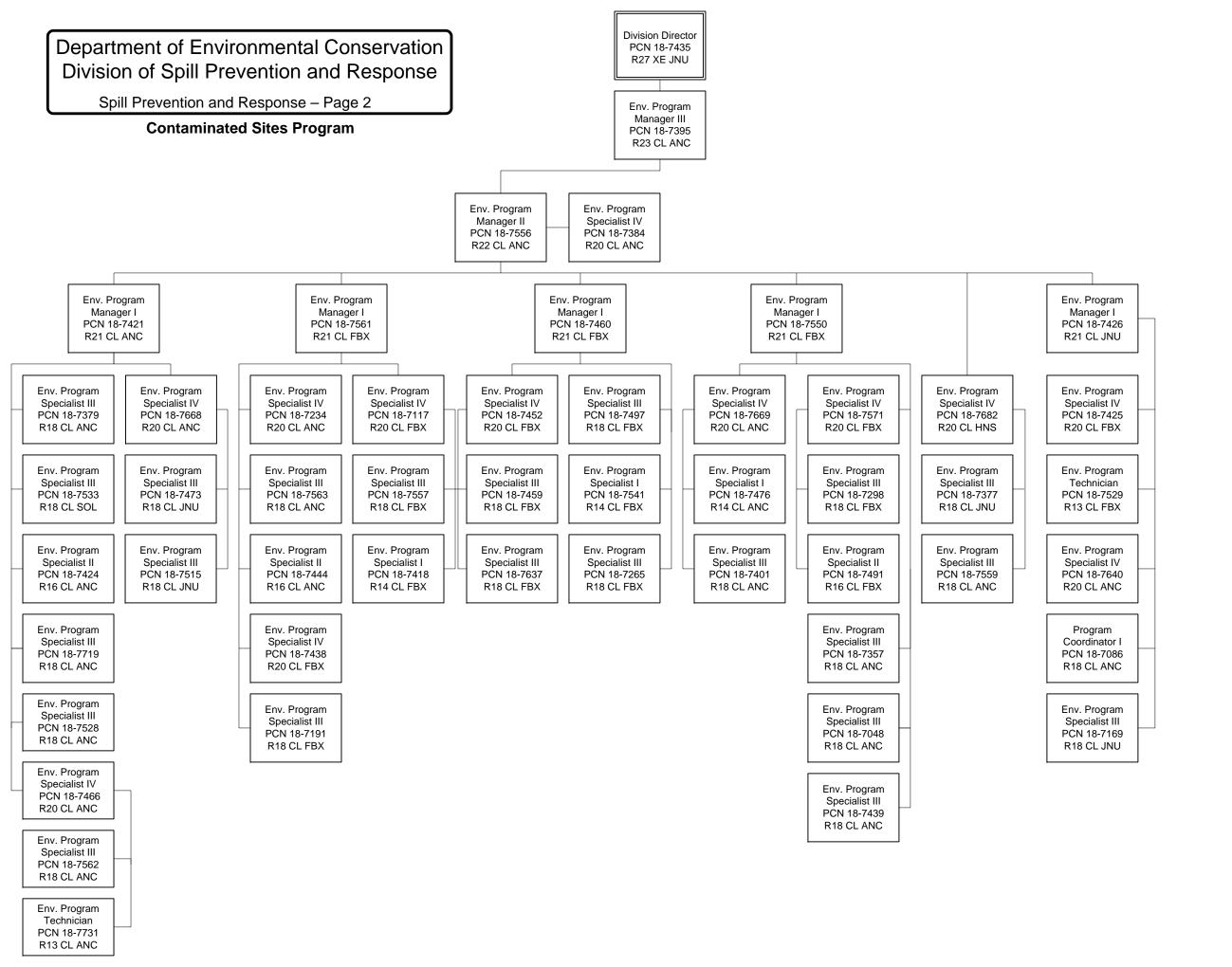
Scenario: FY2021 Governor (16414)

**Component:** Spill Prevention and Response (3094) RDU: Spill Prevention and Response (208)

PCN Funding Sources:	Pre-Vacancy	Post-Vacancy	Percent
1002 Federal Receipts	2,479,294	2,345,923	15.80%
1007 Interagency Receipts	310,620	293,911	1.98%
1052 Oil/Hazardous Prevention/Response Fund	12,243,651	11,585,016	78.02%
1055 Interagency/Oil & Hazardous Waste	345,575	326,985	2.20%
1166 Commercial Passenger Vessel Environmental	314,800	297,865	2.01%
Compliance Fund			
Total PCN Funding:	15,693,940	14,849,700	100.00%

Lump Sum Funding Sources:	Amount	Percent
1166 Oil/Hazardous Prevention/Response Fund	10,000	100.00%
Total Lump Sum Funding:	10,000	100.00%





# Department of Environmental Conservation Division of Spill Prevention and Response

Spill Prevention and Response – Page 3

Env. Program

Specialist III

PCN 18-7575

R18 CL ANC

Env. Program

Specialist III

PCN 18-7607

R18 CL SOL

Env. Program Specialist III PCN 18-7525 R18 CL ANC

Env. Program Specialist III

PCN 18-7583

R18 CL ANC

Env. Program

Specialist II

PCN 18-7108

R16 CL ANC

Env. Program

Specialist II

PCN 18-7688

R16 CL FBX

Env. Program

Specialist III

PCN 18-7075

R18 CL ANC

Env. Program

Specialist II

PCN 18-7573 R16 CL FBX

# **Prevention, Preparedness, and Response Program**

Division Director
PCN 18-7435
R27 XE JNU

Env. Program
Manager III
PCN 18-7161
R23 CL ANC

