State of Alaska FY2021 Governor's Operating Budget

Department of Public Safety Violent Crimes Compensation Board RDU/Component Budget Summary

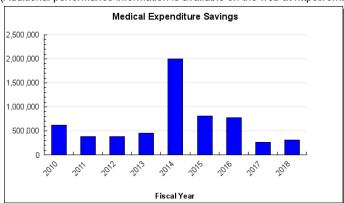
RDU/Component: Violent Crimes Compensation Board

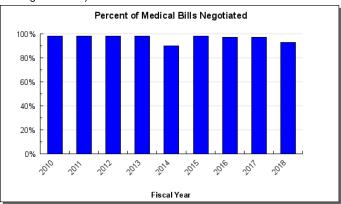
Contribution to Department's Mission

To mitigate the impact of violent crime in Alaska by providing financial compensation to eligible crime victims and their families.

Results

(Additional performance information is available on the web at https://omb.alaska.gov/results.)





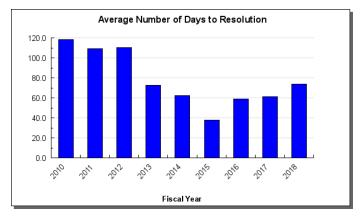
Core Services

• Award losses compensable under Alaskan law to victims, families of victims, and others impacted by violent crime in Alaska.

Measures by Core Service

(Additional performance information is available on the web at https://omb.alaska.gov/results.)

1. Award losses compensable under Alaskan law to victims, families of victims, and others impacted by violent crime in Alaska.



Major Component Accomplishments in 2019

- One thousand forty six (1046) new claims were received during FY2019.
- Five hundred and eighty one (581) claims were approved as eligible.
- Paid a total of \$1,440,807 for crime victim compensation.
- Paid \$290,923 for medical/dental services, \$390,979 to reimburse lost wages or the financial support lost due to

- homicides, \$183,151 for funeral expenses and \$2727,868 for mental health counseling. In addition, the board covered expenses related to attending criminal proceedings, assisting women and their families to relocate to safety and other losses compensable under Alaska law totaling \$302,882.
- Paid \$169,227 to or on behalf of assault victims, \$286,730 to or on behalf of domestic violence victims, \$345,809 to the families of homicide victims, \$64,662 to or on behalf of victims of sexual assault, \$267,916 to on or behalf of child abuse victims, \$210,735 for victims of drunk driving incidents, and \$95,727 for victims of robbery, kidnapping, arson, human trafficking, and other statutorily compensable crimes.
- Achieved savings of \$26,730 on victims medical bills through negotiations with medical providers.

Key Component Challenges

Recovery and Restitution - The Violent Crimes Compensation Board (VCCB) faces an ongoing challenge in how to maximize recovery of restitution awards from convicted defendants. Restitution and other recoveries that are received by VCCB can now be appropriated back to the Crime Victim Compensation Fund; collections remain relatively modest, averaging only approximately 5% of actual payments made to claimants. Restitution collection is now being handled primarily by the Court system but remains essentially a passive system.

Significant Changes in Results to be Delivered in FY2021

No significant changes in results are to be delivered in FY2021.

Statutory and Regulatory Authority

AS 18.67 Violent Crimes Compensation Board 2 AAC 80.10-110 Violent Crimes Compensation Board

Contact Information

Contact: Kate Hudson, Executive Director, VCCB

Phone: (907) 465-5525

E-mail: kate.hudson@alaska.gov

			mpensation Board ces Information	
	Authorized Positions		Personal Services C	osts
	FY2020 Management	FY2021		
	Plan	Governor	Annual Salaries	252,334
Full-time	0	3	COLA	2,089
Part-time	0	0	Premium Pay	0
Nonpermanent	0	0	Annual Benefits	151,094
			Less 2.77% Vacancy Factor	(11,217)
			Lump Sum Premium Pay	Ó
Totals	0	3	Total Personal Services	394,300

	Position Clas	sification Sun	nmary		
Job Class Title	Anchorage	Fairbanks	Juneau	Others	Total
Administrative Assistant III	0	0	1	0	1
Exec VCCB	0	0	1	0	1
Paralegal II	0	0	1	0	1
Totals	0	0	3	0	3

Component Detail All Funds Department of Public Safety

Component: Violent Crimes Compensation Board (520) **RDU:** Violent Crimes Compensation Board (163)

Non-Formula Component

	FY2019 Actuals	FY2020 Conference	FY2020 Authorized	FY2020 Management	FY2021 Governor	FY2020 Manageme	ent Plan vs
		Committee		Plan		FY202 ²	1 Governor
71000 Personal Services	0.0	0.0	0.0	0.0	394.3	394.3	100.0%
72000 Travel	0.0	0.0	0.0	0.0	2.7	2.7	100.0%
73000 Services	0.0	0.0	0.0	0.0	73.6	73.6	100.0%
74000 Commodities	0.0	0.0	0.0	0.0	3.2	3.2	100.0%
75000 Capital Outlay	0.0	0.0	0.0	0.0	0.0	0.0	0.0%
77000 Grants, Benefits	0.0	0.0	0.0	0.0	2,044.7	2,044.7	100.0%
78000 Miscellaneous	0.0	0.0	0.0	0.0	0.0	0.0	0.0%
Totals	0.0	0.0	0.0	0.0	2,518.5	2,518.5	100.0%
Fund Sources:							
1002 Fed Rcpts (Fed)	0.0	0.0	0.0	0.0	1,000.0	1,000.0	100.0%
1220 Crime VCF (Other)	0.0	0.0	0.0	0.0	1,518.5	1,518.5	100.0%
Unrestricted General (UGF)	0.0	0.0	0.0	0.0	0.0	0.0	0.0%
Designated General (DGF)	0.0	0.0	0.0	0.0	0.0	0.0	0.0%
Other Funds	0.0	0.0	0.0	0.0	1,518.5	1,518.5	100.0%
Federal Funds	0.0	0.0	0.0	0.0	1,000.0	1,000.0	100.0%
Positions:							
Permanent Full Time	0	0	0	0	3	3	100.0%
Permanent Part Time	0	0	0	0	0	0	0.0%
Non Permanent	0	0	0	0	0	0	0.0%

FY2021 Governor Department of Public Safety

Change Record Detail - Multiple Scenarios with Descriptions Department of Public Safety

Component: Violent Crimes Compensation Board (520) **RDU:** Violent Crimes Compensation Board (163)

Scenario/Change Record Title	Trans Type	Totals	Personal Services	Travel	Services	Commodities	Capital Outlay	Grants, Benefits	Miscellaneous	Po PFT	sitions PPT	NP
	Subtotal	0.0	0.0	0.0	0.0	0.0	0.0	0.0	0.0	0	0	0
This transfer will all has worked more compensation progdecisions more quies the following positions full-time Executive	Atrin 1,000 2,189 at Crimes Compenso facilitate greate closely with CDVS/gram. This transfer ickly. ions are transferred Director VCCB (1	3,185.4 0.0 5.4 sation Board (VC) r collaboration boat on joint projects will provide VCC d: 2-0024), range 2	change repartment of Admi 386.3 CB) from the Depart stween VCCB and the state of the control of	ment of Administrate Council on Don ip between these ess to information	tter Alignment 81.6 ration to the Dep nestic Violence a two entities will	and Sexual Assault facilitate informatio	0.0 Safety for better m (CDVSA). In recent on sharing and known	ent years, VCCB owledge about the	**************************************	3	0	0
Full-time Paralegal			15, located in Junea uneau	u								
Reduce Authority to 1220 Crime VCF	Align with Antici Dec -666	-666.9	0.0	0.0	0.0	0.0	0.0	-666.9	0.0	0	0	0
Reduce Restorativ	e Justice Fund (als	so known as perr	nanent fund dividend	d criminal funds) a	authority based o	on projected revenu	ıe.					
Align Authority with	Anticipated Expe	enditures 0.0	8.0	0.0	-8.0	0.0	0.0	0.0	0.0	0	0	0
Transfer authority	from services to co	over anticipated p	ersonal services cos	sts. The remaining	g services author	rity is sufficient to c	over anticipated e	expenditures.				
	Totals	2,518.5	394.3	2.7	73.6	3.2	0.0	2,044.7	0.0	3	0	0

Line Item Detail (1676) Department of Public Safety Travel

Line Number Line Name			FY2019 Actuals	FY2020 Management Plan	FY2021 Governor
2000 Travel			0.0	0.0	2.7
Object Class	Servicing Agency	Explanation	FY2019 Actuals	FY2020 Management Plan	FY2021 Governor
		2000 Travel Detail Totals	0.0	0.0	2.7
2002 Out of State Employee Travel			0.0	0.0	2.7

Line Item Detail (1676) Department of Public Safety Services

Line Numbe	er Line Name			FY2019 Actuals	FY2020 Management Plan	FY2021 Governor
3000	Services			0.0	0.0	73.6
Object	Class	Servicing Agency	Explanation	FY2019 Actuals	FY2020 Management Plan	FY2021 Governor
			3000 Services Detail Totals	0.0	0.0	73.6
3000	Education Services			0.0	0.0	1.5
3003	Information Technology			0.0	0.0	7.2
3004	Telecommunications			0.0	0.0	0.3
3006	Delivery Services			0.0	0.0	0.7
3008	Utilities			0.0	0.0	0.5
3009	Structure/Infrastructure/Land			0.0	0.0	1.5
3010	Equipment/Machinery			0.0	0.0	2.1
3011	Other Services		Interpreter services	0.0	0.0	0.1
3017	Inter-Agency Information Technology Non-Telecommunications	Admin - Alaska Division of IT (3141)		0.0	0.0	5.5
3018	Inter-Agency Information Technology Telecommunications	Admin - Alaska Division of IT (3141)		0.0	0.0	1.2
3021	Inter-Agency Mail	Admin - Print Services (2333)		0.0	0.0	8.8
3022	Inter-Agency Human Resources	Admin - Personnel (56)		0.0	0.0	1.2
3023	Inter-Agency Building Leases	Admin - Facilities (2429)	Lease costs for office space	0.0	0.0	15.4
3026	Inter-Agency Insurance	Admin - Risk Management (71)		0.0	0.0	0.1
3027	Inter-Agency Financial	Admin - Finance (59)		0.0	0.0	0.4
3030	Inter-Agency Hearing/Mediation	Admin - Administrative Hearings (2771)		0.0	0.0	18.1
3038	Inter-Agency Management/Consulting	Admin - Office of the Commissioner (45)	Commissioner Office chargeback	0.0	0.0	2.5
3038	Inter-Agency Management/Consulting	Admin - Administrative Services (46)	Administrative chargeback	0.0	0.0	3.5
			21 Governor at of Public Safety		Released Janua	ary 3, 2020 Page 8

Line Item Detail (1676) Department of Public Safety Services

Objec	t Class	Servicing Agency	Explanation	FY2019 Actuals	FY2020 Management Plan	FY2021 Governor
			3000 Services Detail Totals	0.0	0.0	73.6
3038	Inter-Agency Management/Consulting	Admin - Purchasing (60)	SSoA Procurement chargeback	0.0	0.0	0.1
3038	Inter-Agency Management/Consulting	Admin - Accounting (3134)	SSoA Travel chargeback	0.0	0.0	2.9

Line Item Detail (1676) Department of Public Safety Commodities

Line Number	Line Name			FY2019 Actuals	FY2020 Management Plan	FY2021 Governor
4000	Commodities			0.0	0.0	3.2
Object C	Class	Servicing Agency	Explanation	FY2019 Actuals	FY2020 Management Plan	FY2021 Governor
			4000 Commodities Detail Totals	0.0	0.0	3.2

Line Item Detail (1676) Department of Public Safety Grants, Benefits

Line Number	Line Name			FY2019 Actuals	FY2020 Management Plan	FY2021 Governor
7000	Grants, Benefits			0.0	0.0	2,044.7
Object C	Class	Servicing Agency	Explanation	FY2019 Actuals	FY2020 Management Plan	FY2021 Governor
			7000 Grants, Benefits Detail Totals	0.0	0.0	2,044.7
7002	Benefits		Benefit awards to victims of crime	0.0	0.0	2.044.7

Revenue Detail (1681) Department of Public Safety

Revenue Type (OMB Fund Code)				FY2020	
Revenue Source	Component	Comment	FY2019 Actuals	Management Plan	FY2021 Governor
5002 Fed Rcpts (1002 Fed Rcpts)			0.0	0.0	1,000.0
5013 Federal Public Protection - Victin	ns of	Victims of Crime Act federal formula	0.0	0.0	1,000.0
Crime Act		grant			
5021 Federal - Other Prior Year		Prior year recovery	0.0	0.0	0.0
Reimbursement Recovery		,			
6220 Crime VCF (1220 Crime VCF)			0.0	0.0	2,185.4
6890 Crime Victim Compensation Fun	d - PY	Prior year recovery	0.0	0.0	0.0
Reimbursement Recovery		•			
6893 Crime Victim Compensation Fun	d -	Victim compensation fund	0.0	0.0	2,185.4
Transfers In Other Funds		•			

Inter-Agency Services (1682) Department of Public Safety

				FY2019 Actuals	FY2020 Management Plan	FY2021 Governor
			Component Totals	0.0	0.0	59.7
			With Department of Administration	0.0	0.0	59.7
Object	Class	Servicing Agency	Explanation	FY2019 Actuals	FY2020 Management Plan	FY2021 Governor
3017	Inter-Agency Information Technology Non-Telecommunications	Admin - Alaska Division of IT (3141)		0.0	0.0	5.5
3018	Inter-Agency Information Technology Telecommunications	Admin - Alaska Division of IT (3141)		0.0	0.0	1.2
3021	Inter-Agency Mail	Admin - Print Services (2333)		0.0	0.0	8.8
3022	Inter-Agency Human Resources	Admin - Personnel (56)		0.0	0.0	1.2
3023	Inter-Agency Building Leases	Admin - Facilities (2429)	Lease costs for office space	0.0	0.0	15.4
3026	Inter-Agency Insurance	Admin - Risk Management (71)		0.0	0.0	0.1
3027	Inter-Agency Financial	Admin - Finance (59)		0.0	0.0	0.4
3030	Inter-Agency Hearing/Mediation	Admin - Administrative Hearings (2771)		0.0	0.0	18.1
3038	Inter-Agency Management/Consulting	Admin - Office of the Commissioner (45)	Commissioner Office chargeback	0.0	0.0	2.5
3038	Inter-Agency Management/Consulting	Admin - Administrative Services (46)	Administrative chargeback	0.0	0.0	3.5
3038	Inter-Agency Management/Consulting	Admin - Purchasing (60)	SSoA Procurement chargeback	0.0	0.0	0.1
3038	Inter-Agency Management/Consulting	Admin - Accounting (3134)	SSoA Travel chargeback	0.0	0.0	2.9

FY2021 Governor
Department of Public Safety

Personal Services Expenditure Detail

Department of Public Safety

Scenario: FY2021 Governor (16414)

Component: Violent Crimes Compensation Board (520)

RDU: Violent Crimes Compensation Board (163)

PCN	Job Class Title		Time Status	Retire Code	Barg Unit	Location	Salary Sched	Range / Step	Comp Months	Split / Count	Annual Salaries	COLA	Premium Pay	Annual Benefits	Total Costs	UGF Amount
12-0024	Exec VCCB		FT	Α	XE	Juneau	N05	21L	12.0		100,464	0	0	56,441	156,905	0
12-0026	Administrative Ass	sistant III	FT	Α	GP	Juneau	205	15N	12.0		79,391	1,092	0	48,625	129,108	0
12-0027	Paralegal II		FT	Α	GP	Juneau	205	16K / L	12.0		72,479	997	0	46,028	119,504	0
		Total	Total										Total S	alary Costs:	252,334	
		Positions	N	ew	Dele	ted							-	Total COLA:	2,089	
Full Time Positions: 3		3		0	0								Total Pr	emium Pay:	0	
Part Time Positions: 0		0		0	0								Tot	tal Benefits:	151,094	
Non Permanent Positions:		0		0	0											
Positions in Component:		3		0	0						-		Total P	re-Vacancy:	405,517	
	•											Minus Vaca	ncy Adjustme	nt of 2.77%:	(11,217)	
											-		Total Po	st-Vacancy:	394,300	
Total Co	mponent Months:	36.0										Plus	Lump Sum Pr	•	0	
											-	Pe	rsonal Service	es Line 100:	394,300	

PCN Funding Sources:	Pre-Vacancy	Post-Vacancy	Percent
1220 Crime Victim Compensation Fund	405,517	394,300	100.00%
Total PCN Funding:	405,517	394,300	100.00%

Note: If a position is split, an asterisk (*) will appear in the Split/Count column. If the split position is also counted in the component, two asterisks (**) will appear in this column. [No valid job title] appearing in the Job Class Title indicates that the PCN has an invalid class code or invalid range for the class code effective date of this scenario.

Department of Public Safety

Violent Crimes Compensation Board

12-0024
Executive Director VCCB
R21
Juneau XE

12-0026 Administrative Assistant III R15 Juneau CL 12-0027 Paralegal II R16 Juneau CL