State of Alaska FY2022 Governor's Operating Budget

Department of Administration Alaska Public Offices Commission RDU/Component Budget Summary

FY2022 Governor	Released December 15, 2020
Department of Administration	Page 1

RDU/Component: Alaska Public Offices Commission

Contribution to Department's Mission

Administer Alaska's disclosure statutes and publish financial information regarding the activities of election campaigns, public officials, lobbyists and lobbyist employers.

Results

(Additional performance information is available on the web at https://omb.alaska.gov/results.)

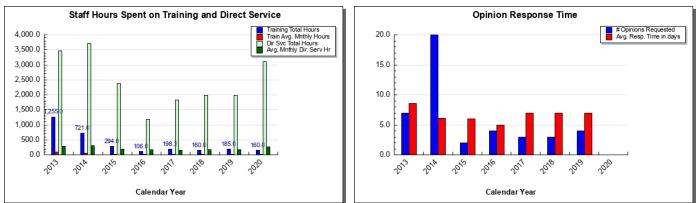
Core Services

- Interpret the disclosure laws and assist persons in complying, conduct training seminars, provide reporting forms and manuals of instruction for candidates, groups, lobbyists, and public officials.
- Enforce the disclosure laws by tracking required reports, assessing civil penalties, and complaint investigation.
- Examine and compare reports for possible violations of disclosure law.
- Publish reports filed by election campaigns, public officials, lobbyists and lobbyist employers.

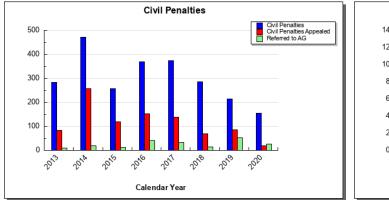
Measures by Core Service

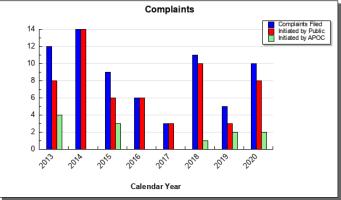
(Additional performance information is available on the web at https://omb.alaska.gov/results.)

1. Interpret the disclosure laws and assist persons in complying, conduct training seminars, provide reporting forms and manuals of instruction for candidates, groups, lobbyists, and public officials.



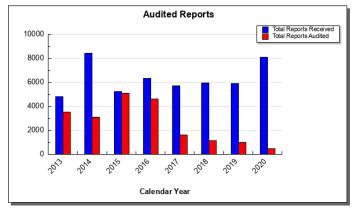
2. Enforce the disclosure laws by tracking required reports, assessing civil penalties, and complaint investigation.



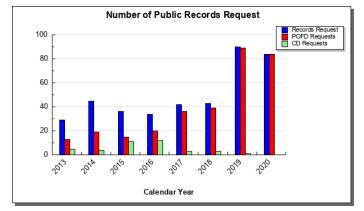


FY2022 Governor	Released December 15, 2020
Department of Administration	Page 2





4. Publish reports filed by election campaigns, public officials, lobbyists and lobbyist employers.



Major Component Accomplishments in 2020

- Commission staff provided nearly 2,000 hours of direct service to the public.
- Commission staff provided nearly 700 hours of training and filer education.
- The agency received over 8,000 electronic filings from 534 state and municipal candidates, 157 groups, 276 lobbyists, 387 employers of lobbyists, and 1,300 elected and appointed state and municipal officials.
- Began transition to use of WebEx for remote filer training sessions.
- Implemented remote Commission meetings.
- Transitioned to new vendor for online credit card processing.

Key Component Challenges

- Administering four areas of disclosure law with limited staff and resources.
- Mandated auditing of all reports is not possible at current staffing level hindering proactive efforts.
- Retaining quality staff given the constant heavy workload.
- Building and retaining institutional knowledge in an area of law that is consistently evolving.
- Reliance on third-party sources for timely and accurate information to provide timely notices of requirements.
- Gathering and providing information to smaller communities with limited mail and internet access.
- Providing training and educational opportunities to filers across the state, some with limited internet access.
- Building and maintaining a positive public perception.

Significant Changes in Results to be Delivered in FY2022

- Transition to online training for each area of law that agency administers.
- Use of remote Commission meetings to curtail travel costs.

FY2022 Governor	Released December 15, 2020
Department of Administration	Page 3

Component — Alaska Public Offices Commission

- Build institutional knowledge through hiring and retention of quality staff.
- Capture institutional knowledge by creating training and desk manuals for each area of law.
- Prepare for significant activity leading into the 2022 statewide election; it will be the first statewide election to occur after redistricting resulting from the 2020 census and it will be a gubernatorial election.

Statutory and Regulatory Authority

AS 15.13.010 – 15.13.400	Campaign Disclosure Law
2 AAC 50.250-405	Administrative Regulations for Campaign Disclosure
AS 24.45.010 – 24.45.181	Regulation of Lobbying Law
2 AAC 50.550 - 590	Administrative Regulations for Lobbying
AS 24.60.200-260 &990	Legislative Financial Disclosure Law
2 AAC 50.680-799	Administrative Regulations for Legislative Financial Disclosure Law
AS 39.50.010 - 39.50.200	Public Official Financial Disclosure Law
2 ACC 50.680-799	Administrative Regulations for Public Official Financial Disclosure Law
2 AAC 50.801 - 990	Administrative Regulations Implementing Procedures including Advisory
	Opinions and Complaints
Article II, Sec 12	Alaska State Constitution-Lobbying

Contact Information

Contact: Heather Hebdon, Executive Director, APOC Phone: (907) 334-1724 E-mail: heather.hebdon@alaska.gov

FY2022 Governor	Released December 15, 2020
Department of Administration	Page 4

Alaska Public Offices Commission Personal Services Information							
	Authorized Positions		Personal Services C	osts			
	<u>FY2021</u> <u>Management</u> Plan	<u>FY2022</u> Governor	Annual Salaries	467,306			
Full-time	<u>Fiali</u> 8	7	Premium Pay	0			
Part-time	0	0	Annual Benefits	291,558			
Nonpermanent	0	0	Less 0.07% Vacancy Factor	(553)			
			Lump Sum Premium Pay	Ó			
			Board Honoraria	2,690			
Totals	8	7	Total Personal Services	761,001			

Position Classification Summary											
Job Class Title Anchorage Fairbanks Juneau Others T											
Analyst/Programmer IV	1	0	0	0	1						
Associate Attorney II	1	0	0	0	1						
Exec Dir APOC	1	0	0	0	1						
Law Office Assistant II	1	0	0	0	1						
Paralegal I	2	0	0	0	2						
Paralegal II	0	0	1	0	1						
Totals	6	0	1	0	7						

Component Board Summary										
Member Pay Per Budgeted Additional Board Description Count Day Days Pay										
Alaska Public Offices Commission Board	5	50.00	10	0.00	2,689.50					
Total					2,689.50					

FY2022 Governor	Released December 15, 2020
Department of Administration	Page 5

Component Detail All Funds Department of Administration

Component:Alaska Public Offices Commission (70)RDU:Alaska Public Offices Commission (22)

	FY2020 Actuals	FY2021 Conference Committee	FY2021 Authorized	FY2021 Management Plan	FY2022 Governor	FY2021 Managem FY202	ent Plan vs 2 Governor
71000 Personal Services	704.8	790.0	790.0	790.0	761.0	-29.0	-3.7%
72000 Travel	1.0	2.8	2.8	2.8	2.8	0.0	0.0%
73000 Services	135.8	140.5	140.5	140.5	140.5	0.0	0.0%
74000 Commodities	5.5	16.0	16.0	16.0	16.0	0.0	0.0%
75000 Capital Outlay	0.0	0.0	0.0	0.0	0.0	0.0	0.0%
77000 Grants, Benefits	0.0	0.0	0.0	0.0	0.0	0.0	0.0%
78000 Miscellaneous	0.0	0.0	0.0	0.0	0.0	0.0	0.0%
Totals	847.1	949.3	949.3	949.3	920.3	-29.0	-3.1%
Fund Sources:							
1001 CBR Fund (UGF)	0.0	201.0	201.0	201.0	0.0	-201.0	-100.0%
1004 Gen Fund (UGF)	737.9	603.0	603.0	603.0	775.0	172.0	28.5%
1005 GF/Prgm (DGF)	109.2	145.3	145.3	145.3	145.3	0.0	0.0%
Unrestricted General (UGF)	737.9	804.0	804.0	804.0	775.0	-29.0	-3.6%
Designated General (DGF)	109.2	145.3	145.3	145.3	145.3	0.0	0.0%
Other Funds	0.0	0.0	0.0	0.0	0.0	0.0	0.0%
Federal Funds	0.0	0.0	0.0	0.0	0.0	0.0	0.0%
Positions:							
Permanent Full Time	8	8	8	8	7	-1	-12.5%
Permanent Part Time	0	0	0	0	0	0	0.0%
Non Permanent	0	0	0	0	0	0	0.0%

FY2022 Governor	Released December 15, 2020
Department of Administration	Page 6

Non-Formula Component

Change Record Detail - Multiple Scenarios with Descriptions Department of Administration

Component:Alaska Public Offices Commission (70)RDU:Alaska Public Offices Commission (22)

Scenario/Change Record Title	Trans Type	Totals	Personal Services	Travel	Services	Commodities	Capital Outlay	Grants, Benefits	Miscellaneous	Po PFT	sitions PPT	NP
	*****	*****		rom FY2021 Co	onference Cor	nmittee To FY2	021 Authorized	*****	*****	****		
Conference Commit	ttee		Julia									
	ConfCom	949.3	790.0	2.8	140.5	16.0	0.0	0.0	0.0	8	0	0
1001 CBR Fund	201.0)										
1004 Gen Fund	603.0)										
1005 GF/Prgm	145.3	3										
	Subtotal	949.3	790.0	2.8	140.5	16.0	0.0	0.0	0.0	8	0	0
	************	******	******* Change	s From FY2021	Managemen	t Plan To FY202	2 Governor **	*****	*****			
Delete Vacant Law	Office Assistant I (0)	2-1319)	Ŭ		U							
	Dec	-29.0	-29.0	0.0	0.0	0.0	0.0	0.0	0.0	-1	0	0
1004 Gen Fund	-29.0)										
Delete vacant full-	time Law Office Assis	stant I (PCN 02-1	319), range 11, lo	cated in Anchorag	je.							
Fund Source Adjust	tment of CBRF to U	GF										
	FndChg	0.0	0.0	0.0	0.0	0.0	0.0	0.0	0.0	0	0	0
1001 CBR Fund	-201.0)										
1004 Gen Fund	201.0)										
Replace Constituti	ional Budget Reserve	e Fund (CBRF) us	sed as a one-time	funding mechanis	m in FY2021.							
										_		
	Totals	920.3	761.0	2.8	140.5	16.0	0.0	0.0	0.0	7	0	0

FY2022 Governor	Released December 15, 2020
Department of Administration	Page 7

Line Item Detail (1676) Department of Administration Travel

Line Numbe	r Line Name			FY2020 Actuals	FY2021 Management Plan	FY2022 Governor
2000	Travel			1.0	2.8	2.8
Object	Class	Servicing Agency	Explanation	FY2020 Actuals	FY2021 Management Plan	FY2022 Governor
			2000 Travel Detail Totals	1.0	2.8	2.8
2000	In-State Employee Travel		Transportation costs for travel relating to administration, training, conventions and meetings, boards and commissions	1.0	1.8	1.8
2001	In-State Non-Employee Travel		Transportation costs for travel relating to meetings and boards for non-employees	0.0	1.0	1.0

		_
	Governor Released December 15, 2020	
Department of	Administration Page 8	

Line Item Detail (1676) Department of Administration Services

Line Numb	er Line Name			FY2020 Actuals	FY2021 Management Plan	FY2022 Governor
3000	Services			135.8	140.5	140.5
Objec	t Class	Servicing Agency	Explanation	FY2020 Actuals	FY2021 Management Plan	FY2022 Governor
			3000 Services Detail Totals	135.8	140.5	140.5
3000	Education Services		Training, educational conferences, agency memberships, and employee tuition	0.4	0.5	0.6
3001	Financial Services		Management and consulting services	2.6	2.6	2.6
3002	Legal and Judicial Services		Legal and judicial services, including costs to conduct hearings and mediation	0.0	0.2	0.2
3003	Information Technology		Software licensing and maintenance, training, and consulting	1.5	1.5	1.5
3004	Telecommunications		Local, long distance, and cellular telephone charges, television, data/network, telecommunication equipment, and other wireless charges from outside vendors	8.8	8.8	8.8
3006	Delivery Services		Freight, courier services, and postage	8.2	8.2	8.8
3008	Utilities		Electricity, heating fuel, water, sewage and disposal services	0.1	0.2	0.3
3009	Structure/Infrastructure/Land		Structure, infrastructure and land repairs, maintenance, rental, and leases	0.2	0.5	0.7
3010	Equipment/Machinery		Machinery, furniture and office equipment purchase, repairs, maintenance, rentals, and leases	5.1	5.1	5.2
3011	Other Services		CTM and building security and maintenance costs	0.6	0.7	0.8
		De	FY2022 Governor epartment of Administration	F	Released Decembe	er 15, 2020 Page 9

Line Item Detail (1676) Department of Administration Services

Object	Class	Servicing Agency	Explanation	FY2020 Actuals	FY2021 Management Plan	FY2022 Governor
			3000 Services Detail Totals	135.8	140.5	140.5
3017	Inter-Agency Information Technology Non-Telecommunications	Admin - Alaska Division of IT (3141)	OIT Core Services	23.7	24.0	21.3
3017	Inter-Agency Information Technology Non-Telecommunications	Admin - Alaska Division of IT (3141)	OIT Server Hosting and Storage	3.3	3.5	3.8
3018	Inter-Agency Information Technology Telecommunications	Admin - Alaska Division of IT (3141)	OIT Telecommunications (CISCO device config, deployment, maintenance, replacements, and other telephone line services)	0.7	0.9	1.0
3021	Inter-Agency Mail	Admin - Print Services (2333)	Centralized mail services chargeback	2.6	2.7	2.8
3022	Inter-Agency Human Resources	Admin - Personnel (56)	Centralized Human Resource chargeback	5.0	5.3	5.0
3023	Inter-Agency Building Leases	Admin - Facilities (2429)	Rent for state-owned facilities and lease payments	6.9	7.3	7.0
3023	Inter-Agency Building Leases	Admin - Leases (81)	Rent for state-owned facilities and lease payments	50.2	51.7	52.5
3026	Inter-Agency Insurance	Admin - Risk Management (71)	Division of Risk Management - Risk management insurance charges	0.5	0.6	0.6
3027	Inter-Agency Financial	Admin - Finance (59)	Division of Finance Chargeback for IRIS FIN, HRM, and ALDER	0.4	0.5	0.5
3028	Inter-Agency Americans with Disabilities Act Compliance	Admin - Personnel (56)	Americans with Disabilities Act (ADA) Chargeback	0.1	0.1	0.1
3038	Inter-Agency Management/Consulting	Admin - Accounting (3134)	SSoA Travel chargeback	3.9	4.0	4.1
3038	Inter-Agency Management/Consulting	Admin - Administrative Services (46)	Administrative chargeback	5.8	6.1	6.5
3038	Inter-Agency Management/Consulting	Admin - Office of the Commissioner (45)	Commissioner Office chargeback	4.6	4.8	5.0
3038	Inter-Agency Management/Consulting	Admin - Stwd Contracting and Property (3262)	SSoA Procurement chargeback	0.6	0.7	0.8

FY2022 Governor	Released December 15, 2020
Department of Administration	Page 10

Line Item Detail (1676) Department of Administration Commodities

Line Numb	er Line Name			FY2020 Actuals	FY2021 Management Plan	FY2022 Governor
4000	Commodities			5.5	16.0	16.0
Object	t Class	Servicing Agency	Explanation	FY2020 Actuals	FY2021 Management Plan	FY2022 Governor
			4000 Commodities Detail Totals	5.5	16.0	16.0
4000	Business		General business supplies such as office consumables, furniture, and computer equipment	5.4	16.0	16.0
4002	Household/Institutional		Cleaning, food and other household supplies	0.1	0.0	0.0

FY2022 Governor Released Decemb	er 15, 2020
Department of Administration	Page 11

<u>Revenue Detail (1681)</u> Department of Administration

Revenue Type (OMB Fund Code) Revenue Source	Component	Comment	FY2020 Actuals	FY2021 Management Plan	FY2022 Governor
5005 GF/Prgm (1005 GF/Prgm)			109.2	145.3	145.3
5101 Program Receipts Public Protect Licenses and Permits	lion -	License and permit fee collection	109.2	145.3	145.3
6004 Gen Fund (1004 Gen Fund)			53.9	0.0	0.0
6003 General Fund Pblc Prtctn - Miscellaneous Fines/Forfeitures			53.7	0.0	0.0
6027 General Fund Grants/Contracts - Contributions	-	Other income	0.2	0.0	0.0

FY2022 Governor	Released December 15, 2020
Department of Administration	Page 12

Inter-Agency Services (1682) Department of Administration

Component: Alaska Public Offices Commission (70)

				FY2020 Actuals	FY2021 Management Plan	FY2022 Governor
			Component Totals	108.3	112.2	111.0
			With Department of Administration	108.3	112.2	111.0
Object	Class	Servicing Agency	Explanation	FY2020 Actuals	FY2021 Management Plan	FY2022 Governor
3017	Inter-Agency Information Technology Non-Telecommunications	Admin - Alaska Division of IT (3141)	OIT Core Services	23.7	24.0	21.3
3017	Inter-Agency Information Technology Non-Telecommunications	Admin - Alaska Division of IT (3141)	OIT Server Hosting and Storage	3.3	3.5	3.8
3018	Inter-Agency Information Technology Telecommunications	Admin - Alaska Division of IT (3141)	OIT Telecommunications (CISCO device config, deployment, maintenance, replacements, and other telephone line services)	0.7	0.9	1.0
3021	Inter-Agency Mail	Admin - Print Services (2333)	Centralized mail services chargeback	2.6	2.7	2.8
3022	Inter-Agency Human Resources	Admin - Personnel (56)	Centralized Human Resource chargeback	5.0	5.3	5.0
3023	Inter-Agency Building Leases	Admin - Facilities (2429)	Rent for state-owned facilities and lease payments	6.9	7.3	7.0
3023	Inter-Agency Building Leases	Admin - Leases (81)	Rent for state-owned facilities and lease payments	50.2	51.7	52.5
3026	Inter-Agency Insurance	Admin - Risk Management (71)	Division of Risk Management - Risk management insurance charges	0.5	0.6	0.6
3027	Inter-Agency Financial	Admin - Finance (59)	Division of Finance Chargeback for IRIS FIN, HRM, and ALDER	0.4	0.5	0.5
3028	Inter-Agency Americans with Disabilities Act Compliance	Admin - Personnel (56)	Americans with Disabilities Act (ADA) Chargeback	0.1	0.1	0.1
3038	Inter-Agency Management/Consulting	Admin - Accounting (3134)	SSoA Travel chargeback	3.9	4.0	4.1
3038	Inter-Agency Management/Consulting	Admin - Administrative Services (46)	Administrative chargeback	5.8	6.1	6.5
3038	Inter-Agency Management/Consulting	Admin - Office of the Commissioner (45)	Commissioner Office chargeback	4.6	4.8	5.0
			22 Governor	F	Released Decembe	
		Departmen	t of Administration			Page 13

Inter-Agency Services (1682) Department of Administration

Object	t Class	Servicing Agency	Explanation	FY2020 Actuals	FY2021 Management Plan	FY2022 Governor
3038	Inter-Agency Management/Consulting	Admin - Stwd Contracting and Property (3262)	SSoA Procurement chargeback	0.6	0.7	0.8

FY2022 Governor	Released December 15, 2020
Department of Administration	Page 14

Personal Services Expenditure Detail

Department of Administration

Scenario: FY2022 Governor (17280) Component: Alaska Public Offices Commission (70)

RDU: Alaska Public Offices Commission (22)

PCN	Job Class Title		Time Status	Retire Code	Barg Unit	Location	Salary Sched	Range / Step	Comp Months	Split / Count	Annual Salaries	COLA	Premium Pay	Annual Benefits	Total Costs	UGF Amount
02-0026	Associate Attorney	[,] II	FT	А	XE	Anchorage	N00	19D / E	12.0		73,496	0	0	43,969	117,465	113,941
02-0030	Paralegal I		FT	Α	XE	Anchorage	N00	14D / E	12.0		51,417	0	0	36,374	87,791	83,402
02-1301	Exec Dir APOC		FT	А	XE	Anchorage	N00	24E / F	12.0		105,149	0	0	54,858	160,007	152,007
02-1303	Law Office Assista	nt II	FT	Α	XE	Anchorage	N00	13B / C	12.0		44,532	0	0	34,005	78,537	74,610
02-1310	Paralegal I		FT	А	XE	Anchorage	N00	14F / J	12.0		55,234	0	0	37,687	92,921	90,133
02-1311	Analyst/Programm	er IV	FT	А	XE	Anchorage	N00	20C / D	12.0		75,065	0	0	44,509	119,574	3,587
02-1319	Law Office Assista	nt I	FT	А	XE	Anchorage	N00	11B / C	12.0		0	0	0	0	0	0
02-1369	Paralegal II		FT	А	XE	Juneau	N05	16D / E	12.0		62,413	0	0	40,156	102,569	102,569
		Total											Total Sa	alary Costs:	467,306	
		Positions	N	ew	Dele	ted							1	otal COLA:	0	
Full Time Positions:		7		0	1							Total Premium Pay:		0		
Pa	rt Time Positions:	0		0	0	1							Tot	al Benefits:	291,558	
Non Perr	manent Positions:	0		0	0	1										
Positions in Component: 7			0	1						-	Total Pre-Vacancy:		758,864			
	•											Minus Vaca	ncy Adjustme	nt of 0.07%:	(553)	
											-		Total Po	st-Vacancy:	758,311	
Total Component Months: 84.0							Plus I	Lump Sum Pr	0							
	•						Plus Board Honoraria Pay		2,690							
											-		rsonal Service		761,001	

PCN Funding Sources:	Pre-Vacancy	Post-Vacancy	Percent
1004 General Fund Receipts	620,249	619,797	81.73%
1005 General Fund/Program Receipts	138,615	138,514	18.27%
Total PCN Funding:	758,864	758,311	100.00%

Note: If a position is split, an asterisk (*) will appear in the Split/Count column. If the split position is also counted in the component, two asterisks (**) will appear in this column. [No valid job title] appearing in the Job Class Title indicates that the PCN has an invalid class code or invalid range for the class code effective date of this scenario.

FY2022 Governor	Released December 15, 2020			
Department of Administration	Page 15			

